

# AN EMERGING GROWTH STORY IN A HISTORIC GOLD DISTRICT Sandstone Gold Project

Western Australia

Company Presentation 121 Mining Investment EMEA Virtual Conference, 25-27 May 2021

www.altometals.com.au ASX | AME

### **Important Notice**



#### **Summary Information**

This presentation has been prepared by Alto Metals Limited (the "Company"). This Presentation contains summary information about the Company and its activities which is current at the date of this Presentation. The information in this Presentation is of a general nature and does not purport to be complete nor does it contain all the information which a prospective investor may require in evaluating a possible investment in the Company or that would be required in a prospectus or product disclosure statement prepared in accordance with the requirements of the Corporations Act.

The historical information in this Presentation is, or is based upon, information that has been released to the Australian Securities Exchange (ASX). This Presentation should be read in conjunction with the Company's other periodic and continuous disclosure announcements lodged with the ASX, which are available at www.asx.com.au

#### Not an offer

This Presentation is not an offer or an invitation to acquire Shares or any other financial products and is not a prospectus, product disclosure statement or other offering document under Australian law (and will not be lodged with ASIC) or any other law. This Presentation is for information purposes only and is not an invitation or offer of securities for subscription, purchase or sale in any jurisdiction. It should not be considered as an inducement to make an invitation or offer with respect to the New Shares. No agreement to subscribe for securities in the Company will be entered into on the basis of this Presentation. This Presentation is provided on the basis that to the maximum extent permitted by law, neither the Company nor its officers, shareholders, related bodies corporate, partners, affiliates, employees, representatives and advisers make any representation or warranty (express or implied) as to the accuracy, reliability, relevance or completeness of the material contained in the document and nothing contained in the document is, or may be relied upon as a promise, representation or warranty, whether as to the past or the future. The Company hereby excludes all warranties that can be excluded by law. The information in this document does not take into account the objectives, financial situation or particular needs of any person. Nothing contained in this document constitutes investment, legal, tax or other advice.

#### **Forward-looking statements**

This document may contain certain forward-looking statements. Such statements are only predictions, based on certain assumptions and involve known and unknown risks, uncertainties and other factors, many of which are beyond the Company's control. Actual events or results may differ materially from the events or results expected or implied in any forward-looking statement. The inclusion of such statements should not be regarded as a representation, warranty or prediction with respect to the accuracy of the underlying assumptions or that any forward looking statements will be or are likely to be fulfilled. The Company undertakes no obligation to update any forward-looking statement to reflect events or circumstances after the date of this document (subject to legal disclosure requirements).

#### **Mineral Resources**

The references in this Presentation to Mineral Resource estimates for the Sandstone Gold Project were reported in accordance with Listing Rule 5.8 in the following announcements:

(a) Lord Nelson: announcement titled "Alto increases Lord Nelson Resource by 60% to 109,000 ounces at 1.9 g/t Gold" dated 27 May 2020;

(b) Lord Henry: announcement titled: "Maiden Lord Henry JORC 2012 Mineral Resource of 69,000oz." dated 16 May 2017;

(c) Indomitable & Vanguard Camp: announcement titled: "Maiden Gold Resource at Indomitable & Vanguard Camps, Sandstone WA" dated 25 September 2018; and

(d) Havilah & Ladybird: announcement titled: "Alto increases Total Mineral Resource Estimate to 290,000oz, Sandstone Gold Project" dated 11 June 2019.

The Company confirms that it is not aware of any new information or data that materially affects the information included in the previous market announcement noted above and that all material assumptions and technical parameters underpinning the Mineral Resource estimates in the previous market announcement continue to apply and have not materially changed.

#### **Exploration Results**

The references in this Presentation to Exploration Results for the Sandstone Gold Project were reported in accordance with Listing Rule 5.7 in the following announcements: 22 Jul-19, 16 Mar-20, 2 Apr-20, 22 Apr-20, 27 May-20, 29 Sep-20, 2 Oct-20, 2 Feb-21, 5 Feb-21, 8 Mar-21, 13 Apr-21 and 13 May-21.

The Company confirms that it is not aware of any new information or data that materially affects the information included in the previous market announcement noted above.

### **Recent Highlights**

2

3



### Ongoing exploration is continuing to deliver excellent results

#### High-grade gold from infill and step-out drilling at Lords Corridor

- o 134m @ 1.9 g/t gold from 24m, incl. 20m @ 5.9 g/t gold from 80m (SRC257)
- o 60m @ 1.9 g/t gold from 44m, incl. 12m @ 6.3 g/t gold from 92m (SRC254)
- o **12m @ 6.1 g/t gold** from 40m, incl. **4m @ 16.8 g/t gold** from 40m (SRC252)

#### Discovery of a New Central Zone at the Lords Corridor

- o 16m @ 1.6g/t gold from 116m incl. 4m @ 5.3g/t gold from 124m 400m south of Orion
- o 8m @ 1.6 g/t gold from 65m incl. 3m @ 3.8 g/t gold from 68m 800m south of Orion

#### Exceptional, Shallow High-Grade Visible Gold from Vanguard

12m @ 22.5 g/t gold from 40m, incl. 4m @ 60.6 g/t gold from 40m (SRC286)

*"* Alto has already drilled more metres in 2021, than it has in any of the last five years... and the rigs are still turning



### Sandstone Gold Project



### **Investment Highlights**

- Strategic land position of +900km<sup>2</sup>, covering the majority of the Sandstone Greenstone Belt in the East Murchison of Western Australia
- Surrounded by multi-million ounce gold deposits and producing mines
- Mineral Resource Estimate <u>6.2Mt @ 1.7 g/t gold for 331,000 ounces</u>
- Resources are <u>OPEN</u> with numerous high-grade intersections outside the resource
- Excellent gold recoveries, avg. up to 96%
- Significant exploration upside with limited drilling below 100m
- Multiple lode system and numerous priority regional targets
- Well funded to drive exploration with ~\$7.6m in cash<sup>1</sup>
- Major RC drilling program ongoing increased by 10,000m to 40,000m
- Maiden 3,000m diamond drilling program underway
- Assay results for more than 12,000m of drilling pending

Sandstone Gold Project has produced over 1.3 Moz gold since the 1890's

Historical focus was on near surface oxide material

Very little drilling below 100m depth

Indicated & Inferred Mineral Resource Estimate of 331,000 oz @ 1.7 g/t gold

> Ongoing major RC drill program increased to 40,000m

Maiden 3,000m Diamond Drilling program underway

<sup>1.</sup> Closing cash as at 31 Mar-21.

### **Corporate Overview**

### Well funded with a tightly held register

CAPITAL STRUCTURE	Current
SHARE PRICE <sup>1</sup>	\$0.089
TOTAL SHARES ON ISSUE	450 M
MARKET CAP (undiluted)	\$40 M
CASH <sup>2</sup>	\$7.6M
DEBT	NIL
ENTERPRISE VALUE	\$32 M
VENDOR & MGT PERFORMANCE RIGHTS <sup>3</sup>	37 M
OPTIONS ON ISSUE <sup>4</sup>	7.5 M



#### **BOARD & KEY MANAGEMENT**

**Richard Monti, Non-executive Chairman** Geologist, Corporate 30+ years exp.

Matthew Bowles, Managing Director Corporate finance / resource exec. 25+ years exp.

**Terry Wheeler, Non-executive Director** Minerals Chemist, Businessman 50+ years exp.

**Dr Jingbin Wang, Non-executive Director** Geologist 25+ years exp.

#### SHARE PRICE PERFORMANCE





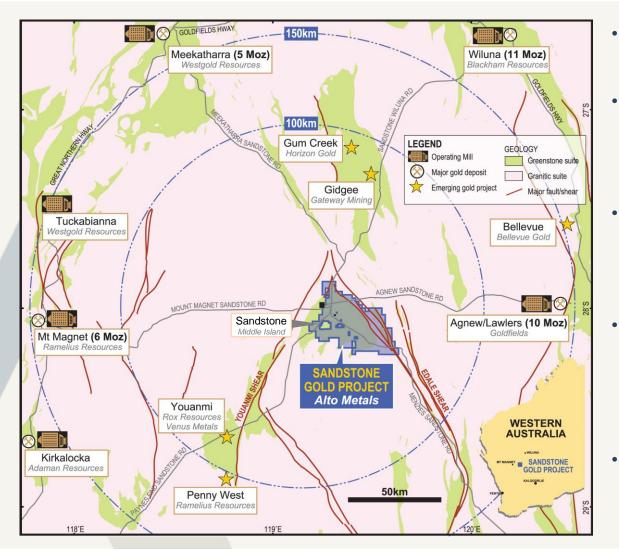
- 1. Share price based on closing price on 24 May 2021
- 2. Closing cash as at 31 Mar-21.

- 3. 25m Vendor Performance Shares and 12m Management Performance Rights
- 4. Unlisted management options, exercisable at \$0.07 each exp Nov-23 (7.5m).

### World class address



### Surrounded by multi-million ounce gold deposits and operating mines



- Western Australia globally one of the best mining jurisdictions
- World class gold field
  - Orogenic gold
  - +900 km<sup>2</sup> Greenstone Belt
  - 100% tenement ownership

### Major Producing Mines

- Agnew (Goldfields)
- Mt Magnet (Ramelius)
- Big Bell (Westgold)

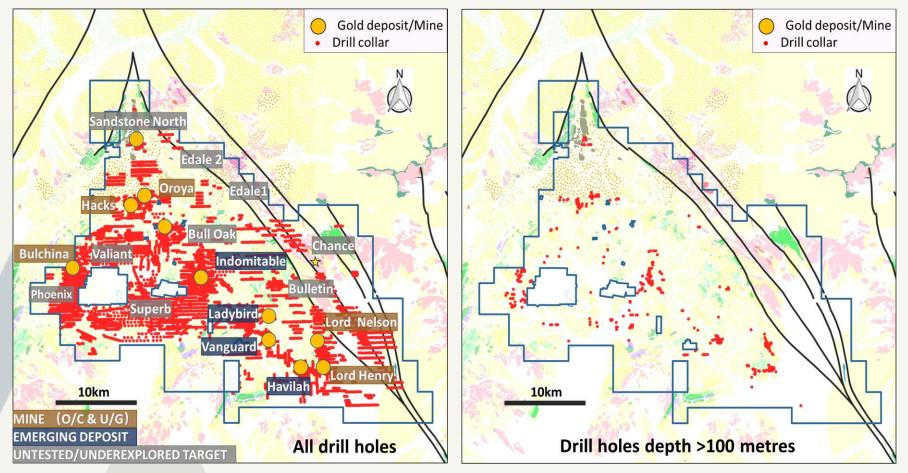
#### Excellent infrastructure

- Sealed highway to project
- Grid power, water
- Mobile coverage
- Flights to Mt Magnet
- Located between the Youanmi and Edale Shear Zones

# Historical drilling just scratched the surface...



Majority of historical drilling was less than 100m depth



- Historical Drilling (to 2010) average drill depth •
- RAB/AC = 36 metres ۲
- RC = 41 metres ٠

The average RC drill depth of Alto's current program is 187 metres

### An Underexplored Greenstone Belt



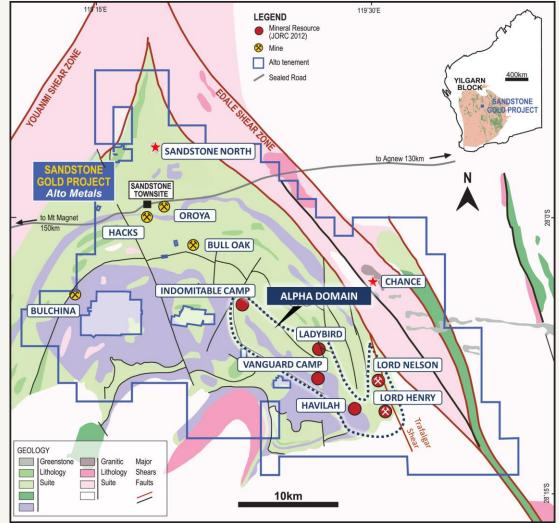
Dominant +900km<sup>2</sup> position over the majority of the Sandstone Greenstone Belt

#### Sandstone Greenstone Belt

- Located between the major Edale and Youanmi Shear Zones
- Greenstones and major structural systems are highly prospective
- Previous exploration focused on oxide material
- Multiple historic pits and drill targets
- 331,000oz gold in existing resources

### **Alto's Focused Exploration Strategy**

- Focus on strike and depth extensions of known mineralisation proximal to major shear zones
- Immediate focus on the +3km Lords
  Corridor within the 'Alpha Domain'
- All known deposits remain open along strike and at depth



### Lords Corridor



### A 3km long corridor hosting two historic, shallow, high-grade oxide mines

#### Major drilling program, targeting:

- potential repeat lodes along the Lords Corridor
- strike and down plunge extensions of high-grade gold, beneath Lord Henry and Lord Nelson open-pits

#### **Primary Mineralisation beneath Lord Nelson**

- 16m @ 5.2 g/t gold from 240m incl 3m @ 13.5 g/t gold from 240m
- 17m @ 3.5g/t gold from 200m incl 4m @ 11.6 g/t gold from 211m

### Orion Lode 200m south of Lord Nelson

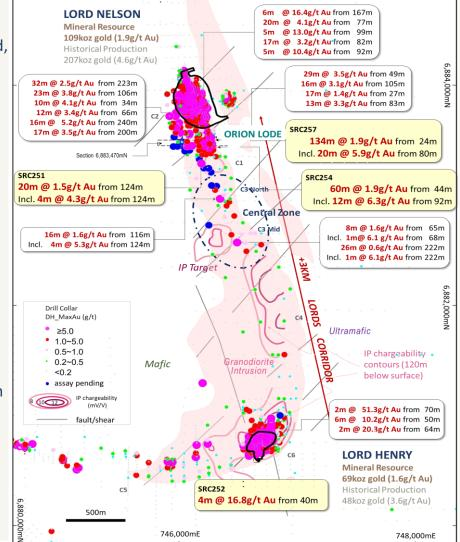
- 134m @ 1.9g/t gold from 24m
- 60m @ 1.9g/t gold from 44m
- 29m @ 3.5g/t gold from 49m
- 23m @ 3.8g/t gold from 106m

#### Discovery of a New Central Zone ~800m south of Orion

• 16m @ 1.6g/t gold from 116m incl. 4m @ 5.3g/t gold from 124m

#### Lord Henry

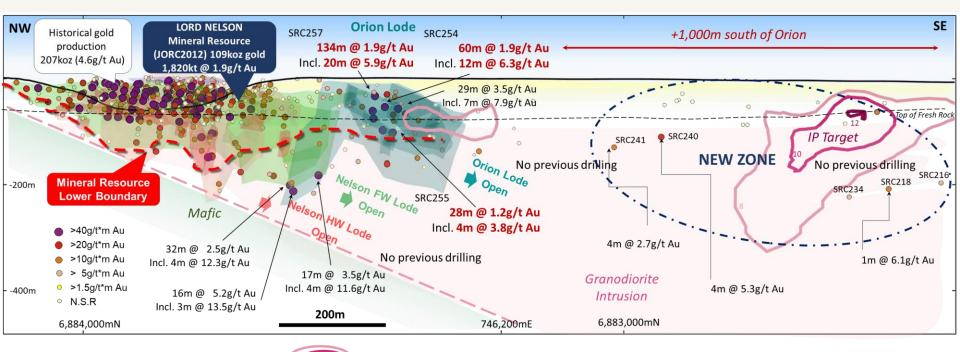
- 4m @ 16.8g/t gold from 40m
- 2m @ 51.3g/t gold from 70m



### Lord Nelson continues to grow



Mineralisation remains open along strike, down dip and down plunge



10\_12) IP chargeability (mV/V)

Orion the first new lode discovered Drilling beneath Lord Nelson confirmed depth extensions Step out drilling has intersected a new Central Zone of mineralisation in previously untested areas Drilling is targeting extensions of known mineralisation and new conceptual targets

Long section of north part of the Lords Corridor, showing the Lord Nelson Deposit, mined pit model, unmined resource block and location of 2019, 2020 and 2021 RC drilling along the Lords Corridor.

## Orion Lode – an exciting recent discovery



### Wide, shallow high-grade gold

Located 200m south of Lord Nelson

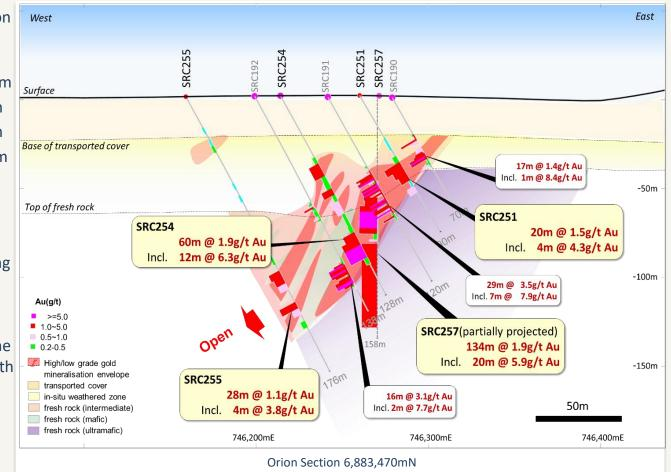
Drill intersections include:

- 134m @ 1.9 g/t gold from 24m
- 60m @ 1.9 g/t gold from 44m
- **29m @ 3.5 g/t gold** from 49m
- 16m @ 3.1g/t gold from 105m

### Excellent continuity

Mineralisation remains open along strike and down plunge

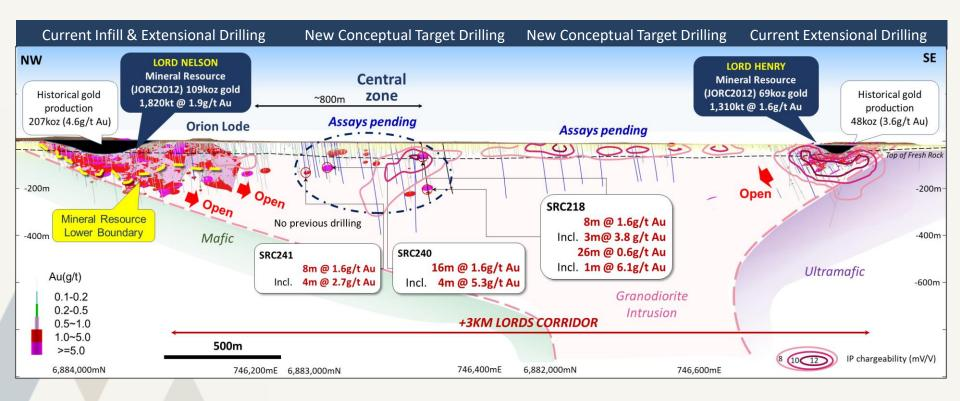
Same style of mineralisation as the Lord Nelson FW and HW Lodes with significant gold mineralisation hosted in granodiorites



## Potential for a multiple lode system



Extensions at depth and further new discoveries are inevitable

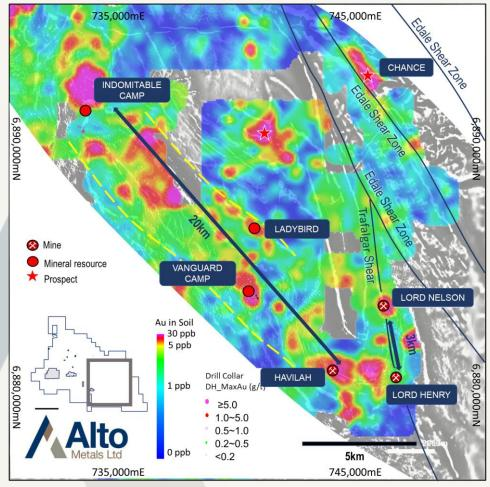


Given that many similar orogenic gold deposits in the Yilgarn are known to extend to great depth, provides an exciting opportunity for Alto

### Near term regional targets – Alpha Domain



Numerous deposits and advanced prospects in close proximity to the Lords



Regional prospect map (Alpha domain) showing gold-in-soil anomalies over VD1 Magnetics., highlighting regional deposits

# Unlocking the potential of nearby regional scale structures

Over 20 kilometre, NW corridor hosting multiple regional gold deposits.

#### All deposits are open

Vanguard Camp. Drill intersections include:

- 4m @ 60.6 g/t gold from 40m
- 25m @ 3.8 g/t gold from 85m
- 22m @ 3.3g/t gold from 103m
- 18m @ 4.3 g/t gold from 122m

#### Indomitable Camp. Drill intersections include:

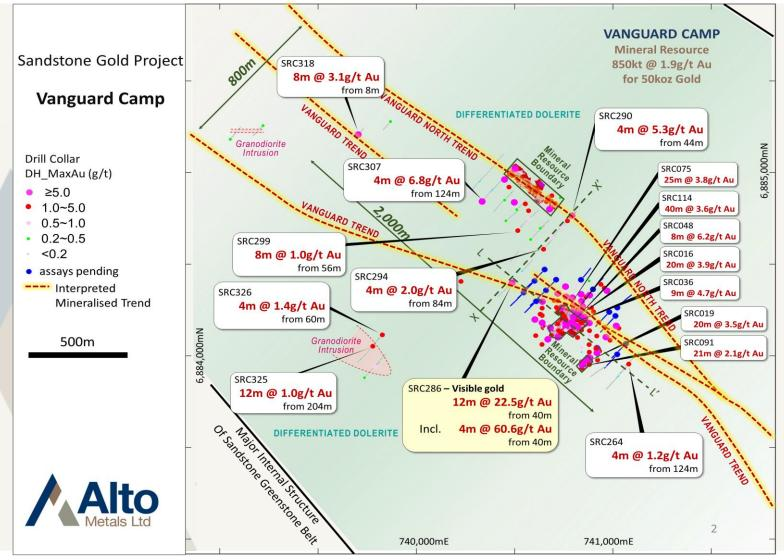
- 43m @ 2.2 g/t gold from 60m
- 17m @ 4.2 g/t gold from 64m
- 6m @ 18.2 g/t gold from 77m
- 15m @ 5.2 g/t gold from 125m

Global Indicated & Inferred Mineral Resource Estimate 331,000 oz @ 1.7 g/t gold is all hosted within the Alpha Domain

# Shallow, high-grade visible gold from Vanguard Alto

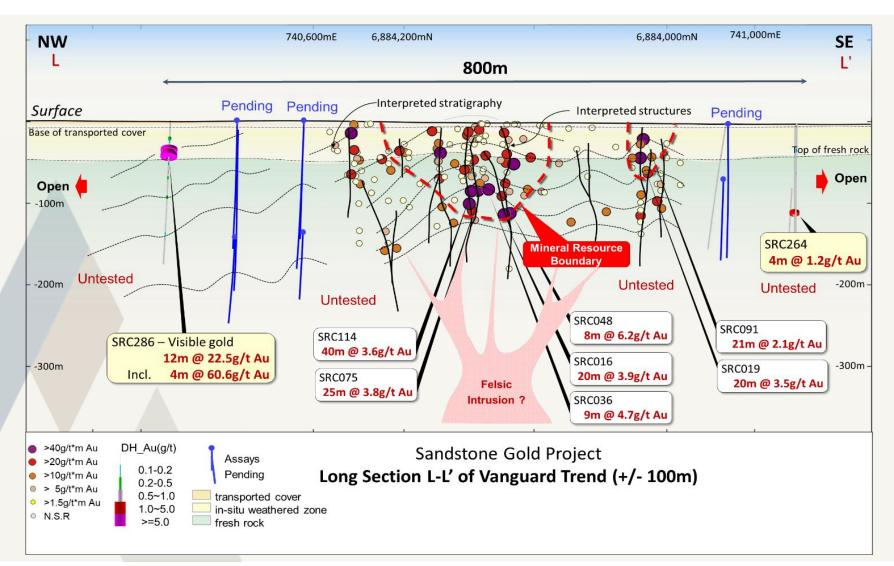


A priority regional target, with mineralisation defined over 2kms



### Vanguard Long Section





### Multiple regional targets



### Numerous early stage to drill ready targets to be tested

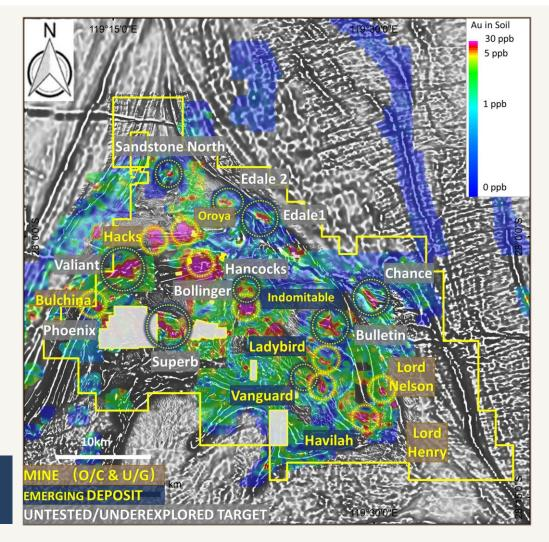
#### Gold in soil anomalies define known deposits

- Lord Nelson
- Ladybird & Havilah
- Vanguard & Indomitable Camps
- Bull Oak
- Oroya
- Hacks
- Bulchina

### Unknown gold in soil anomalies

- Bulletin
- Bollinger
- Chance & Edales
- Superb
- Valiant
- Sandstone North

Significant pipeline of brownfield and greenfield targets to be systematically tested



## Major drilling program underway

2021 Focus on drilling to unlock the potential at Sandstone





### Our People





### Why invest in Alto?



### Strong cash balance

**\$7.6**<sup>m</sup>

Well funded to advance exploration program and a tight share register

### **Growing gold resource**

331<sub>koz</sub>

#### Multiple +10g/t gold outside resource Excellent gold recoveries up to 96%

Significant resource growth potential, excellent gold recoveries from primary, transitional and oxide

### **Drilling ongoing & Assays pending**

~10,000m RC drilling ongoing3,000m Diamond drilling underwayAssays pending over 12km drilling

Aggressive exploration program underway to grow resources and make new discoveries

### Limited drilling at depth

100 m

Underexplored - Depth potential has been untested with the majority of previous drilling focused on near surface oxide material Avg depth of historical drilling ~36m AC/RAB, ~41m RC Dominant landholding in Western Australia

 $\mathbf{3900}$  km<sup>2</sup>

Covering the majority of the historic Sandstone greenstone belt, which has already produced >1Moz gold

### **Multiple regional targets**



Brownfield and Greenfield

Multiple brownfield and greenfield targets, including historic open cut and underground mines and a plethora of underexplored/untested targets

Alto offers exposure to the significant exploration and growth potential of a historic and underexplored archean greenstone belt



# A WEST AUSTRALIAN ADVANCED GOLD EXPLORER IN A HISTORIC GOLD BELT

# Thank you. Questions

Level 2, 12-14 Thelma Street, West Perth WA | T: +61 8 9381 2808 E: admin@altometals.com.au | W: altometals.com.au



Follow us @altometalsltd

ASX: AME

### Resource Estimate Sandstone Gold Project



Independent JORC 2012 Resource Estimate

Deposit	Category	Reporting cut-off (g/t Au)	Tonnage (kt)	Grade (g/t Au)	Contained Gold (oz)
Lord Henry	Indicated	0.8	1,200	1.6	65,000
TOTAL INDICATED			1,200	1.6	65,000
Lord Henry	Inferred	0.8	110	1.3	4,000
Lord Nelson	Inferred	0.8	1,820	1.9	109,000
Indomitable Camp Vanguard Camp	Inferred	0.3 - 0.5	2,580	1.5	124,000
Havilah & Ladybird	Inferred	0.5	510	1.8	29,000
TOTAL INFERRED			5,020	1.7	266,000
TOTAL INDICATED & INFERRED			6,220	1.7	331,000

For reporting purposes at a high level, totals have been rounded. Rounding may result in some slight discrepancies in totals reported.

There is a low level of geological confidence associated with Inferred Mineral Resources and there is no certainty that further exploration work will result in the conversion of all Inferred Mineral Resources to Indicated Mineral Resources.

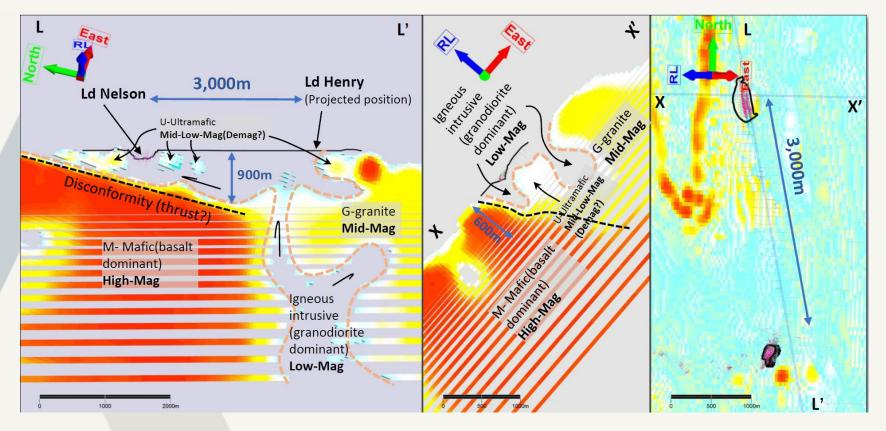
All material assumptions and technical parameters underpinning the 2017, 2018, 2019 and 2020 JORC (2012) Mineral Resource estimates continue to apply and have not materially changed since last reported.

### Lords corridor - exploration model



### Sandstone – an underexplored greenstone belt

The Lord Nelson and Lord Henry deposits are hosted predominantly within a granodiorite intrusion with sheared remnant ultramafic layers (deposition of high grade gold plates on the contact zone (granite / ultramafic). The Granodiorite intruded preexisting disconformity (contract/thrust which represents the contact zone between the high-mag basaltic package and the Archean granite (Diemals Dome) in the southern part of the Sandstone Gold Project. High-grade, shallowly plunging shoots are interpreted to be controlled by the pre-existing disconformity (thrust).



### Lord Nelson Open Pit



