

## QUARTERLY REPORT

## Highlights

#### **Revised Business Strategy**

- A revised business strategy is being implemented by the Board with a focus on cash generating opportunities in gold, base and specialty metals and to continue the move away from iron ore and bulk commodities.
- GWR is actively seeking new project and investment opportunities to create value throughout the commodity cycle.
  KPMG Corporate Finance has been appointed corporate advisor to accelerate and support this activity.

#### Wiluna Gold Project – Ore Processing Discussions

 GWR and Blackham Resources (ASX:BLK) are in discussions concerning the potential for the processing of ore from the Wiluna West Gold Project through the Wiluna Gold mill – to be refurbished and operational by Q3 2016.

#### Hatches Creek Tungsten Project

• Limited activity undertaken during the quarter due to commercial discussions with joint venture partner.

#### Investment in Tungsten Mining NL (ASX: TGN)

- TGN progresses data consolidation and review work following the acquisition of the Mt Mulgine and Big Hill tungsten projects in December 2015.
- TGN completed a private placement to sophisticated and institutional investors to raise \$1.92m and receipt of \$0.472m R&D Tax incentive to fund development plan.
- Strategic Development Plan for the Mt Mulgine Project directed towards the production of tungsten concentrate within 2 years. Drilling campaign to commence in June quarter.

#### Wiluna West Iron Ore Project

 In March, GWR announced that it had received Mining Proposal and Clearing Permit approvals for large scale mining at the Wiluna West Iron Ore Project.

#### **Project Generation & Acquisitions RWG Minerals**

- As previously announced, GWR established a 100% owned subsidiary, RWG Minerals Pty Ltd, with a mandate to create value through tenement acquisition.
- During the quarter, no new applications were made and RWG now has a total of four projects.

#### Corporate

• GWR remains well funded with cash reserves of \$11.6 million and no debt.

#### About GWR

GWR Group Limited ("GWR") is an independent, Australian resource house, focused on creating shareholder wealth through the development of high quality mineral exploration and development projects.

The Company has a portfolio of mineral commodity projects that includes projects held in its own right, in joint venture and indirectly through investment in other listed entities. We aim to create value through operational excellence and innovation in exploration and project development. We will collaborate with our stakeholders to build a sustainable mining business and the respect of our peers.

#### **Corporate Summary**

ASX code: Issued Capital: Issued Options: Cash on hand: GWR 242.28 million Nil \$11.6 million

#### **Board & Management**

Gary Lyons Non-executive Chairman

Mick Wilson Executive Director

Tan Sri Dato' Tien Seng Law Non-executive Director

Kong Leng (Jimmy) Lee Non-executive Director

Datuk Chin An (CA) Lau Non-executive Director

Mark Pitts Company Secretary

Craig Ferrier Chief Executive Officer



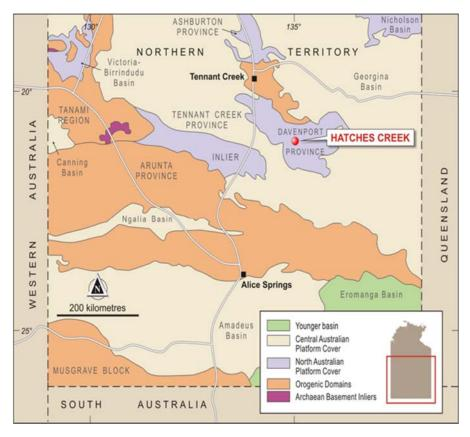
## **Revised Business Strategy**

A revised business strategy has been adopted and is being implemented by the GWR board with a particular focus on cash generating opportunities. Sector focus is on gold, base and specialty metals and to continue the move away from iron ore and bulk commodities. Substantial changes have been made in the business over recent years as the prospects for development of the Company's Wiluna West Iron Ore Project have diminished with the decline in the selling price for seaborne iron ore. As reported previously, this has seen the Company place the Wiluna West Iron Ore Project on care and maintenance and take action to strictly limit cash outflows related to its iron ore assets. This has also provided the impetus to increase our exposure to other commodities, either by direct project participation or indirectly through equity investment, which has permitted the retention of capability, recovery of costs and generation of management fees.

GWR is actively seeking new project and investment opportunities to create value throughout the commodity cycle. KPMG Corporate Finance has been appointed corporate advisor to accelerate and support this activity.

## Hatches Creek Tungsten Project

As previously announced on 19 January 2015, GWR signed a binding Heads of Agreement with fellow ASX listed Arunta Resources Limited (ASX:AJR) (Arunta) and agreed to sole fund \$1,500,000 of Joint Venture Expenditure to earn a 50% Joint Venture interest in the Hatches Creek tungsten project in the Northern Territory (Project).



The Project is located 375 km north east of Alice Springs in the Northern Territory of Australia (Figure 1).

Figure 1: Hatches Creek Project Location



#### Work Completed in March 2016 Quarter

There was limited activity on the Hatches Creek project due to commercial negotiations with joint venture partner Davenport Resources Ltd ("Davenport").

Davenport's sole shareholder, Arunta Resources Limited approved the de-merger of Davenport from Arunta and an inspecie distribution of the Davenport shares to the Arunta shareholders was completed on 26 February 2016. Davenport, an unlisted public company, remained the holder of the Hatches Creek tenements.

#### Hatches Creek Tungsten Mining Centre

The Hatches Creek project consists of two granted tenements occupying 31.4 km<sup>2</sup> (EL22912 and EL23462), which cover the entire historic Hatches Creek tungsten mining centre. Hatches Creek is a large historical high grade tungsten mining centre where mining was undertaken between 1915 and 1957. Previous recorded production is approximately 2,840 tonnes of 65% WO<sub>3</sub>.



Figure 2, Pioneer Mine

There are a large number of historical mine workings with much of the recorded previous production coming from six groups of historical mine workings spread over an area of 20 km<sup>2</sup>. Historical production was at grades of 1% to 12% WO<sub>3</sub>, averaging 2.5% WO<sub>3</sub>, with the largest contributor being the Pioneer Group (Figure 2). The mines exploited quartz veins containing wolframite and to a lesser extent scheelite, bismuth and copper.

#### JORC Code (2012) Mineral Resource

In September 2014, Arunta announced a maiden Inferred Resource of 225,000 tonnes grading 0.58% WO<sub>3</sub> (0.2% lower cut off and 1.5% upper cut). For comparison purposes, the average grade of eight major global tungsten deposits currently being explored / developed by ASX listed companies is 0.34% WO<sub>3</sub>, demonstrating that the stockpiled material is relatively high grade. The stockpiled material consists of mineralised waste, tailings and eluvial/alluvial material from the 11 largest



historical mines in the Hatches Creek Tungsten Project (Figure 3), which was accumulated during the project's 42 year mining history.

The known resource could be sufficient to underpin near term production. In addition to the benefit of being a high-grade resource, the material has been previously mined which will be a significant benefit from an operating cost perspective.

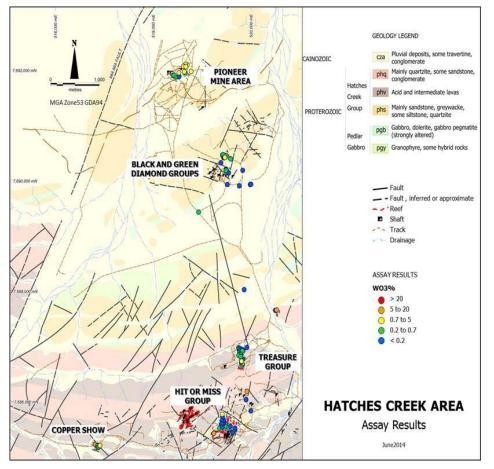


Figure 3: Major mines and dump sampling results Under Assay results WO<sub>3</sub>

#### **Exploration Potential**

There has been no substantial exploration or mining undertaken at Hatches Creek since 1957. Numerous historical underground mines are present that exploited high grade quartz veins containing wolframite and to a lesser extent scheelite, bismuth and copper. Workings were confined - mostly to above the water table and elsewhere to a maximum depth of only 60m. A comprehensive review of the Hatches Creek site was undertaken by the Bureau of Mineral Resources Geology and Geophysics (Commonwealth Government) and published in 1961. This included detailed mapping and surveying of most of the mine workings. This work suggests that the mineralisation is open at depth and the previously mined reefs show excellent continuity.

Review of this data suggests that the Hit or Miss Group is a high priority target for potential open pit mining in view of the large number of individual mineralised veins present.



#### Metallurgical Test Work

Metallurgical testwork on the historical mine dumps is ongoing and, as reported in the June 2015 quarter, investigative metallurgical test work has been completed with encouraging results, on two bulk samples from Pioneer and Treasure. This has shown that it is possible to produce a 42% WO<sub>3</sub> concentrate with a recovery of 66% of the contained tungsten, as summarised in Table 1 below. The test work has also produced significant grades of Cu, Mo and Au in the pre-float sulphide concentrate, showing potential for these metals to be recovered as saleable by-products. The concentrates produced also showed high bismuth (Bi) which is deleterious, however high Bi is only present at Pioneer and Green Diamond.

WO₃ Summary	WO₃	Circuit yield WO₃	
	%	%	
Super Concentrate	66.30	27	
Concentrate	36.50	39	
Concentrate - Total	42.70	66	
Middlings	4.30	9	
Tailings	0.10	25	
Calc. head	0.77	100	

Table 1: WO<sub>3</sub> concentrate grade and recovery

During 2014, Arunta undertook preliminary metallurgical testwork on ten x 10kg composite samples compiled from the dump sampling program, which underpins the above Inferred Resource Estimate. These samples were crushed to -2 mm and subjected to wet gravity separation using a Wilfley table. This testwork yielded encouraging results, suggesting that significant recoveries are possible. The most encouraging results are from the Hit or Miss area, with composite sample "C" producing a concentrate of 47.5% WO<sub>3</sub>, recovering 74% of the contained WO<sub>3</sub>. Sample "H" from the Black and Green Diamond Group produced a concentrate grading 38.4% WO<sub>3</sub> recovering 78% of the contained WO<sub>3</sub>.

## Wiluna West Iron Ore Project

The Wiluna West Iron Ore Project, is an exceptional DSO iron ore development project, which will produce a high grade, low impurity iron ore as metallurgical tests have demonstrated.

The Wiluna West project has a 2004 JORC Code compliant Resource comprising a Measured Resource of 3.7Mt at 59.6% Fe, Indicated Resource of 77.2Mt at 60.3% Fe and an Inferred Resource of 49.5Mt at 59.6% Fe totalling 130.3Mt at an average iron grade of 60% Fe. This incorporates Proven Reserves of 2.9Mt at 59.7% Fe and Probable Reserves of 66.4Mt at 60.3% Fe (refer Annual Resources and Reserves Statement contained in the 2015 Annual Report). This information was prepared and first disclosed under the JORC Code 2004. It has not been updated since to comply with the JORC Code 2012 on the basis that the information has not materially changed since it was last reported.

In April 2013, GWR received notification from the Office of the Environmental Protection Authority that the Company's plans for large scale mining at Wiluna West do not warrant formal assessment under the Environmental Protection Act 1986. This clears the way for development of the Wiluna West Iron Ore Project at a rate of production of up to 10 million tonnes per annum.



GWR has made substantial progress towards mining operations at Wiluna West and is ready to complete development and move in to production. In April 2012, the Western Australian Department of Mines and Petroleum (DMP) approved the mining proposal for the John William Doutch (JWD) high grade deposit. This Mining Approval concerns one million tonnes per annum for three years. The JWD deposit is within the Wiluna West Iron Ore Project tenements and contains a DSO hematite resource (2004 JORC Code compliant) comprising a Measured Resource of 6.4Mt at 64.1% Fe, Indicated Resource of 0.9 Mt at 63.6% Fe and an Inferred Resource of 3.4Mt at 63.1% Fe totalling 10.7Mt at an iron grade 63.7% Fe, using a cut-off of 55% Fe (refer ASX announcement dated 11 April 2013).

The JWD metallurgical characterisation program was carried out on lump ores at the CSIRO laboratories in Brisbane, whilst sinter pot test work on JWD fines was conducted at CISRI's Beijing research facilities. The positive metallurgical test-work results indicate that GWR's iron ore lump and fines products will be viewed by the steel mills as value adding and comparable with premium lump ores produced in the Pilbara region of Western Australia.

On 15 March 2016, GWR announced that the Mining Proposal for the Wiluna West Iron Ore Project ("WWIOP") submitted to DMP in August 2015 had been approved. In association with this and following stakeholder consultation, the Company has also received a Clearing Permit for the WWIOP. The Mining Proposal approval is for a large scale iron ore operation of up to 7Mtpa over an initial mine life of 10 years, subject to the development of a viable transport and infrastructure solution.

GWR has no immediate plans to commence development of the WWIOP, however these approvals position the Company to derive maximum value from the project through the commodity price cycle. No activities other than care and maintenance are envisaged, with expenditure exemptions under the Mining Act currently in place.

## Wiluna West Gold Project

In view of the current gold price (circa A\$1600/oz), GWR continues to review opportunities to achieve positive cashflow by mining portions of its JORC Code 2004 gold Resource of 3,478,000 tonnes at 2.3g/t Au for an estimated 258,000oz Au (estimated at a 1g/t lower cut off). This includes an Indicated Resource estimate of 46,000 tonnes at 3.5g/t Au for 5,200 oz and an Inferred Resource estimate of 3,432,000 tonnes at 2.3g/t Au for 253,000 oz. This information was prepared and first disclosed under the JORC Code 2004. It has not been updated since to comply with the JORC Code 2012 on the basis that the information has not materially changed since it was last reported.

The owners of the nearby (approximately 40 km by existing roads) Wiluna Gold mine, Blackham Resources Limited (ASX:BLK) announced during the quarter the completion of a funding package to permit the refurbishment of the Wiluna Gold processing plant with gold production planned for Q3 2016. GWR and Blackham are in discussions concerning the potential for the processing of ore from the Wiluna West Gold Project through the Wiluna Gold mill.

These discussions are preliminary in nature and there is no certainty that the discussions will lead to an agreement. Further announcements will be made as and when required.

## Earaheedy Iron & Manganese Project

GWR, via its 100% owned subsidiary Iron West Resources Pty Ltd, holds one exploration licence application (E69/3405) over an area considered to be one of the most prospective for iron ore deposits. E69/3405 includes the Cecil Rhodes area where previous explorers have obtained significant iron intercepts.



During the quarter, GWR completed its withdrawal from the Le Steere Farm-in Agreement with Dragon Energy Limited, covering tenements E69/2377-I and E69/2126-I.

## Investment in Corizon Limited (ASX:CIZ)

GWR holds a 10.16% interest in ASX listed company Corizon Limited (formerly named West Peak Iron Limited) (ASX:CIZ). The value of this holding as at the end of the quarter was \$736,000 based on a closing price of \$0.023 per share on 31 March 2016.

CIZ previously reported during the September quarter that it had relinquished its remaining tenement interests in West Africa, and that its office in Liberia has been closed, any residual assets disposed of and all staff terminated. As such all financial commitments to its operations in Liberia have been settled.

CIZ have reported the completion of capital raisings during and since the end of the December quarter and reported a cash balance of \$2.07m as at 25 January 2016. CIZ have also advised that it continues to review and appraise new commercial opportunities both within and outside the mining sector. The Company changed its name from West Peak Iron Ltd to Corizon Limited during the past quarter.

## Investment in Tungsten Mining NL (ASX:TGN)

GWR hold a 13.3% equity interest in ASX listed company Tungsten Mining NL (ASX:TGN), an Australian based resources company whose prime focus is the exploration and development of tungsten projects in Australia. Since August 2014, GWR has been responsible for the provision of management and technical services to Tungsten Mining.

Tungsten is a high value industrial metal used in the manufacture of hardened metals (cemented carbides), steel alloys and mill products. Its application in heavy construction machinery, drilling for minerals and oil/gas and in high temperature equipment makes tungsten a mineral of strategic importance.

Tungsten Mining has three advanced tungsten projects in Australia - the Mt Mulgine Project in the Murchison region, the Big Hill Project in the Pilbara region and the Kilba Project in the Ashburton region of Western Australia. The Mt Mulgine, Big Hill and Kilba Projects, together represent a tungsten resource inventory of 93.1 Million tonnes at 0.18% WO<sub>3</sub>, representing more than 16.5 million MTU (metric tonne units) of WO<sub>3</sub> at a 0.10% cut-off grade, making it one of the largest tungsten resource inventories held by an ASX-listed company. (Refer ASX Release 29 January 2016 – Tungsten Mining NL December Quarter Report)

Tungsten Mining is currently identifying opportunities for near term tungsten production, particularly from the Mulgine Trench and Mulgine Hill deposits within the Mt Mulgine Project.

In December 2015, GWR and Tungsten Mining entered into a Funding Deed by which GWR advanced an amount of \$1,000,000 to enable Tungsten Mining to complete the acquisition of the Mt Mulgine and Big Hill Projects. Details of the terms of the loan were set out in the December 2015 Quarterly Report.

Following acquisition of the Mt Mulgine and Big Hill Projects, Tungsten Mining's exploration and development activities have focused on consolidating geological, metallurgical and associated project information, validating and updating databases and planning future exploration and development activities.



Tungsten Mining is conducting a review of the existing JORC-2004 Mineral Resources at Big Hill and Mulgine Hill with the objective of publishing a JORC-2012 compliant Mineral Resource estimate in the near future. Specialist independent consulting geologists have been engaged to complete the Mineral Resource estimate.

Tungsten Mining has developed a Strategic Development Plan for the Mt Mulgine Project directed towards the production of tungsten concentrate within 2 years. A staged development approach will be adopted with the initial focus on the Mulgine Hill deposit while concurrently progressing metallurgical test work and development activities on the significantly larger Mulgine Trench deposit. This strategy aims to produce early cash flow and ensure tungsten production is sustainable long term.

Tungsten Mining completed a private placement to sophisticated and institutional investors at a price of 4 cents per share to raise \$1.92m during January 2016. Tungsten Mining also reported the receipt of an R&D Tax Incentive of \$0.472m in relation to eligible R&D activities undertaken on the Kilba Project in the 2015 financial year.

## **RWG Minerals – Tenement Acquisitions**

In view of the depressed market conditions for iron ore, GWR has been investigating a number of other (non-iron ore) commodity opportunities. In August 2014, GWR established a 100% owned subsidiary, RWG Minerals Pty Ltd ("RWG"). RWG's mandate is to seek opportunities throughout Western Australia, which are currently not held and can be acquired by applying for tenements. RWG has established four projects as follows:

#### Twin Hills (gold) - E29/950

The Twin Hills exploration licence (E29/950) is located approximately 30 km north east of the township of Menzies in the North Eastern Goldfields of WA. E29/950 is approximately 30 km<sup>2</sup> in size and covers approximately 10 km of strike over the Greenstone Belt that hosts the excised historical Twin Hills gold mine.

#### Ted Well (tungsten) - ELA09/2141

The Ted Well exploration licence application (ELA09/2141) is located approximately 250 km east of the township of Carnarvon in the Gascoyne region of Western Australia. It is some 360 km<sup>2</sup> in size and has 52 km of prospective strike. It is also 40 km south of the Nardoo Well exploration licence applied for by RWG in August 2014. The DMP Mindex database shows that there are a number of mineral occurrences within ELA09/2141 including 32 tungsten occurrences. The Ted Well project complements that of the Nardoo Well project and RWG plans to compile and review previous exploration data.

#### Nardoo Well (tungsten, lithium, tantalum, beryllium) - E09/2114

The 131 km<sup>2</sup> Nardoo Well exploration licence is located 250 km east of Carnarvon in the Gascoyne region of Western Australia. Access is gained via the sealed Carnarvon- Mullewa road to the east of Gascoyne Junction and then 90 km north on local gravel roads.

Prospecting and small scale mining for tantalum, beryl, bismuth and mica has been carried out in the area since the 1920s. Based upon DMP databases, there are widespread occurrences of tungsten, tantalite and beryl within E09/2114. The Mindex database shows more than 20 tungsten occurrences which are concentrated in the northeast portion of the tenement. Here skarn style tungsten (scheelite) and copper occurs within the Morrissey Metamorphics.

Previous exploration by Whim Creek Consolidated NL in the early 1980s included percussion drilling with the best intercept being 8m at 3800 ppm WO<sub>3</sub> from 0m.



In the southwest portion of the tenement there are widespread occurrences in the form of outcrops and old mine workings for tantalite, columbite, beryl and mica associated with pegmatite intrusives, which are also considered prospective for lithium.

During the coming quarter, GWR plans to compile previous exploration results with a view to guiding future exploration.

#### Lake MacLeod (gypsum) - EL08/2684

The 157 km<sup>2</sup> Lake MacLeod exploration licence EL08/2684 is located in the Gascoyne region of Western Australia some 15 km from the Western Australian coast. It is 140 km south of Exmouth and 95 km northeast of a deep water port at Cape Cuvier (Figure 5). The tenement was granted during the March 2016 quarter.

Previous explorers have identified substantial deposits of high grade gypsum (>90% gypsum) within the ground applied for. Previous exploration activities have included test pitting, auger drilling and metallurgical testwork. From this work tonnage and grade estimates, were made for the Lake MacLeod 1 and 2 deposits (Figure 5), which pre date the JORC Code.

The gypsum deposits within ELA08/2650 represent potential high quality, low impurity sources of gypsum that are suitable for use in the building and agricultural industries. Gypsum has previously been exported to Asian markets by Dampier Salt from deposits located approximately 90 km to the south.

The sealed Exmouth road traverses the tenement application and joins the major North West Coastal Highway some 35 km to the south. The deep water port of Cape Cuvier is located approximately 95 km south west, where Dampier Salt are currently exporting salt at a rate of 2.9Mt per annum.

GWR plans to compile all previous exploration results to confirm the deposits quality and size and to also undertake market research to determine if there is a potential market.

## Corporate

#### **Cash Position**

GWR remains well funded with cash reserves of \$11.6 million and no debt.

The Company's net cash outflows for the quarter amounted to \$215k and included cash receipts of \$120k in relation to the R&D Tax Incentive and \$169k associated with cost recoveries for technical services (offset against payments for exploration and evaluation) and management fees (offset against payments administration) charged in prior periods.



### **Tenement Interests**

A schedule of the Company's interest in mining tenements as at 31 March 2016 for the purposes of ASX Listing Rule

5.3.3 is appended at Annexure 1.

#### For further information:

Craig Ferrier Chief Executive Officer Ph: +61 8 9322 66 66 E: craigf@gwrgroup.com.au

#### For Broker and Media Enquiries:

Warrick Hazeldine / Andrew Rowell Cannings Purple Ph: +61 417 944 616 / +61 400 466 226 E: whazeldine@canningspurple.com.au / arowell@canningspurple.com.au

## Competent Person's Statement

The information in this report which relates to Exploration Targets, Exploration Results and Mineral Resources or Ore Reserves is based on information compiled by Mr Allen Maynard, who is a Member of the Australian Institute of Geosciences ("AIG"), a Corporate Member of the Australasian Institute of Mining & Metallurgy ("AusIMM") and independent consultant to the Company. Mr Maynard is the Director and principal geologist of Al Maynard & Associates Pty Ltd and has over 35 continuous years of exploration and mining experience in a variety of mineral deposit styles. Mr Maynard has sufficient experience which is relevant to the style of mineralisation and type of deposit under consideration and to the activity which he is undertaking to qualify as a Competent Person as defined in the 2012 Edition of the "Australasian Code for reporting of Exploration Results, Exploration Targets, Mineral Resources and Ore Reserves". (JORC Code). Mr Maynard consents to inclusion in the report of the matters based on this information in the form and context in which it appears.

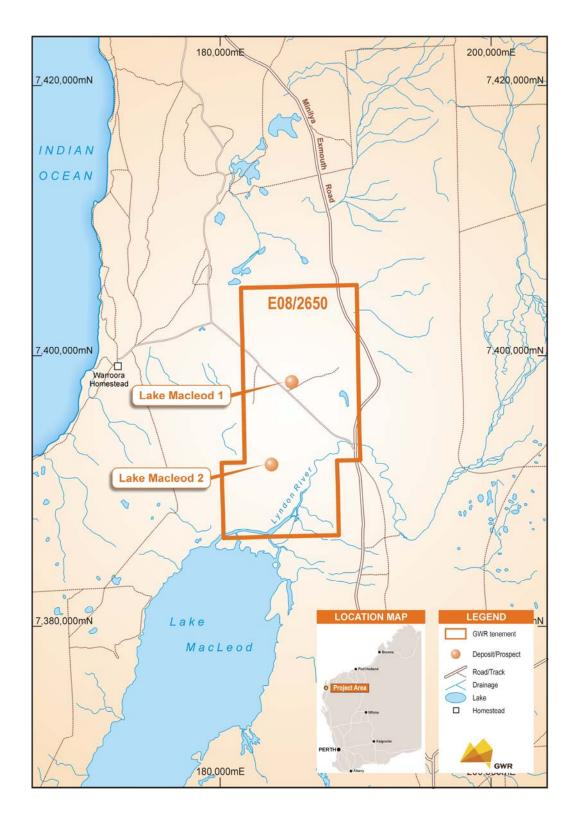


#### Figure 4: GWR Project Location Map





#### Figure 5: Lake MacLeod





## Annexure 1 - Schedule of interests in mining tenements

### (a) Interests in mining tenements as at 31 March 2016

Location	Tenement	Percentage held	Notes
Western Australia	а		
Wiluna	~		
Wiluna West	E53/1089-I	0%	Surrendered
Wiluna West	G57/9	100%	Sulfendered
Wiluna West	G57/10	100%	
Wiluna West	L53/115	100%	
Wiluna West	L53/146	100%	
Wiluna West	L53/140	100%	
Wiluna West	L53/147	100%	
Wiluna West	L53/148	0%	Surrendered
Wiluna West	L53/154	100%	Suitendered
Wiluna West		100%	
Wiluna West	L53/178 L53/179	100%	
Wiluna West	L53/19	100%	
Wiluna West	M53/971-I	100%	
Wiluna West	M53/972-I	100%	
Wiluna West	M53/1016-I	100%	
Wiluna West	M53/1017-I	100%	
Wiluna West	M53/1018-I	100%	
Wiluna West	M53/1078-I	80%	JV with Jindalee Resources Ltd
Wiluna West	M53/1087-I	100%	JV with Sindalee Resources Liu
Wiluna West	E53/1842-I	0%	Surrendered
	200,10121	0,0	Canonacica
Earaheedy			
Earaheedy	E69/3284	0%	Surrendered
Le Steere Farm-in	E69/2126-I	0%	Farm-in with Dragon Energy Ltd**
Le Steere Farm-in	E69/2377-I	0%	Farm-in with Dragon Energy Ltd**
<b>RWG Minerals</b>			
Nardoo Well	E69/2114	100%	
Twin Hills	E29/950	100%	
Lake McLeod	E08/2684	100%	Application granted
Northern Territor	у		
Hatches Creek	-		
Hatches Creek Farm-in	EL22912	0%	Farm-in with Arunta Resources Ltd
Hatches Creek Farm-in	EL23463	0%	Farm-in with Arunta Resources Ltd
	2220700	070	

\* Excludes tenement applications.

\*\* The Company withdrew from the Le Steere Farm-in Agreement during the quarter.



#### (b) Tenements acquired and disposed of during the quarter

The Company surrendered its interest in the following tenements during the quarter:

- E53/1089-I
- E53/1842
- L53/154
- E69/3284-I

Exploration License application E08/2684 (Lake McLeod) was granted during the quarter.

There were no other tenements acquired or disposed during the quarter.

## (c) The beneficial percentage interests held in farm-in or farm-out agreements as the end of the quarter

The Company remains in the "earn-in" phase of the Hatches Creek projects and has no beneficial interest in the respective tenements as set out above.

## (d) The beneficial percentage interests in farm-in or farm-out agreements acquired or disposed of during the quarter

During the quarter the Company withdrew from the Le Steere Farm-in Agreement and has no interest in the relevant tenements and no further commitment or financial obligation.

#### Rule 5.5

# **Appendix 5B**

## Mining exploration entity and oil and gas exploration entity quarterly report

Introduced 01/07/96 Origin Appendix 8 Amended 01/07/97, 01/07/98, 30/09/01, 01/06/10, 17/12/10, 01/05/2013

Name of entity

**GWR Group Limited** 

ABN

54 102 622 051

Quarter ended ("current quarter")

31 March 2016

## Consolidated statement of cash flows

Cash	flows related to operating activities	Current quarter \$A'000	Year to date (9 months) \$A'000
1.1	Receipts from product sales and related debtors	-	-
1.2	Payments for (a) exploration & evaluation (b) development	(146) -	(1,172) -
	<ul><li>(c) production</li><li>(d) administration</li></ul>	- (290)	- (1,069)
1.3	Dividends received		-
1.4	Interest and other items of a similar nature received	101	360
1.5	Interest and other costs of finance paid	-	-
1.6	Income taxes paid	-	-
1.7	R&D Tax Incentive offset refund	120	120
	Net Operating Cash Flows	(215)	(1,761)
	Cash flows related to investing activities		
1.8	Payment for purchases of: (a) prospects	-	-
	(b) equity investments	-	-
	(c) other fixed assets	-	(11)
1.9	Proceeds from sale of: (a) prospects	-	-
	(b) equity investments	-	2
	(c) other fixed assets	-	-
1.10	Loans to other entities	-	(1,000)
1.11	Loans repaid by other entities	-	-
1.12	Other (provide details if material)	-	-
	Net investing cash flows	-	(1,009)
1.13	Total operating and investing cash flows (carried forward)	(215)	(2,770)

<sup>+</sup> See chapter 19 for defined terms.

1.13	Total operating and investing cash flows	(215)	(2.770)
	(brought forward)	(215)	(2,770)
	Cash flows related to financing activities		
1.14	Proceeds from issues of shares, options, etc.	-	-
1.15	Proceeds from sale of forfeited shares	-	-
1.16	Proceeds from borrowings	-	-
1.17	Repayment of borrowings	-	-
1.18	Dividends paid	-	-
1.19	Other (provide details if material)	-	-
	Net financing cash flows	-	-
	Net increase (decrease) in cash held	(215)	(2,770)
1.20 1.21	Cash at beginning of quarter/year to date Exchange rate adjustments to item 1.20	11,836	14,391 -
1.22	Cash at end of quarter	11,621	11,621

# Payments to directors of the entity, associates of the directors, related entities of the entity and associates of the related entities

		Current quarter \$A'000
1.23	Aggregate amount of payments to the parties included in item 1.2	161
1.24	Aggregate amount of loans to the parties included in item 1.10	-
1.25	Explanation necessary for an understanding of the transactions	

## Non-cash financing and investing activities

2.1 Details of financing and investing transactions which have had a material effect on consolidated assets and liabilities but did not involve cash flows

<sup>+</sup> See chapter 19 for defined terms.

2.2 Details of outlays made by other entities to establish or increase their share in projects in which the reporting entity has an interest

#### Financing facilities available

Add notes as necessary for an understanding of the position.

		Amount available \$A'000	Amount used \$A'000
3.1	Loan facilities	-	-
3.2	Credit standby arrangements	-	-

## Estimated cash outflows for next quarter

		\$A'000
4.1	Exploration and evaluation	550
4.2	Development	-
4.3	Production	-
4.4	Administration	400
	Total	950

## Reconciliation of cash

Reconciliation of cash at the end of the quarter (as shown in the consolidated statement of cash flows) to the related items in the accounts is as follows.		Current quarter \$A'000	Previous quarter \$A'000
5.1	Cash on hand and at bank	571	454
5.2	Deposits at call	11,050	11,382
5.3	Bank overdraft	-	-
5.4	Other (provide details)	-	-
	Total: cash at end of quarter (item 1.22)	11,621	11,836

<sup>+</sup> See chapter 19 for defined terms.

## Changes in interests in mining tenements and petroleum tenements

		Tenement reference and location	Nature of interest (note (2))	Interest at beginning of quarter	Interest at end of quarter
6.1	Interests in mining tenements and petroleum tenements relinquished, reduced or lapsed	E53/1089-I E53/1842-I L53/154 E69/3284	Relinquished Relinquished Relinquished Relinquished	80% 100% 100% 100%	0% 0% 0% 0%
6.2	Interests in mining tenements and petroleum tenements acquired or increased	E08/2684	Granted on 23.03.2016	0%	100%

#### Issued and quoted securities at end of current quarter

Description includes rate of interest and any redemption or conversion rights together with prices and dates.

		Total number	Number quoted	Issue price per security (see note 3) (cents)	Amount paid up per security (see note 3) (cents)
7.1	Preference *securities (description)				
7.2	Changes during quarter (a) Increases through issues (b) Decreases through returns of capital, buy- backs, redemptions				
7.3	<sup>+</sup> Ordinary securities	242,282,737	242,282,737		
7.4	Changes during quarter (a) Increases through issues (b) Decreases through returns of capital, buy- backs				
7.5	+Convertible debt securities (description)				

<sup>+</sup> See chapter 19 for defined terms.

7.6	Changes during quarter (a) Increases through issues (b) Decreases through securities matured, converted			
7.7	<b>Options</b> (description and conversion factor)		Exercise price	Expiry date
7.8	Issued during quarter			
7.9	Exercised during quarter			
7.10	Expired during quarter	700,000 1,400,000 1,000,000	\$0.575 \$0.575 \$0.575	4 Jan 2016 22 Feb 2016 22 Mar 2016
7.11	Debentures (totals only)			
7.12	Unsecured notes (totals only)		1	

## **Compliance statement**

- 1 This statement has been prepared under accounting policies which comply with accounting standards as defined in the Corporations Act or other standards acceptable to ASX (see note 5).
- 2 This statement does give a true and fair view of the matters disclosed.

Sign here:

Date: 21 April 2016

Print name:

Mr Craig Ferrier CEO

<sup>+</sup> See chapter 19 for defined terms.

## Notes

- 1 The quarterly report provides a basis for informing the market how the entity's activities have been financed for the past quarter and the effect on its cash position. An entity wanting to disclose additional information is encouraged to do so, in a note or notes attached to this report.
- 2 The "Nature of interest" (items 6.1 and 6.2) includes options in respect of interests in mining tenements and petroleum tenements acquired, exercised or lapsed during the reporting period. If the entity is involved in a joint venture agreement and there are conditions precedent which will change its percentage interest in a mining tenement or petroleum tenement, it should disclose the change of percentage interest and conditions precedent in the list required for items 6.1 and 6.2.
- 3 **Issued and quoted securities** The issue price and amount paid up is not required in items 7.1 and 7.3 for fully paid securities.
- 4 The definitions in, and provisions of, *AASB 6: Exploration for and Evaluation of Mineral Resources* and *AASB 107: Statement of Cash Flows* apply to this report.
- 5 **Accounting Standards** ASX will accept, for example, the use of International Financial Reporting Standards for foreign entities. If the standards used do not address a topic, the Australian standard on that topic (if any) must be complied with.

== == == == ==

<sup>+</sup> See chapter 19 for defined terms.