SANDSTONE GOLD PROJECT



COMPANY DEFINING ACQUISITION BY ENTERPRISE TO ACQUIRE MAJORITY OF SANDSTONE GOLDFIELD



Mines and Money Hong Kong April 2016

Cautionary Statements & Disclaimer

This presentation has been prepared by Enterprise Uranium Limited ("ENU") (ACN 159 819 173). It should not be considered as an offer or invitation to subscribe for or purchase any securities in ENU or as an inducement to make an offer or invitation with respect to those securities in any jurisdiction.

This presentation contains general summary information about ENU. The information, opinions or conclusions expressed in the course of this presentation should be read in conjunction with ENU's other periodic and continuous disclosure announcements lodged with the ASX, which are available on the ENU website. No representation or warranty, express or implied, is made in relation to the fairness, accuracy or completeness of the information, opinions and conclusions expressed in this presentation.

This presentation includes forward looking information regarding future events, conditions, circumstances and the future financial performance of ENU. Often, but not always, forward looking statements can be identified by the use of forward looking words such as "may", "will", "expect", "intend", "plan", "estimate", "anticipate", "continue" and "guidance", or other similar words and may include statements regarding plans, strategies and objectives of management, anticipated production or construction commencement dates and expected costs or production outputs. Such forecasts, projections and information are not a guarantee of future performance and involve unknown risks and uncertainties, many of which are beyond ENU's control, which may cause actual results and developments to differ materially from those expressed or implied. Further details of these risks are set out below. All references to future production and production guidance made in relation to ENU are subject to the completion of all necessary feasibility studies, permit applications and approvals, construction, financing arrangements and access to the necessary infrastructure.

There are a number of risks specific to ENU and of a general nature which may affect the future operating and financial performance of ENU and the value of an investment in ENU including and not limited to economic conditions, stock market fluctuations, commodity demand and price movements, access to infrastructure, timing of environmental approvals, regulatory risks, operational risks, reliance on key personnel, reserve and resource estimations, native title and title risks, foreign currency fluctuations and mining development, construction and commissioning risk. All currency amounts in Australian Dollars.

Competent Person Statement

The information in this presentation that relates to Exploration Targets, Exploration Results, Mineral Resources or Ore Reserves is based on information compiled by Dermot Ryan, a Fellow of the Australasian Institute of Mining & Metallurgy. Dermot Ryan is an employee of consulting company Xserv Pty Ltd and Director of the Company. Dermot Ryan has sufficient experience which is relevant to the style of mineralisation and type of deposit under consideration and to the activity which he is undertaking to qualify as a 'Competent Person' as defined in the 2012 Edition of the 'Australian Code for Reporting of Exploration Results, Mineral Resources and Ore Reserves'. Dermot Ryan consents to the inclusion in this report of the matters based on his information in the form and context in which it appears.

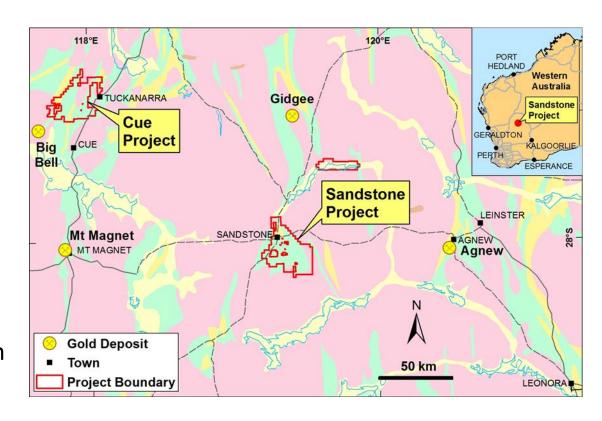
Sandstone Overview

The Project, the People & the Company

- ➤ Near 100% holding over well endowed goldfield (1.1Moz mined to date) with considerable exploration upside
- Highly experienced exploration team, with
- ➤ Track record of exploration success in +1Moz gold systems in Western Australia (Eg. Jundee, Rosemont)
- Company focus on meaningful outcomes
- ➤ Low market value offering strong leverage to subsequent exploration success.

Sandstone Project

- Large under-explored
 Archean greenstone belt
- Previous production in excess of 1Moz.
- High grade Au drill results not yet followed up
- Multiple targets identified from historical mining and AC/RAB/RC drilling
- Project area: ~723km² with tenements in application



- Brownfields exploration, with initial target similar to that mined by Troy Resources NL
- Magnetic survey data to produce "blind" litho-structural targets for drill testing

Sandstone History

Production since 1894 +1Moz Au

1890-1920: - Hack's Reef Black Range mine 206Koz @24 g/t Au

- Oroya Black Range mine 223Koz @16.5g/t Au

- Hancock's mine 40Koz @28.9g/t Au

• 1993: - Elmina vat leach 10Koz

1994-1999: - Herald Resources pits
125Koz

1999-2010: - Troy Resources NL pits* 508Koz @ 3.36g/t Au

2012-2014: - Black Oak Minerals Ltd (ASX: BOK)

2015: - Sandstone Exploration P/L (SSE)

2016: - Enterprise ASX (ENU) acquires SSE

- Planning underway for major exploration program

^{*} Includes Lord Henry & Lord Nelson (257,720oz)

^{*} Note: Positive reconciliation on grade & ounces due to high grade veins with visible gold

Sandstone Acquisition

The Purchase Agreement

- \$100,000 on execution
- Shareholder meeting by 31/05/16
- To approve issue of 19m ENU shares &
 25m ENU Performance (PF) Shares
- Completion when tenements granted.

At Completion, ENU pays Vendors

- \$400,000 cash & 19 million ENU shares
- Vendors nominate 1 Non-Exec Director
- ENU to spend at least \$300,000pa on exploration
- 25m PF Shares convert to 25m ENU shares when resource =500,000oz
- 2% gross royalty on all mineral production
- Vendors retain fossicking rights to 2metres below surface



Sandstone Infrastructure

Sandstone Town

- Shire population ~200
- 600kms north of Perth
- Pastoral region, sheep, cattle
- Gravel daytime airstrip
- Mobile phone coverage
- Grid power, potable water
- 2 Hotels



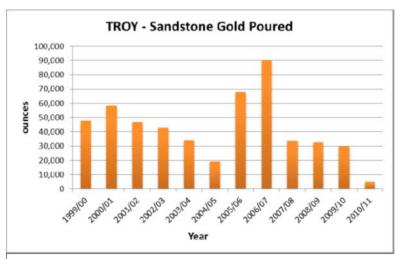


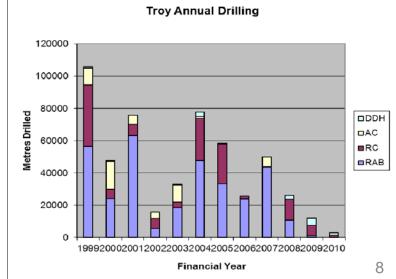


Troy Resources NL (ASX:TRY) 1999 -2010

Troy's Sandstone mines produced 508,000oz of gold over ten years & funded Troy's expansion into South America.

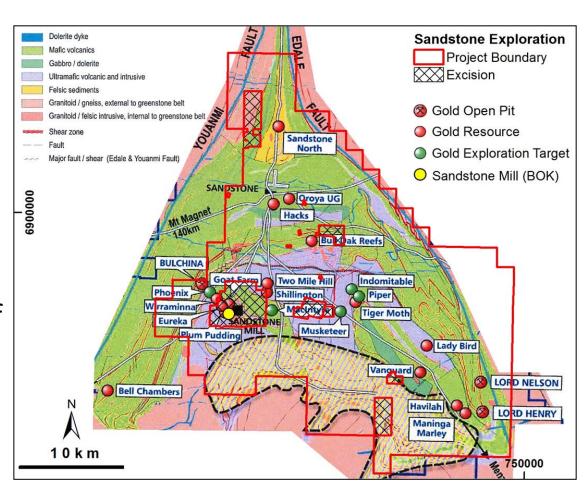
- The Bulchina pit produced 230,000oz of gold (1,979,000t at 3.62g/t Au)
- The Lord Nelson pit produced 207,440oz of gold (1.454mt at 4.43g/t Au).
- The Lord Henry pit produced 48,000oz of gold (413,000t at 3.61g/t Au)
- The Eureka pit produced 2,280oz of gold (30,181t at 2.35g/t Au).
- Several other small pits & low grade stockpiles produced the remaining 68,000oz.
- Mining ceased in August 2010 & the operation was placed on care & maint.





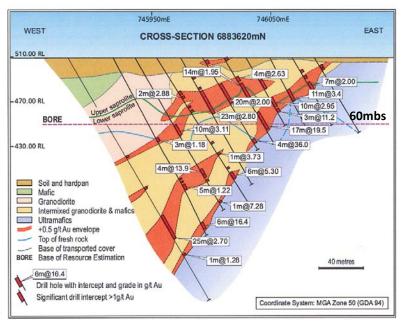
Geology & Mineralisation

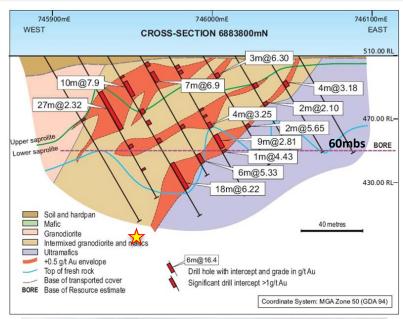
- Triangular Greenstone Belt
- Bounded by major trans-cratonic Edale & Youanmi Faults
- Northern end of Diemals Dome & within Central spine of Archean Yilgarn Block
- Multiple gold deposits
 - Shallow and steeply dipping high grade reefs
 - Stacked or sheeted stockworks



Lord Nelson Deposit - mined by Troy

- 1.454mt at 4.43g/t Au for 207,440oz of gold
- Mineralisation hosted within mixed granodiorite /mafic intrusive, with ultramafic footwall
- Gold hosted in thin qtz+ carbonate + pyrite veins,
 within brittle-ductile shear zones. ★OPEN AT DEPTH
- Lord Nelson Reconciliation:
 - -16% tonnes, +45% grade, +20% oz



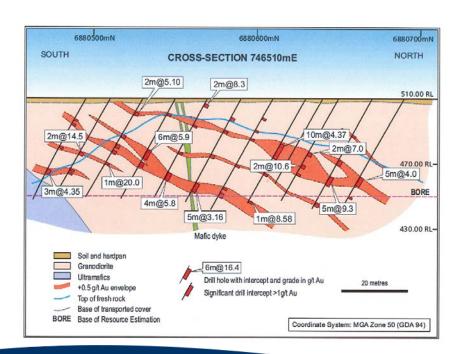


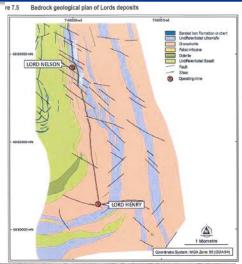


Lord Nelson, Mined to Base of Reserve Estimation (~60mbs) 0

Lord Henry Deposit - mined by Troy

- 413,000t at 3.61g/t Au for 48,000oz of gold
- Mineralisation hosted in granodiorite, close to ultramafic
- Gold hosted in thin qtz+ carbonate + pyrite veins, mined to BORE
 ~60mbs. OPEN AT DEPTH
- Lord Henry Reconciliation: +11% tonnes, +48% grade, +65% ounces.
- A high co-efficient of variation (CV) deposit

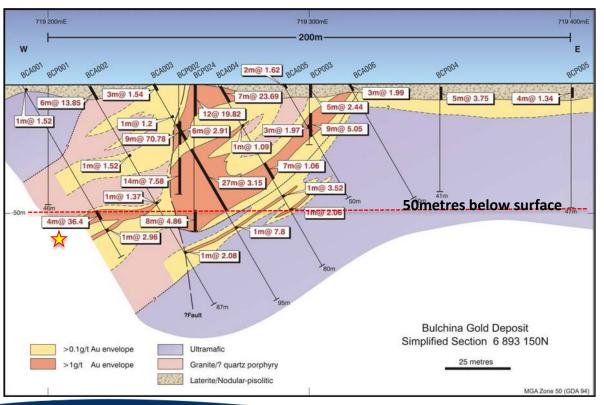






BulChina Deposit - mined by Troy

- 1,979,000t at 3.62g/t Au for 230,000oz of gold
- Mineralisation is hosted within mixed granodiorite/quartz porphyry, with ultramafic footwall
- Gold is hosted in thin qtz+ carbonate + pyrite veins





Bulchina Reconciliation

+70% tonnes, +60% grade,
A high co-efficient of variation
(CV) deposit

Mined to Base of Reserve Estimate (~60mbs)



Sandstone Exploration Strategies

PRIORITY ONE STRATEGIES:

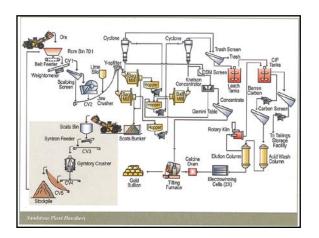
- Upgrade of historic 2007 & 2011 Indicated & Inferred Mineral Resources to JORC 2012 status
- Infill drilling of near-surface oxide mineralisation marginal to former Herald / Troy Resources' open pits to establish new resources (E.g. Bulchina, Lord Henry, Lord Nelson)
- Reconnaissance drilling of large tracts of unexplored transported cover for shallow open-pitable oxide mineralisation

PRIORITY TWO STRATEGIES:

- Drill testing for high-grade primary mineralised vein systems below open pits
- Drill testing other high-grade primary mineralised vein systems throughout tenure (E.g. Indomitable, Musketeer, Tiger Moth, Ladybird, Havilah prospects)

Sandstone Mill - NOT an asset of Enterprise

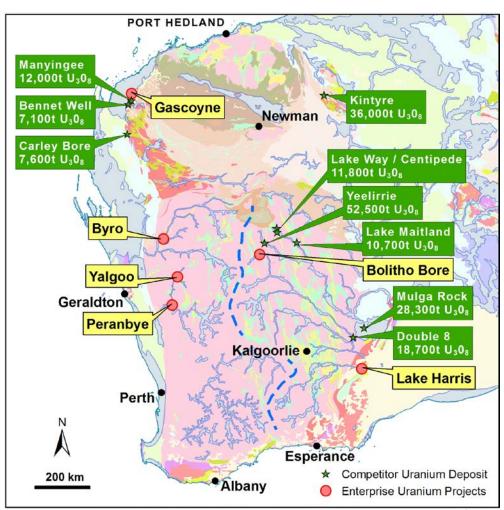
- 600,000tpa CIP plant, with 2 SAG mills, 1 ball mill
- Owner: Black Oak Minerals Ltd (ASX:BOK) [Liquidator appointed]
- On care & maintenance since 2010
- Condition unknown





Uranium Projects – to be reviewed

- ISR style uranium targets in paleo-river valleys
- Airborne radiometric and EM surveys completed
- 3 Uranium targets ready for drill testing
- > Byro
- > Peranbye
- Lake Harris



Capital Structure & Board



CAPITAL STRUCTURE		
Share Price (1 April 2016)	A\$	0.02
Shares on Issue	#	77,356,652
Options on Issue	#	
Market Capitalisation	A\$m	\$1.55m
Cash **	A\$m	\$0.871m
Debt	A\$m	Nil
Enterprise Value**	A\$m	\$0.68m

DIRECTORS

Ms Anna Mao Non-Exec Chairperson

Dermot Ryan Executive Director

Bill Robertson Non-Exec Director

ASX: "ENU"

INVESTMENTS

25.5m Antipa Minerals Ltd Options (ASX: AZYO)

2.5m Enterprise Metals Ltd Shares (ASX: ENT)

**excluding share investments, at 31 December 2015

An experienced Board & senior management team with extensive operating and exploration experience