



Disclaimer, Forward Looking & Competent Persons Statement



Disclaimer

This document has been prepared by Alto Metals Limited (the "Company"). It should not be considered as an invitation or offer to subscribe for or purchase any securities in the Company or as an inducement to make an invitation or offer with respect to those securities. No agreement to subscribe for securities in the Company will be entered into on the basis of this document. This document is provided on the basis that neither the Company nor its officers, shareholders, related bodies corporate, partners, affiliates, employees, representatives and advisers make any representation or warranty (express or implied) as to the accuracy, reliability, relevance or completeness of the material contained in the document and nothing contained in the document is, or may be relied upon as a promise, representation or warranty, whether as to the past or the future. The Company hereby excludes all warranties that can be excluded by law.

Forward-looking statements

This document may contain certain forward-looking statements. Such statements are only predictions, based on certain assumptions and involve known and unknown risks, uncertainties and other factors, many of which are beyond the Company's control. Actual events or results may differ materially from the events or results expected or implied in any forward-looking statement. The inclusion of such statements should not be regarded as a representation, warranty or prediction with respect to the accuracy of the underlying assumptions or that any forward looking statements will be or are likely to be fulfilled. The Company undertakes no obligation to update any forward-looking statement to reflect events or circumstances after the date of this document (subject to securities exchange disclosure requirements). The information in this document does not take into account the objectives, financial situation or particular needs of any person. Nothing contained in this document constitutes investment, legal, tax or other advice.

No New Information or Data

This presentation contains references to Mineral Resource estimates, which have been cross referenced to previous market announcements made by the Company. The Company confirms that it is not aware of any new information or data that materially affects the information included in the relevant market announcements and, in the case of estimates of Mineral Resources that all material assumptions and technical parameters underpinning the estimates in the relevant market announcement continue to apply and have not materially changed. With regards to Exploration Results, please refer to ASX announcement on that said date for full details on these exploration results. Alto Metals Ltd is not aware of any new information or data that materially effects the information in the said announcements.

Competent Persons Statement

Mineral Resource estimates for Lord Nelson and Lord Henry contained in this presentation were estimated in 2017 by Snowden Mining Industry Consultants and are reported pursuant to the 2012 Edition of the JORC Code. The Company is not aware of any new information or data that materially affects the information provided in the 2017 Snowden Mining Industry Consultants Reports on these deposits, and considers that all of the previous assumptions and technical parameters underpinning the Mineral Resources in the previous announcements have not materially changed.

The information in this report that relates to 2018 Vanguard Camp and Indomitable Camp Inferred Mineral Resources and 2019 Havilah and Ladybird Inferred Mineral Resources is based on resource estimation by Dr Spero Carras of Carras Mining Pty Ltd. Dr. Carras has disclosed that a related party of his is a very minor security holder of the Company. Dr Carras is a Fellow of the Australasian Institute Mining and Metallurgy (AusIMM) and has over 40 years' experience relevant to the style of mineralisation and type of deposit under consideration and to the activity which he is undertaking to qualify as a Competent Person as defined in the 2012 Edition of the Joint Ore Reserves Committee (JORC) Australasian Code for Reporting of Exploration Results, Mineral Resources and Ore Reserves. Dr. S. Carras consents to the inclusion in this presentation of the matters based on the information in the context in which it appears.

The information in this Report that relates to historical exploration data and Alto's Exploration Results is based on information compiled by Mr Changshun Jia, who is an employee of Alto Metals Ltd. Mr Jia is a Member of the Australasian Institute of Geoscientists and has sufficient experience of relevance to the styles of mineralisation and the types of deposits under consideration, and to the activities undertaken, to qualify as a Competent Person as defined in the 2012 Edition of the Joint Ore Reserves Committee (JORC) Australasian Code for Reporting of Exploration Results, Mineral Resources and Ore Reserves. Mr Jia consents to the inclusion in this presentation of the matters based on the information in the context in which it appears.

Sandstone Gold Project, WA – 100%



- Over 800km² tenure within a world class gold province
- Surrounded by multi million oz gold deposits and producing gold mines in the East Murchison of Western Australia
- Historically produced over 1.3Moz gold
- Independent Mineral Resource Estimate (JORC 2012)¹
 5.4Mt @ 1.7 g/t gold for 290,000 ounces
- Significant potential for resource growth both near surface and at depth with very little drilling completed below 100m
- Strategy is to delineate +1Moz in the near term and +5Moz over the longer term



Corporate Overview



CAPITAL STRUCTURE				
CURRENT SHARE PRICE (as at 28 Nov-19)	\$0.035			
TOTAL SHARES ON ISSUE	287 M			
MARKET CAP (undiluted)	\$10 M			
CASH (as at 30 Sep-19)	\$1.1 M			
ENTERPRISE VALUE	\$8.9 M			
PERFORMANCE SHARES	29.5 M			
OPTIONS ON ISSUE ¹ (Will raise \$2.9m if exercised)	41 M			

BOARD & KEY MANAGEMENT

Terry Wheeler Non-executive Chairman

Minerals Chemist- Businessman 50+ years exp.

Matthew Bowles Non-executive Director

Corporate finance executive 25+ years exp.

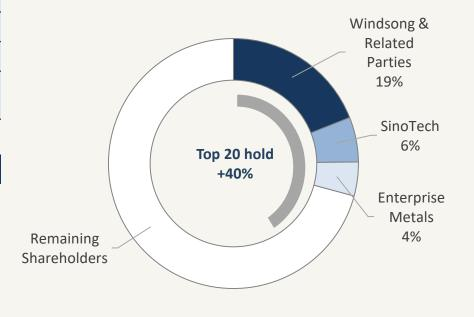
Dr Jingbin Wang Non-executive Director

Geologist 25+ years exp.

WELL FUNDED WITH A TIGHTLY HELD REGISTER

- Cash ~\$1.1m
- Top 20 hold +40%
- Board & Management hold ~25%

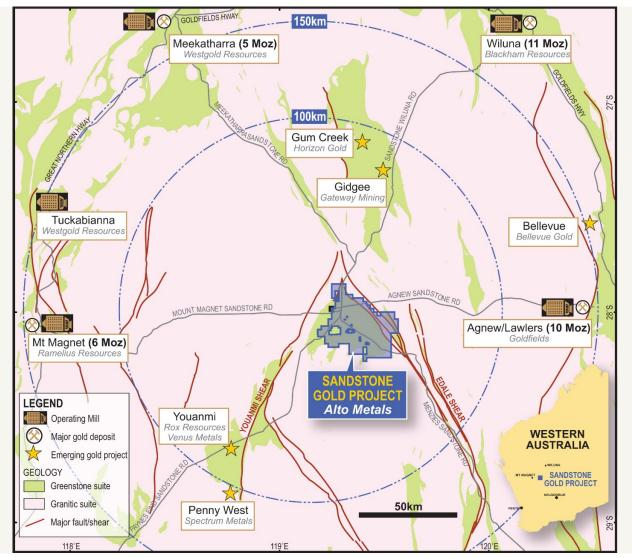
TOTAL SHAREHOLDINGS



Options, unlisted exercisable at \$0.07 each exp in 2020 and 2021.

World class gold field

Surrounded by multi Moz mines and operating mills





- Western Australia premier mining jurisdiction
- World class gold field
 - Orogenic gold
 - +800 km² Greenstone Belt
 - 100% tenement ownership
- Major Producing Mines
 - Agnew (Goldfields)
 - Mt Magnet
 - Big Bell
- Excellent infrastructure
 - Sealed highway to project
 - Grid power, water
 - Mobile coverage
 - Flights to Mt Magnet
- Located between the Youanmi and Edale Shear Zones

A historic gold project

Well endowed with over 1 Moz already mined



- Historic production from Sandstone is over 1 million oz gold
- Multiple previous owners focus on oxide material
- Little modern deep exploration >100m
- Multiple historical targets identified



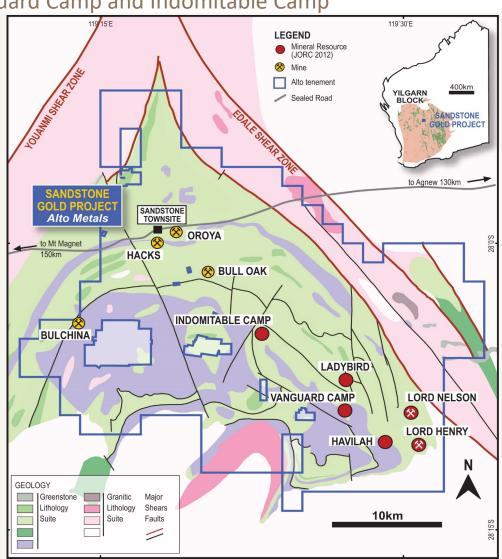
Source: Company reports

Priority Targets | Near term growth

de mitalala Canan

Lord Nelson and Lord's Corridor, Vanguard Camp and Indomitable Camp

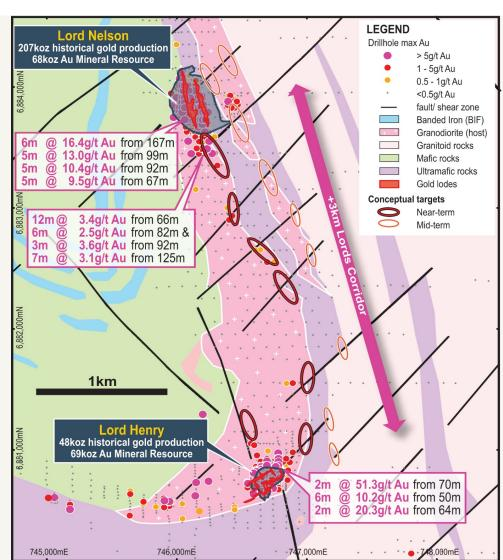
- Targeting high grade near surface gold and deeper extensions of known deposits
- Current Independent Indicated and Inferred Mineral Resource Estimate (JORC 2012)
 5.4Mt @ 1.7 g/t gold for 290,000 ounces
- Immediate resource growth focused on key priority targets
- All known deposits remain open along strike and at depth
- Multiple regional targets



Lord Nelson Pit & Lord's Corridor



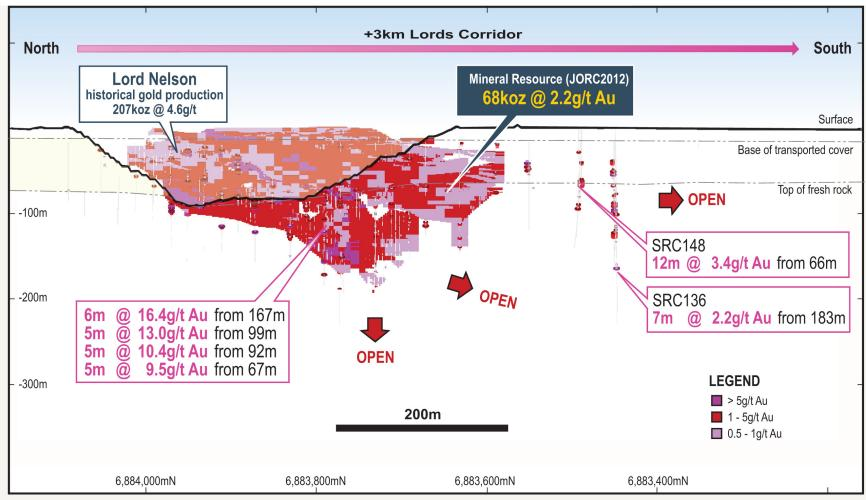
- Historical production of over 250,000oz from the Lord's Mining Camp – only mined to shallow depths
- Existing resources remains <u>open</u> along strike and down plunge
- Potential 'Lord's style' repeat targets along a +3km long mineralized corridor
- Little systematic work undertaken to test depth extensions



Refer ASX Release: 20 November 2019

Lord Nelson Pit & Lord's Corridor



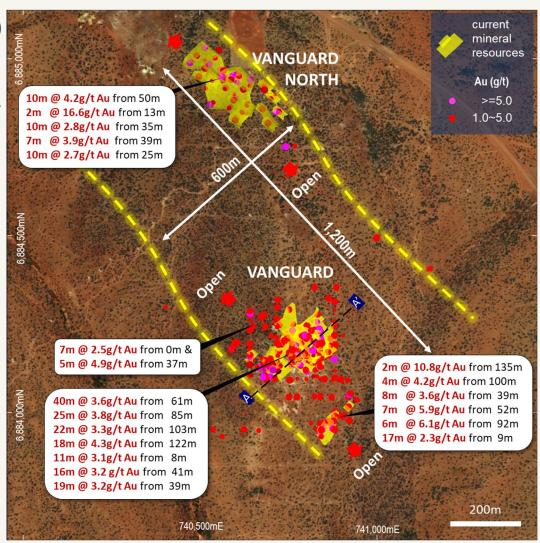


Long section of Lord Nelson Deposit showing mined block model, unmined resource block and location of 2019 RC drill sections test the Lord's Corridor

Vanguard Camp

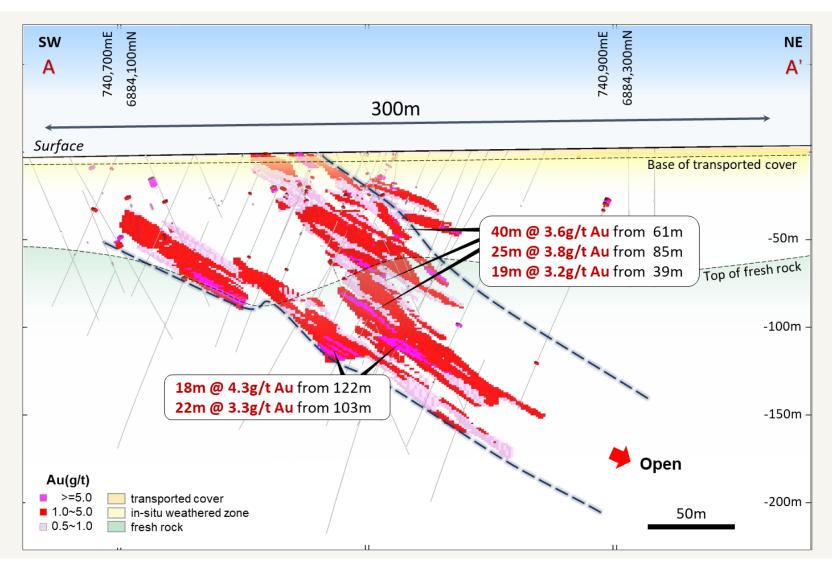


- Mineral Resource Estimate (JORC 2012)
 856kt @ 1.8g/t gold for 50,000oz
- 1,200m long x 600m wide gold corridor
- Mineralisation <u>open</u> along NW trend
- Drill results include:
 - **11m @ 3.1g/t gold** from 8m
 - **16m @ 3.2g/t gold** from 41m
 - **10m @ 4.2g/t gold** from 50m
 - **40m @ 3.6 g/t gold** from 61m
 - **25m @ 3.8 g/t gold** from 85m
 - **22m @ 3.3g/t gold** from 103m
 - **18m @ 4.3 g/t gold** from 122m



Vanguard Section A-A

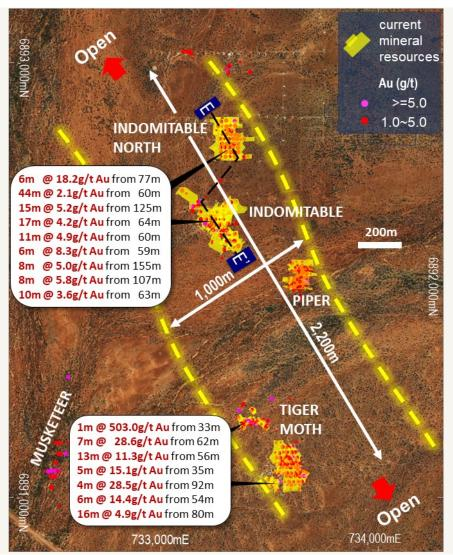




Indomitable Camp

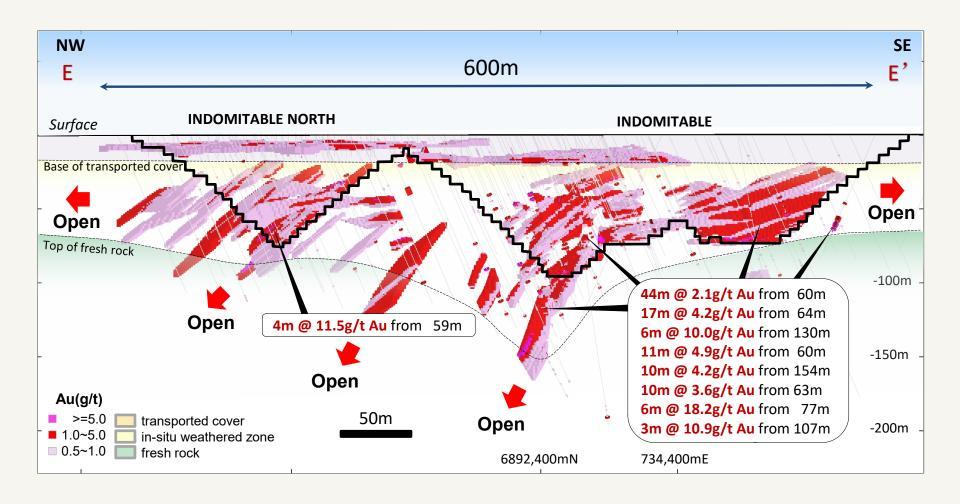


- Mineral Resource Estimate (JORC 2012)
 1.7Mt @ 1.3g/t gold for 74,000oz
- 2,200m long x 1,000m wide mineralised gold corridor
- Major NW trending structure, <u>open</u> from surface and down plunge
- Drill results include¹
 - 43m @ 2.2 g/t gold from 60m
 - **17m @ 4.2 g/t gold** from 64m
 - 6m @ 18.2 g/t gold from 77m
 - 8m @ 5.8 g/t gold from 107m
 - **15m @ 5.2 g/t gold** from 125m
 - **1m @ 503 g/t gold** from 33m
 - **7m @ 28.6 g/t gold** from 62m



Indomitable Camp – Section E-E'



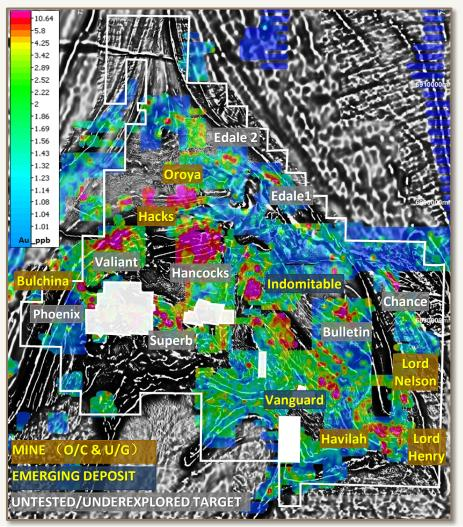


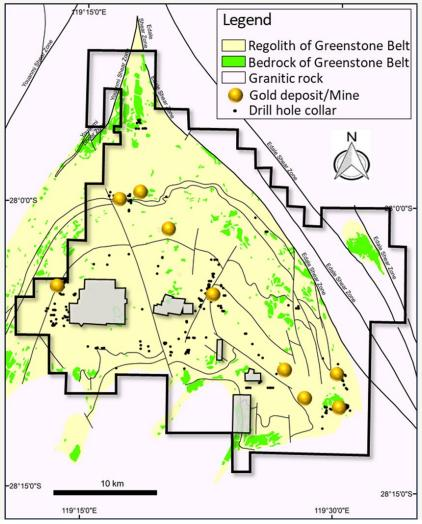
Multiple exploration targets

Historical drilling just scratched the surface...



Drill Holes >100 metres depth





Resource Estimate Sandstone Gold Project



Independent JORC 2012 Resource Estimate

Deposit	Category	Reporting cut-off (g/t Au)	Tonnage (kt)	Grade (g/t Au)	Contained Gold (oz)
Lord Henry	Indicated	0.8	1,200	1.6	65,000
TOTAL INDICATED			1,200	1.6	65,000
Lord Henry	Inferred	0.8	110	1.3	4,000
Lord Nelson	Inferred	0.8	980	2.2	68,000
Indomitable Camp Vanguard Camp	Inferred	0.3 - 0.5	2,580	1.5	124,000
Havilah & Ladybird	Inferred	0.5	510	1.8	29,000
TOTAL INFERRED			4,180	1.7	225,000
TOTAL INDICATED & INFERRED			5,380	1.7	290,000

For reporting purposes at a high level, totals have been rounded. Rounding may result in some slight discrepancies in totals reported.

There is a low level of geological confidence associated with Inferred Mineral Resources and there is no certainty that further exploration work will result in the conversion of all Inferred Mineral Resources to Indicated Mineral Resources.

All material assumptions and technical parameters underpinning the 2017, 2018 and 2019 JORC (2012) Mineral Resource estimates continue to apply and have not materially changed since last reported.



A WEST AUSTRALIAN ADVANCED GOLD EXPLORER IN AN HISTORIC GOLD BELT

REASONS TO INVEST

- World class gold district
- Growing 290,000oz gold resource
- Significant exploration potential
- Underexplored

- Excellent surrounding infrastructure
- Close proximity to operating mines and processing options
- Well funded and ongoing news flow





