

Arafura Resources

Nolans: A Source of High-Value Magnet Feed (NdPr) Rare Earths

Mines and Money New York May 2017



Disclaimer



Important Notice

This presentation has been prepared by Arafura Resources Limited (**Arafura Resources**). It is of a summary form only and therefore contains general background information which may not be complete. It should be read in conjunction with and full review made of Arafura Resources' disclosures and releases lodged with the Australian Securities Exchange (**ASX**) and available at www.asx.com.au.

This presentation contains certain statements which may constitute "forward-looking statements." Such statements are only expectations or beliefs and are subject to inherent risks and uncertainties which could cause actual values, results or performance achievements to differ materially from those expressed or implied in this presentation. No representation or warranty, express or implied is made by Arafura Resources that any forward-looking statement contained in this presentation will occur, be achieved or prove to be correct. You are cautioned against relying upon any forward-looking statement. Except for statutory liability which cannot be excluded, each of Arafura Resources and its related body corporates and their officers, employees and advisers expressly disclaims any responsibility for the accuracy or completeness of the material contained in this presentation and excludes all liability whatsoever (including in negligence) for any loss or damage which may be suffered by any person as a consequence of any information in this presentation or any error in it or omission from it. Arafura Resources accepts no responsibility to update any person regarding any inaccuracy, omission or change in information in this presentation or any other information made available to a person, nor any obligation to furnish the person with any further information.

This presentation does not constitute an offer of any securities in Arafura Resources, in any jurisdiction, nor an invitation to apply for such securities, in any jurisdiction. This presentation does not provide investment advice or financial product advice. You should obtain professional advice and carry out your own independent investigations and assessment of the information in this presentation (including any assumptions) before acting.

Information in this presentation which is attributed to a third-party source has not been checked or verified by Arafura Resources.

The information in this presentation that relates to Exploration Results or Mineral Resources is based on information compiled by Mr Kelvin Hussey BSc (Hons). Mr Hussey is a Member of the Australian Institute of Geoscientists and he has sufficient experience which is relevant to the style of mineralisation and type of deposit under consideration and to the activity which he is undertaking to qualify as a Competent Person as defined in the 2012 Edition of the "Australasian Code for Reporting of Exploration Results, Mineral Resources and Ore Reserves (The JORC Code)". Mr Hussey consents to the inclusion in this presentation of the matters based on his information in the form and context in which it appears.

Mr Hussey is a full-time employee of Arafura Resources.



Company Snapshot





- ▲ ASX listed company developing the **Nolans Rare Earths Project** in Australia
- ▲ Nolans 100% owned, **no debt**, uncomplicated ownership and capital structure
- ▲ Afforded **major project status** by Northern Territory and Australian governments
- Project approvals well advanced with no major risks identified
- ▲ Currently finalising project feasibility study ore to oxides
- ▲ Focus on **strong growth, high-value** magnet-feed rare earths (REs)
- △ Nolans will be **one of the world's largest** suppliers into this market

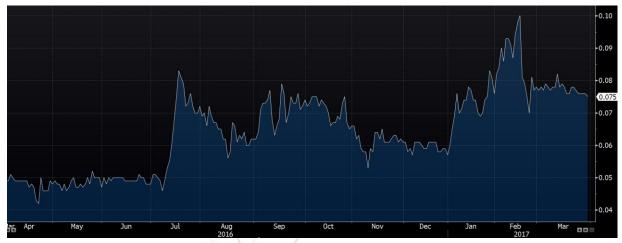




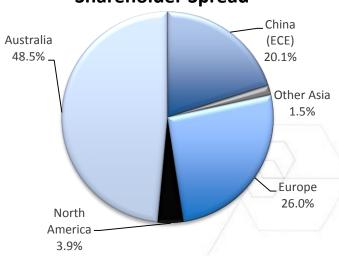


ASX Code	ARU	
1-Year Range	4.1 – 10.5 cents	
Market Cap 546.9m Shares @ 7.0c	A\$38.3 million*	
Cash at 31/03/17	A\$11.8 million	
SPP Cash Injection Post 31/03/17	A\$3.1 million	
Debt	Nil	

*Excludes 6.3m employee options @ 10.5c expiry September 2018



Shareholder Spread



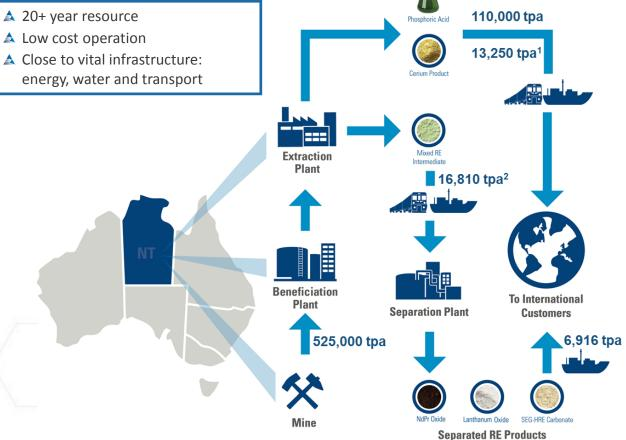
- ▲ East China Exploration & Development Bureau a SOE based in Nanjing
- ▲ Europe − JPM Nominees 23% mainly German private investors
- ▲ Approximately 7,000 retail investors
- ▲ Board & Management < 1%



Nolans – A Clear Path to Market



- ▲ Low cost operation



CAPEX: US\$680m³

OPEX: US\$6.23/kg TREO³

- ▲ Targeting RE offtake customers in:
 - 🛕 Japan
 - ▲ Germany
 - Korea
 - ▲ USA
- ▲ Phosphoric acid sales targeted for Asian region

- 1. Containing 7,096 tpa TREO
- 2. Containing 6,978 tpa TREO
- 3. Based on 14,000 tpa TREO production from 23 years of mining and processing Measured and Indicated Mineral Resources as per slide 14. CAPEX includes offshore Separation Plant. OPEX includes credits for phosphoric acid.



Marketing and Funding Strategy



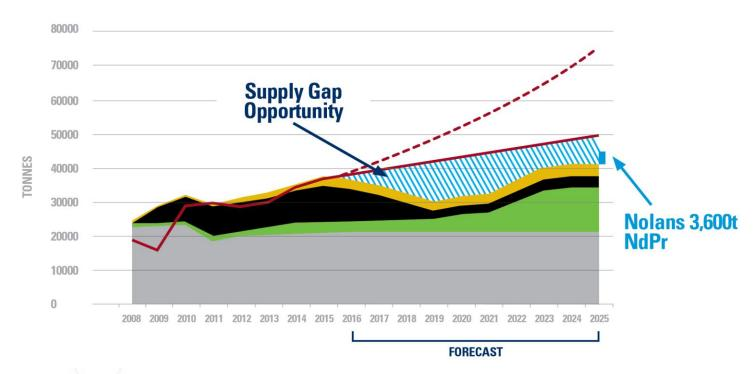


The NdPr Market Opportunity



NdPr Oxide Supply & Demand

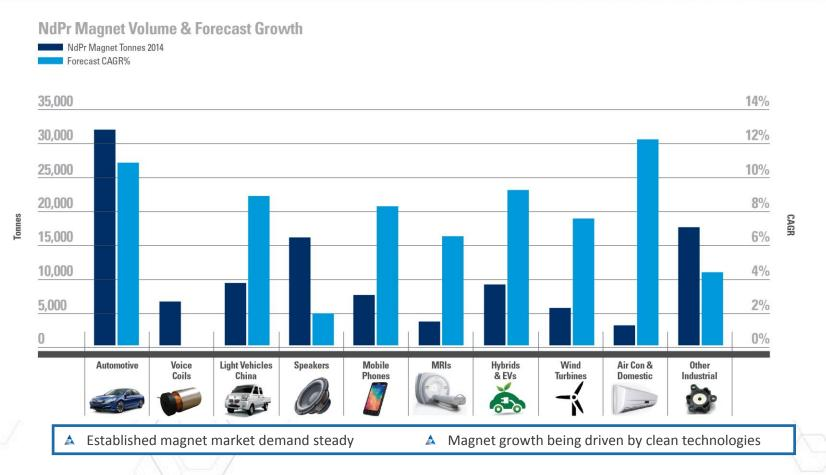






Established Markets Steady – Growth is in New Applications







ARAFURA

Source: Adamus Intelligence, Arnold Magnetic Technologies, Japanese industry participants, Roskill

Arafura's Marketing Strategy and Products





- **2017** focus is on cementing offtake alliances with strategic partners
- ▲ 95% of revenue to be derived from customers in Japan, Germany, Korea and the USA
- **Equity will remain primary source of funds in short term**
- Debt finance will be a significant enabler to attract project funding
- ▲ ECAs, MLAs and banks to be targeted, linked to offtake arrangements with customers in key markets and procurement opportunities for construction
- Tripartite approach leveraging the link to NdPr magnet production to secure appropriate finance

ECA

• JOGMEC / JBIC , Hermes / KFW, KORES / EXIM and others

Offtake

• Trading houses, NdPr magnet alloy manufactures and strategic end users

Funding

Banks aligned with targeted ECAs





Targets for 2017-18







Targets for 2017-18





To take advantage of the pending NdPr supply shortfall we will complete the following:

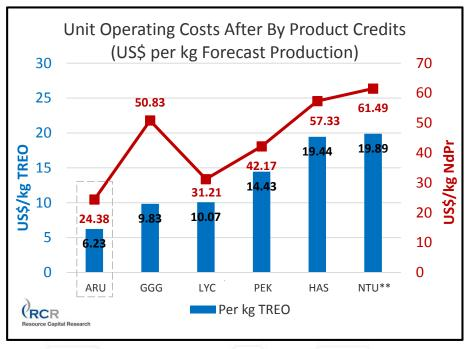
- ▲ Final piloting results to be reported throughout 2017
- ▲ Fast track where possible detailed design to Bankable Feasibility status
- △ Obtain **environmental approval** 2017
- ▲ Formalise offtake arrangements 2017
- △ Ongoing engagement with strategic partner(s) debt and equity
- ▲ Fund current operations through to Project Finance avoiding complex debt/equity or bond structures



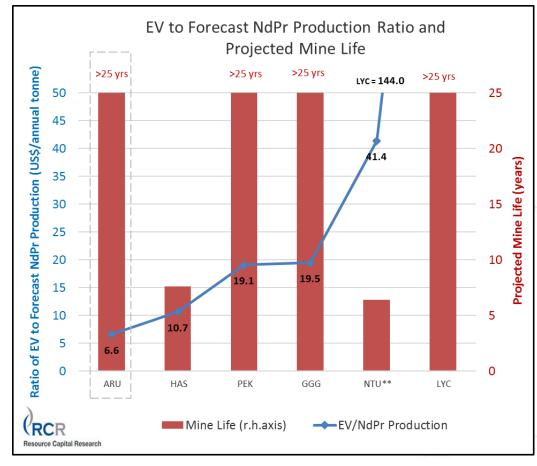


Value Proposition





Source: Resource Capital Research Pty Ltd (AFSL licence number 325340) Please refer to Appendix B on slide 15 for further information.







Contact:

Level 3, 263 Adelaide Terrace

Perth, WA, 6000. Australia.

T: +61 8 6210 7666

E: arafura@arultd.com



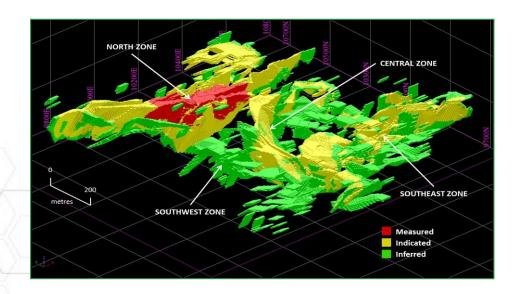






Resources	Tonnes (million)	Rare Earths TREO %	Tonnes TREO	Phosphate P ₂ O ₅ %	Uranium U₃O ₈ lb/t
Measured	4.9	3.2	158,000	13	0.54
Indicated	30	2.7	816,000	12	0.44
Inferred	21	2.3	489,000	10	0.36
TOTAL	56	2.6	1,462,000	12	0.42

1% TREO cut-off grade. Numbers may not compute exactly due to rounding. 1 lb/t $U_3O_8 = 0.0454\% U_3O_8$.









Key Assumptions

- Enterprise Value ("EV") is based on market capitalisation as at February 3 2017 less reported cash on hand, plus reported debt, as at December 31 2016.
- Exchange rate of AUD1 = USD 0.76.
- Forecast operating data for development projects based on published company reports and project updates.
- NTU is a heavy rare earth deposit with dysprosium ("Dy") being the
 dominant projected revenue stream. NTU** analysis is calculated using
 a Neodymium and Praseodymium Oxide ("NdPr") grade equivalent,
 calculated based on the NTU Dy grade, adjusted for a Dy/ NdPr price
 ratio of 4.77.
- Mine life is based on Measured and Indicated mineral resources
- PEK NdPr production adjusted to 75% of project production and HAS 91%, to reflect the relevant underlying project interest.
- LYC NdPr production based on annualised "ready for sale production volumes" and operating costs based on annualised operating, staff and administration costs reported in Q2, Q3 and Q4 of CY2016. LYC reported in these quarters that NdPr production is at 90 to 100% of "full design rates".
- "TRFO" = Total rare earth oxide

ASX-Listed Peer Group Companies

Code	Company Name	Project	Location	Project Interest (%)
ARU	Arafura Resources Ltd	Nolans	NT	100
HAS	Hastings Technology Metals Ltd	Yangibana	WA	91%
PEK	Peak Resources Ltd	Ngualla	Tanzania	75%
GGG	Greenland Minerals and Energy Ltd	Kvanefjeld	Greenland	100%
NTU	Northern Minerals Limited	Browns Range	WA	100%
LYC	Lynas Corporation Limited	Mt Weld	WA & Malaysia	100%

