

#### **Arafura Resources Limited**

Up and coming supplier of NdPr to permanent magnets used in the growing clean energy industry

#### Disclaimer



#### **Important Notice**

This presentation has been prepared by Arafura Resources Limited (**Arafura Resources**). It is of a summary form only and therefore contains general background information which may not be complete. It should be read in conjunction with and full review made of Arafura Resources' disclosures and releases lodged with the Australian Securities Exchange (**ASX**) and available at <a href="https://www.asx.com.au">www.asx.com.au</a>.

This presentation contains certain statements which may constitute "forward-looking statements." Such statements are only expectations or beliefs and are subject to inherent risks and uncertainties which could cause actual values, results or performance achievements to differ materially from those expressed or implied in this presentation. No representation or warranty, express or implied is made by Arafura Resources that any forward-looking statement contained in this presentation will occur, be achieved or prove to be correct. You are cautioned against relying upon any forward-looking statement. Except for statutory liability which cannot be excluded, each of Arafura Resources and its related body corporates and their officers, employees and advisers expressly disclaims any responsibility for the accuracy or completeness of the material contained in this presentation and excludes all liability whatsoever (including in negligence) for any loss or damage which may be suffered by any person as a consequence of any information in this presentation or any error in it or omission from it. Arafura Resources accepts no responsibility to update any person regarding any inaccuracy, omission or change in information in this presentation or any other information made available to a person, nor any obligation to furnish the person with any further information.

This presentation does not constitute an offer of any securities in Arafura Resources, in any jurisdiction, nor an invitation to apply for such securities, in any jurisdiction. This presentation does not provide investment advice or financial product advice. You should obtain professional advice and carry out your own independent investigations and assessment of the information in this presentation (including any assumptions) before acting.

Information in this presentation which is attributed to a third-party source has not been checked or verified by Arafura Resources.

The information in this presentation that relates to Exploration Results or Mineral Resources is based on information compiled by Mr Kelvin Hussey BSc (Hons). Mr Hussey is a Member of the Australian Institute of Geoscientists and he has sufficient experience which is relevant to the style of mineralisation and type of deposit under consideration and to the activity which he is undertaking to qualify as a Competent Person as defined in the 2012 Edition of the "Australasian Code for Reporting of Exploration Results, Mineral Resources and Ore Reserves (The JORC Code)". Mr Hussey consents to the inclusion in this presentation of the matters based on his information in the form and context in which it appears.

Mr Hussey is a full-time employee of Arafura Resources.

### Investment Highlights & Capital Structure



- Nolans Project in the Northern Territory, low geopolitical risk,
   30+ year mining and chemical processing operation
- One of the largest and richest deposits of Neodymium-Praseodymium (NdPr) in the world.
- Forecast operating costs are in the lowest quartile
- Capability of meeting 5-10% of global demand for NdPr
- Afforded major project status by NT and Australian governments
- Nolans is in advanced feasibility and environmental assessment
- Final Investment Decision targeted end 2018



ASX Code	ARU
Share Price (31-Dec-17)	A\$0.099
Issued Shares	604.6m
Market Cap	A\$59.9m
Cash (31-Dec-17)	A\$12.7m
Debt	Nil

Top 5 Shareholders			
JP Morgan Nominees	20.47%		
ECE Nolans Investment Co	19.05%		
HSBC Custody Nominees	2.59%		
Citicorp Nominees	2.31%		
BNP Paribas Nominees	0.85%		

4

# NdPr Market Update

#### Overview



#### **Secure Supplier of NdPr to Permanent Magnets Used in Clean Energy**

- NdPr is a key component in the manufacture of high-strength NdFeB permanent magnets used in electric vehicles (EVs), wind turbines, portable electronic devices, and many industrial applications
- EVs use an additional 1 kg of NdPr per electric motor over a standard vehicle's use of 0.7 kg
- NdPr accounts for 26.4% of Nolans rare earths composition by volume and 85% by value
- China has generally controlled the production of NdPr but recently analysts are forecasting for China to become a net importer
- Structural changes are being implemented in China to weed out illegal operators, close unsustainable operations, and push bigger players to consolidate


## NdPr Snapshot – Clean Energy Applications



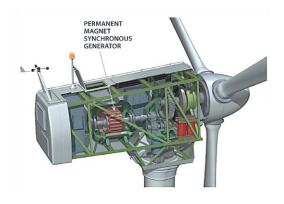
#### Electric Vehicle (EV) Drivetrain: 1 kg of NdPr



EVs: 41 million by 2040 each containing 1.7 kg of NdPr



#### Wind Turbines: Up to 150 kg of NdPr per MW



#### Permanent magnet synchronous motors (PMSM):

Dominant drive train technology for EVs. Recent announcements include:

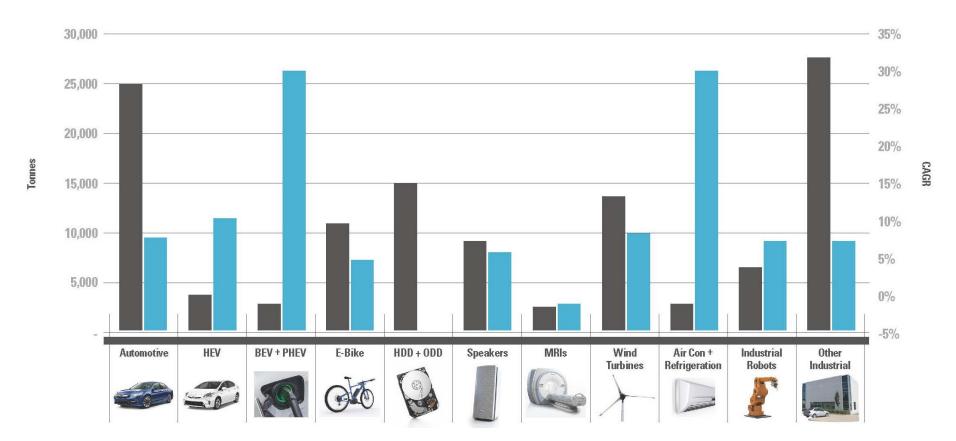
- Tesla moving to PMSM for mass produced Model 3
- Toyota to sell more than 10 EV models in 2020s and have EV versions of every Toyota and Lexus model by 2025 (Dec 2017)
- Ford increasing planned investment in EVs from US\$4.5 billion to US\$11 billion by 2022 and to introduce 16 EVs and 23 hybrid and plug-in hybrid models (Jan 2018)

## **Established Markets & Growing Applications**



NdPr Magnet Volume & Forecast Growth

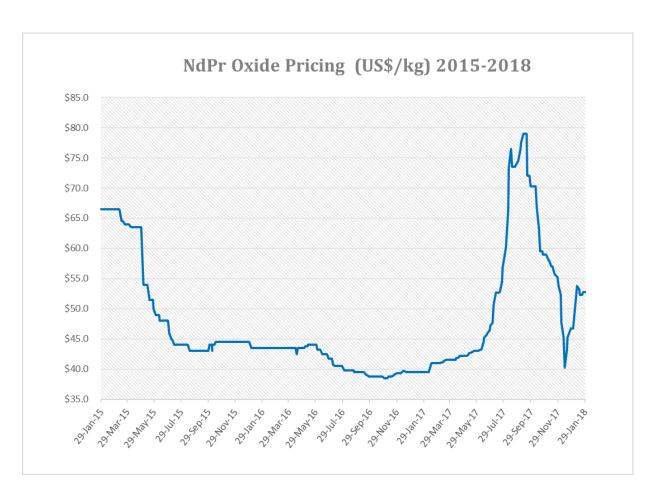




Source: Adamas Intelligence, Arnold Magnetic Technologies, Japanese industry participants, Roskill

## NdPr Price – Supply & Environmental Reform





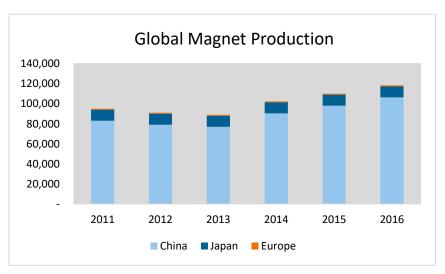
- Removal of RE export tariffs and quotas
- Enforced closure of illegal and unsustainable mines and smelting impacted NdPr price in 2017
- China "big 6" consolidation creates a more sophisticated supply chain
- China rehabilitation costs yet to be realised
- Emerging demand for NdFeB magnets may also impact demand-supply balance

Source: Independent price reporting agency

# Emerging Demand Dynamic – China 2025 Strategy



- Steady increases in global magnet production 2014 to 2016, NdPr price movement indicates continued growth for 2017
- China's domestic consumption will increase as it pursues clean energy objectives and global leadership in EV manufacture
- To maintain magnet production growth China will require increased volumes of NdPr raw materials, which conflicts with currently constrained feedstock for local NdPr production
- By 2025 at current growth rates China will become an net importer of NdPr who will supply this?





Source: ACREI, Argus Metals and industry sources

#### Non-China Supply Peer Comparison



- Non-China NdPr supply will be constrained by the sector's historical inability to attract capital
- Nolans is one of the world's largest and more advanced undeveloped NdPr projects which provides investors with a compelling investment opportunity in a low-risk jurisdiction
- Nolans has the potential to provide meaningful NdPr production in the lowest cost quartile due to its
   NdPr enrichment, and advanced project development status

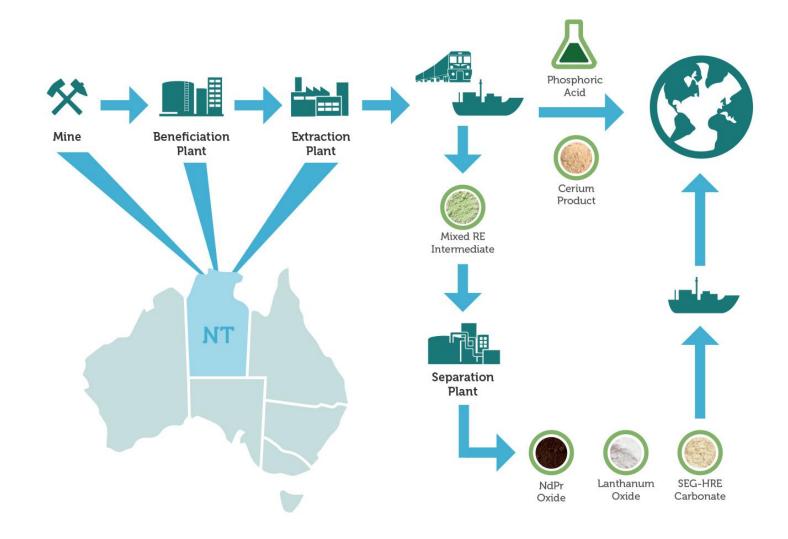
Asset	Nolans	Mount Weld/LAMP	Yangibana	Ngualla	Kvanefjeld
Owner	Arafura Resources	Lynas Corporation	Hastings Technology Metals	Peak Resources	Greenland Minerals and Energy
Country	Australia	Australia / Malaysia	Australia	Tanzania	Greenland
Status	Development	Production	Development	Development	Development
Contained NdPr (kt)	255	242	44	210	907
NdPr "enrichment" (%)	26.4%	23.3%	32.3%	21.2%	17.7%
Annual NdPr Production (kt)	3.6	5.2	2.8	2.8	5.3
OPEX (US\$/kg NdPr)	\$34.72	\$31.93	\$39.90	\$32.24	\$63.20
OPEX (US\$/kg NdPr) - after by-product credits	\$24.40	\$31.93	\$39.90	\$32.24	\$50.80

Source: Resource Capital Research Pty Ltd (AFSL 325340). See Appendix B for notes and assumptions used in the preparation of the Peer Comparison.

# Nolans Project

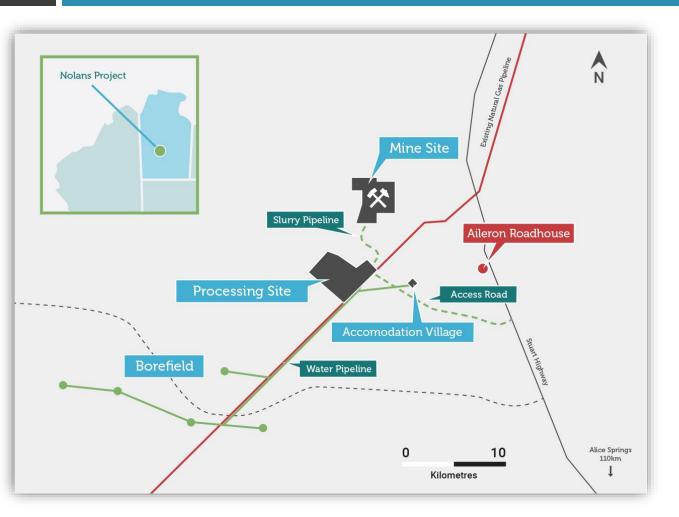
# **Project Configuration**





### Close To Key Infrastructure





- Stuart Hwy 10 km east
- Alice Springs railyard,
   airport and other services –
   135 km south
- Amadeus gas pipeline adjacent to processing site
- Water supply **30 km south**
- Tailings and process wastes remain at site

### **Environmental Assessment Nearing Completion**





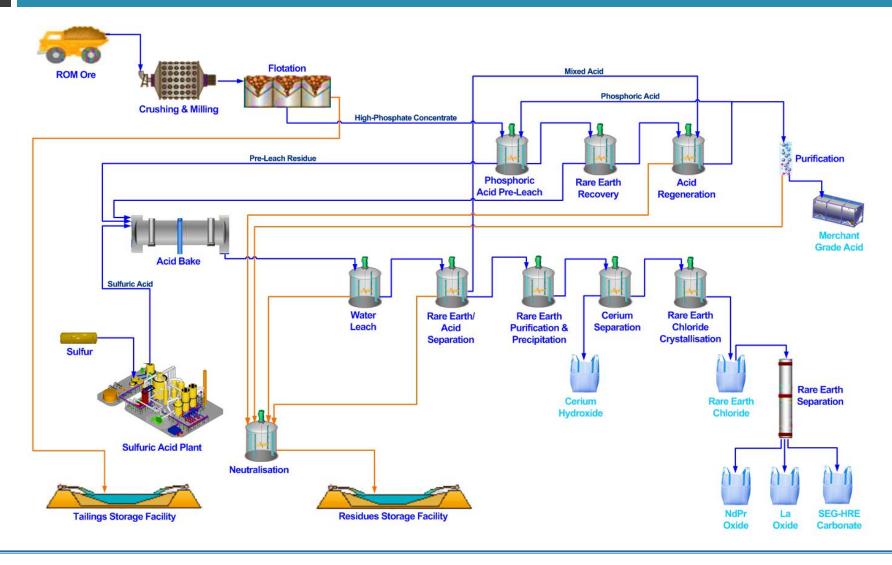
NT Environment Protection Authority (EPA) Recommends Environmental Approval
"The NT EPA considers that ..... the Project can be managed in a manner that .....
avoids significant or unacceptable environmental impacts and risks."



Source: NT EPA Assessment Report 84, December 2017

### **Project Flowsheet**





### Pilot Scale Work Completed In 2017







**Bulk Pre-Leach Pilot Plant** 



**High-Phosphate Concentrate** >82% NdPr & >90% P<sub>2</sub>O<sub>5</sub> Recovery



**Rare Earth & Phosphoric Acid Products** 3% TREO Loss to Waste Gypsum

**Phosphoric Acid Regeneration Circuit** 



NdPr-Rich Pre-Leach Residue

### Remaining Piloting Activities 2018



#### **Acid Bake Phase 4 Commenced**





**Baked Mixture Feeding** 







**Cooled Sulfated Product** 

**PLR and Acid Mixing** 



**Water Leach Liquor** 

**Rare Earth Purification and Precipitation** 

**Rare Earth Dissolution and Crystallisation** 

PHASE 5

PHASE 6

#### **Project Metrics**



- Ultra competitive operating costs
   US\$6.23/kg TREO or US\$24.38/kg NdPr
   oxide lowest amongst peers
- Phosphoric acid recovered to reduce commodity risk
- High rare earths recovery
- NdPr price as at 30/01/18 U\$\$52.75

Refer Arafura ASX release 7 June 2017 for additional and qualifying information on the Mineral Resources that underpin the production target and provides the material assumptions on which the production target is based

The Company confirms that all material assumptions underpinning the forecast financial information derived from its 14,000 tpa TREO production target and the production target itself, continue to apply and have not materially changed since the 7 June 2017 ASX release

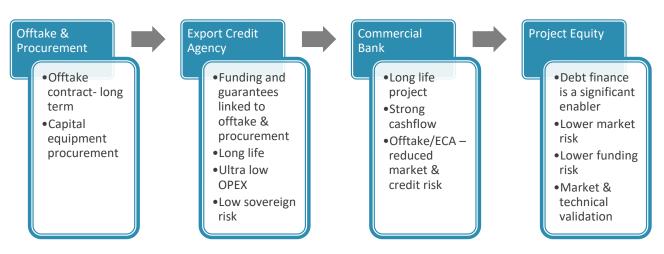
Based on 14,000 tpa TREO production processing Measured and Indicated Mineral Resources as per Appendix A

Mining & Processing			
ROM feed (tpa)		525,000	
Mine life (years)		30+	
Recovery (ROM to final product)	Total RE	76%	
	NdPr	75%	
	La	75%	
	SEG-HRE	68%	
Production			
TREO equivalent (tpa)	14,000		
NdPr oxide (tpa)		3,600	
La oxide (tpa)		2,660	
SEG-HRE carbonate (tpa T	660		
Phosphoric Acid (tpa MGA	110,000		
Financial			
Capital cost (US\$m)	\$680		
Operating cost (US\$m pa)	\$125		
Operating cost (US\$/ kg TI	\$8.89		
Operating cost (US\$/ kg TI	\$6.23		
Operating cost (US\$/ kg N	\$24.38		

#### **Project Funding Strategy**



- Advancement of environmental approval critical enabler for engagement with offtakers, financiers & Export Credit Agencies (ECA)
- ECAs are key to providing government-backed funding and guarantees, leveraged against the strategic link to NdFeB magnet production
- ECA funding linked to offtake arrangements, capital equipment supply and construction
- ECA-linked project finance is a catalyst to attract equity at corporate and/or project level



# Piloting & Final Feasibility



Final Piloting

1) Beneficiation

2) Phosphate Extraction

3) Bulk Pre-Leach

4) Acid Bake

5 & 6) Rare Earth Extraction

7) Rare Earth Separation

Definition Stage Engineering

Final Investment Decision

#### **2018 Targets include:**

- Finalising flowsheet piloting
- Securing environmental approvals
- Advancing NdPr offtake arrangements
- Completing the DFS and definition stage engineering
- Engaging with strategic partners for capital equipment procurement and project funding

### Summary



**Attribute Arafura** High-growth and high-value NdFeB permanent magnet focus NdPr production planned to coincide with projected supply gap **Lowest production cost** to remain competitive in a cyclical downturn Located in a jurisdiction with low geopolitical risk and with strategic support Long-life, low-risk resource with planned output that supports >30 years of production Close to vital transport, energy and water infrastructure Regulatory approvals well advanced, including all-important environmental Dedicated team that has developed an efficient, high-recovery flowsheet now in final piloting phase



#### Contact:

Level 3, 263 Adelaide Terrace Perth, WA, 6000, Australia

T: +61 8 6210 7666

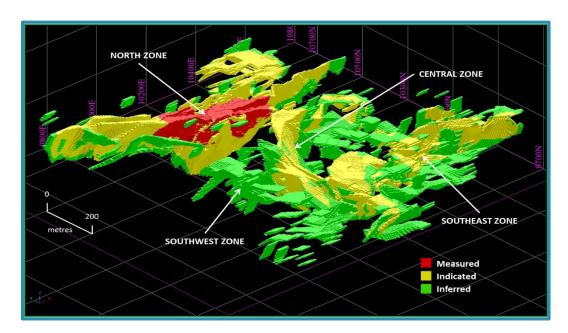
E: arafura@arultd.com

# Appendix A: Mineral Resources



RESOURCES	TONNES M	RARE EARTHS TREO %	PHOSPHATE P <sub>2</sub> O <sub>5</sub> %	NdPr ENRICHMENT %
Measured	4.9	3.2	13	26.1
Indicated	30	2.7	12	26.4
Inferred	21	2.3	10	26.5
TOTAL	56	2.6	11	26.4

1% TREO cut-off grade. Numbers may not compute exactly due to rounding. "NdPr enrichment" is the proportion of TREO comprising  $Nd_2O_3$  and  $Pr_6O_{11}$ .



#### Appendix B: Peer Comparison



Notes and assumptions used in the preparation of the Peer Comparison

- Exchange rate of AUD1 = USD 0.795.
- Forecast operating data for development projects based on published company reports and project updates. ARU operating expense includes provision for staff and administration costs.
- NdPr "enrichment" (%) is based on published company reports and project updates for rare earth element distribution for mineral resources or reserves where applicable.
- Contained NdPr (kt) is based on reserves or Measured and Indicated mineral resources where no reserves quoted.
- Contained NdPr (kt) and Annual NdPr Production (kt) is presented on a project basis. NdPr production has not been adjusted to reflect the relevant underlying project interest for PEK (75%) and HAS (91%).
- LYC Annual NdPr Production (kt) is based on total reported "ready for sale production volumes" for the year ending 30 June 2017.
   Operating costs are based on total operating costs, staff and administration cashflows reported for the 12 month period ending 30 June 2017. Operating cashflows have been converted at an average exchange rate of AUD1= USD 0.755 for that year.

#### **ASX-Listed Peer Group Companies**

Code	Company Name	Project	Location	Project Interest
ARU	Arafura Resources Ltd	Nolans	NT	100%
LYC	Lynas Corporation Ltd	Mt Weld/LAMP	WA & Malaysia	100%
HAS	Hastings Technology Metals Ltd	Yangibana	WA	91%
PEK	Peak Resources Ltd	Ngualla	Tanzania	75%
GGG	Greenland Minerals and Energy Ltd	Kvanefjeld	Greenland	100%

Source: Resource Capital Research Pty Ltd (AFSL 325340) report dated 19 October 2017