Gryphon Capital Income Trust (ASX:GCI)

Investment Update as at 31 July 2020

Investment Objective



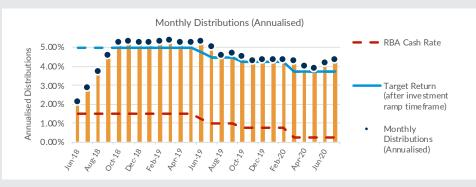
GCI continues to generate attractive and sustainable monthly income with highest risk adjusted returns through investments in a defensive asset class with a track record of low capital price volatility and capital preservation.

Investment Highlights

Income ¹	Sustainable monthly cash income. Current 12-month distribution yield at 4.35% (net).
Large, institutional fixed income market	Australian ABS market >A\$110 billion is double the size of the corporate bond market
Security, capital preservation	Defensive asset class with a track record of low capital price volatility No investor has ever lost a \$ of principal investing in Australian Prime RMBS
Portfolio diversification	Allows retail and SMSF investors to access a fixed income asset class that generally has only been available to institutional investors
Investment Manager	Exposure to a specialist investment manager with a proven track record of investment outperformance

Distribution

GCI announced a 0.72 cents per unit distribution for the month of July, generating a distribution yield for the 12 months to July 2020 of 4.35% (net)¹.



Fund Performance as at 31 July 2020

	1 Mth	3 Mth	6 Mth	1 Yr	Incep (Ann) ²
Net Return (%)	0.36	1.08	1.33	3.72	4.49
RBA Cash Rate (%)	0.02	0.06	0.18	0.60	1.07
Net Excess Return (%)	0.34	1.01	1.15	3.10	3.38
Distribution ¹ (%)	0.36	1.03	2.06	4.35	4.52
Distribution (¢/unit)	0.72	2.04	4.08	8.53	8.86

¹ Actual distribution as % of NTA, assuming distribution reinvestment.

 $^{\rm 2}$ Inception date - 21 May 2018

Note: Past performance is not a reliable indicator of future performance.



Gryphon Capital Investments Pty Ltd ("Gryphon") is a specialist fixed income manager with significant experience in the Australian and International fixed income markets. Gryphon manages individual segregated accounts on behalf of institutional investors and GCI on behalf of wholesale and retail investors seeking opportunities in fixed income credit markets including RMBS and ABS. Gryphon currently manages funds in excess of \$2.1 billion.

SNAPSHOT

ASX Code	GCI
IPO Date	25 May 2018
Asset	Fixed Income,
	floating rate
Market Cap	\$387.5m
ASX Price	\$1.88
NTA/Unit	\$411.0m/\$1.99
Investment	
Management Fee ³	0.72%
Performance Fee	None
Distributions	Monthly
Unit Pricing	Daily
³ Includes GST, net of reduc	ed input tax credits

Includes GST, net of reduced input tax credit

CHARACTERISTICS

4.35%
0.25% pa.
0.04 years
2.00 years
91
114,870

⁴ Actual distribution for the 12 months to 31 July, as a % of NTA, assuming distribution reinvestment.

RESEARCH



WEBSITE

Recommende

www.gcapinvest.com/gcit/overview



continued overleaf

Gryphon Capital Income Trust (Asx:gci)

Investment Update as at 31 July 2020

Market and GCI Investment Activity

July saw four new primary RMBS transactions totalling \$3.4 billion; three Prime RMBS transactions and one \$1 billion Non-Conforming RMBS. Additionally, there was a single \$300 million Auto ABS transaction. From a portfolio positioning perspective, Gryphon has been increasing its portfolio weighting to Prime RMBS transactions with no loans experiencing COVID hardship and continued doing so in July by participating in one of the Prime RMBS transactions.

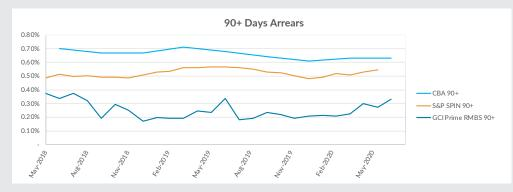
A not unexpected development in the market has been the breadth of investor support for these new issues despite the backdrop of "second wave" and lockdowns in Victoria. The global search for yield in the bond markets overlayed with the strong relative value offered by Australian RMBS has attracted new international investors with deep pockets. This strong international investor demand allowed a Non-Conforming transaction with mid-teen COVID impacted borrowers to upsize the transaction from \$500 Million to \$1 billion.

This investor demand is driven by unprecedented global monetary and fiscal stimulus programs with the consensus not "betting against the Fed".

Despite many newspaper headlines forecasting doom around the performance of COVID hardship borrowers, Gryphon continues to be cautious but constructive about future performance particularly when we analyse in a granular manner the protections available to RMBS bondholders.

Borrower arrears not increasing ... yet

Recent major bank results confirm a trend we see in the GCI portfolio, that since March the proportion of borrowers not paying their home loan repayments (90+ days in arrears) has not increased significantly (see charts below).



That the number of borrowers in serious arrears (often referred to as non-performing loans) hasn't increased since March is not surprising as one would expect that any borrower who has experienced an income shock since the onset of COVID would have requested "COVID hardship" from their lender. Approximately 1 in 10 home loan borrowers from the major banks have requested "COVID Hardship". These borrowers are not required to make their mortgage payments for between 3–6 months although interest is still capitalised to their loan balance. In addition to the unprecedented monetary and fiscal stimulus programs, the banking regulator "APRA" has also provided support to the banking system by effectively "stopping the clock" on borrowers who have sought COVID loan repayment deferral arrangements — these borrowers are not being classified as being in arrears even though they are not making loan repayments. The performance of these "COVID hardship" borrowers is a focus for all lenders, banks and non-banks alike.

Gryphon receives loan level data on every RMBS investment, with COVID impacted borrowers flagged enabling us to perform granular stress testing on the higher risk borrowers. From the peak, approximately 6% of the COVID impacted borrowers have cured, with borrowers recommencing their loan repayments. While Gryphon is modelling an assumed increase in arrears once these borrowers' deferral arrangements cease in Q1 2021 and beyond, our focus is on whether these higher expected arrears ultimately roll into defaults and losses and if so, how much these expected losses eat into the large bondholders' protections.

continued overleaf...

PARTIES

Responsible Entity

One Managed Investment Funds Limited ACN 117 400 987 AFSL 297042

Manager

Gryphon Capital Investments Pty Ltd ACN 167 850 535 AFSL 454552

AVAILABLE PLATFORMS INCLUDE:

Asgard	BT Panorama
BT Super Wrap	BT Wrap
First Wrap	HUB24
Macquarie Wrap MLC	Mason Stevens Navigator
Netwealth	North

FURTHER INFORMATION AND ENQUIRIES

Gryphon Capital Income Trust www.gcapinvest.com/gcit/overview

General Email info@gcapinvest.com

Boardroom (Unit Registry) Phone 1300 737 760

Email enquiries@boardroomlimited.com.au



CAPITAL INCOME TRUST

Gryphon Capital Income Trust (ASX:GCI)

Investment Update as at 31 July 2020

Laser focus on COVID hardship borrowers ...

There are several common traits among all lenders who are managing COVID impacted borrowers including, among others:

- Risk scoring of every impacted borrower with a priority made to the "higher risk" borrowers
- Risk scoring methodologies vary between lenders but some common attributes include dynamic loan to value (LVR), employment sector, previous arrears and payments in advance or offset balances
- Where possible, lenders want borrowers in serious arrears to remain in their home and will incentivise them to start making payments some lenders including major banks are offering borrowers the option to convert their mortgage payments to interest-only (historically low interest rates) for a short period (i.e. 1 year)

Gryphon receives loan level data each month with a COVID flag for borrowers who are on hardship or arrangement. In the GCI investment portfolio, about 6.2% of mortgage borrowers have been granted COVID hardship compared to over 10% for the major banks. While this may demonstrate the quality of portfolio holdings, Gryphon conducts granular analysis into the likely loss for any of these borrowers who may default.

Granular modelling to forecast potential loss and bondholder protections against any loss ...

For the COVID hardship borrowers in the GCI portfolio, the average loan balance is approx. \$570K with a weighted average indexed LVR of 65% meaning on average the borrower has greater than \$300K equity in their home — this equity in the home is the first (of four) protections against loss for bondholders. Gryphon uses averages to simplify the explanation of bondholder protections but in practice our stress testing uses individual loan level data to more accurately forecast loss (not averages). Gryphon isolates high risk loans using this loan level data, stratifying borrowers by attributes including, LVR, arrears, if the loan has Lenders Mortgage Insurance, large loan, self-employed, interest only, dwelling type (i.e. house or unit), geographic region (i.e. non-metro, inner-city) among others. Rather than work in averages and top down, this granular bottom up stress testing enables us to accurately forecast the most high-risk loans where future losses may arise.

As an example of the "higher risk loans" bucket for Prime loans experiencing "COVID hardship", less than 1% is exposed to LVR > 80% with no lender mortgage insurance. Fortunately, there are additional protections against loss if any of these loans roll into default including excess spread in the transactions and bond subordination.

RBA research "Determinants of Mortgage Defaults", July 2020

The most recent research released by the RBA in July 2020¹ provides an interesting insight into the potential performance for the borrowers impacted by COVID. The RBA research concludes that for a home loan borrower in Australia to default it requires both an inability to repay the loan, and (importantly) the home loan to also be in negative equity. Gryphon has adopted these conclusions as another stress test to all of our exposures. The GCI portfolio has a very small number of loans in negative equity (158 loans or approximately 0.1% of the portfolio) and only 19 of which have been impacted by COVID. None are in arrears and of the COVID impacted loans two-thirds have the benefit of mortgage insurance. Again, the ability to monitor house prices and therefore measure current LVRs confidently, requires access to individual loan level data with full post codes to correctly apply regional house price indices.

Gryphon granular stress testing provides confidence in GCI's portfolio's robustness

Using loan level data, on a monthly basis Gryphon is stress testing, isolating higher risk loans in negative equity, recalculating expected losses and bondholder protections; we continue to be very confident in the portfolio positioning being able to continue to deliver sustainable monthly income with a strong focus on capital preservation. All this work confirms the defensive nature of RMBS in the COVID-19 environment.

¹ The Determinants of Mortgage Default in Australia – Evidence for the Double-trigger Hypothesis, Economic Research Department, RBA, July 2020

continued overleaf...



Responsible Entity

One Managed Investment Funds Limited ACN 117 400 987 AFSL 297042

Manager

Gryphon Capital Investments Pty Ltd ACN 167 850 535 AFSL 454552

AVAILABLE PLATFORMS INCLUDE:

Asgard	BT Panorama
BT Super Wrap	BT Wrap
First Wrap	HUB24
Macquarie Wrap MLC	Mason Stevens Navigator
Netwealth	North

FURTHER INFORMATION AND ENQUIRIES

Gryphon Capital Income Trust www.gcapinvest.com/gcit/overview

General Email info@gcapinvest.com

Boardroom (Unit Registry) Phone 1300 737 760 Email enquiries@boardroomlimited.com.au



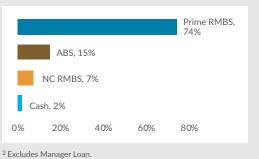
Gryphon Capital Income Trust (ASX:GCI)



Investment Update as at 31 July 2020

Portfolio Construction¹







Portfolio Underlying Residential Mortgage Loan Statistics³

	Total	Prime	Non-conforming ⁴
No. of Underlying Loans	114,870	107,410	7,460
Weighted Average Underlying Loan Balance	\$475,363	\$463,440	\$604,956
Weighted Average LVR	65%	65%	69%
Weighted Average Seasoning	30 months	30 months	27 months
Weighted Average Interest Rate	3.67%	3.54%	5.06%
Owner Occupied	65%	65%	67%
Interest Only	24%	24%	24%
90+ Days in Arrears as % of Loans	0.41%	0.35%	1.02%
% Loans > \$1.5m Balance	0.89%	0.74%	2.58%

³ Please note that although the values in this Investment Report are accurate portfolio statistics, the return and performance of actual credit instruments invested in are assessed individually.

⁴ Non-conforming loans are residential mortgage loans that would not typically qualify for a loan from a traditional prime lender and are generally not eligible to be covered by LMI. Borrowers may not qualify due to past credit events, non-standard income (self employed) or large loan size.

ABS Sector Allocation

Sub sector	%	А	BBB	BB	В
ABS SME	14.6%	3.0%	6.1%	4.0%	1.5%

SME Portfolio Underlying Mortgage Loan Statistics⁵

No. of Underlying Loans	4,245	Borrower Type
Weighted Average Underlying Loan Balance	\$476.817	SMSF 74.4%
	+ ,	Company 13.3%
Weighted Average LVR	58.7%	Individual 12.4%
% > 80% LVR	0.20%	
Weighted Average Borrowers' Equity	\$335.952	Property Type
	. ,	Residential 36.4%
90+ Days in Arrears as % of Loans	0.19%	Commercial 62.6%
% > \$1.5m Current Balance	1.20%	Mixed 1.0%

⁵ Please note that although the values in this Investment Report are accurate portfolio statistics, the return and performance of actual credit instruments invested in are assessed individually.

PARTIES

¹ As at 31 July 2020.

Responsible Entity

One Managed Investment Funds Limited ACN 117 400 987 AFSL 297042

Manager

Gryphon Capital Investments Pty Ltd ACN 167 850 535 AFSL 454552

AVAILABLE PLATFORMS INCLUDE:

Asgard	BT Panorama
BT Super Wrap	BT Wrap
First Wrap	HUB24
Macquarie Wrap MLC	Mason Stevens Navigator
Netwealth	North

FURTHER INFORMATION AND ENQUIRIES

Gryphon Capital Income Trust www.gcapinvest.com/gcit/overview

General Email info@gcapinvest.com

Boardroom (Unit Registry)

Phone 1300 737 760 Email enquiries@boardroomlimited.com.au Investment Update as at 31 July 2020



ASX release date: 17 August 2020 Authorised for release by One Managed Investment Funds Limited, the responsible entity of Gryphon Capital Income Trust.

One Managed Investment Funds Limited (ABN 47 117 400 987) (AFSL 297042) (OMIFL) is the responsible entity of the Gryphon Capital Income Trust (ARSN 623 308 850 ("Fund"). Information contained in this document was prepared by Gryphon Capital Investments Pty Ltd (ACN 167 850 535) (Gryphon). While neither OMIFL nor Gryphon has any reason to believe the information is inaccurate, the truth or accuracy of the information cannot be warranted or guaranteed. Before making any decision regarding the Fund, investors and potential investors should consider the Product Disclosure Statement (PDS) and other continuous disclosures available on the Australian Securities Exchange ("ASX") website (Disclosure Material). The Disclosure Material contains important information about investing in the Fund and it is important investors obtain and read the Disclosure Material before making a decision about whether to acquire, continue to hold or dispose of units in the Fund. This document contains general information only and is not intended to be financial product advice. It does not take into account any person's (or class of persons') investment objectives, financial situation or particular needs, and should not be used as the basis for making investment, financial or other decisions. Investors should also consult a licensed financial adviser before making an investment decision in relation to the Fund. This document may contain forward-looking statements based on current expectations, estimates, and projections about the Fund's business and the industry in which the Fund invests. Readers are cautioned not to place undue reliance on these forward-looking statements. Neither OMIFL nor Gryphon undertakes any obligation to revise any such forward-looking statements to reflect events and circumstances after the date of this publication. Past performance is not indicative of future performance. Neither OMIFL or Gryphon nor any other person associated with the Fund guarantees or warants the future performance of the Fund, the return on an

