

INVESTOR Presentation

RIU Explorers Conference Esplanade Hotel Fremantle, 15-17 February 2022



IMPORTANT NOTICE AND DISCLAIMER

No New Information or Data

This presentation contains references to exploration results and Resource estimates, all of which have been cross referenced to previous market announcements made by the Company. The Company confirms that it is not aware of any new information or data that materially affects the information included in the relevant market announcements and, in the case of estimates of Mineral Resources, that all material assumptions and technical parameters underpinning the estimates in the relevant market announcement continue to apply and have not materially changed.

Forward Looking Statements

This presentation may contain certain "forward-looking statements" which may not have been based solely on historical facts, but rather may be based on the Company's current expectations about future events and results. Where the Company expresses or implies an expectation or belief as to future events or results, such expectation or belief is expressed in good faith and believed to have a reasonable basis. However, forward looking statements are subject to risks, uncertainties, assumptions and other factors, which could cause actual results to differ materially from future results expressed, projected or implied by such forward-looking statements. Such risks include, but are not limited to metals price volatility, currency fluctuations, as well as political and operational risks and governmental regulation and judicial outcomes.



A COMPELLING INVESTMENT OPPORTUNITY

+1Moz

+1Moz historical production from the licences through the Gidgee mill (mining ceased in 2005 @ A\$560/oz)

1.36Moz

Current 18.6Mt @ 2.3g/t Au* Mineral Resource on granted mining leases

668km²

Dominant tenement holding over most prospective parts of the Gum Creek Greenstone Belt SE of Meekatharra

48 targets

Extensive brownfields and greenfields exploration targets along 80km of continuous strike

40 mines

37 historic open pit and 3 underground gold mines all with the potential to add gold resources

Infrastructure

Significant existing infrastructure: mine camp, tailings dam, air strip, haul road network and 600Ktpa plant



CORPORATE SNAPSHOT

12 MONTH SHARE PRICE



| ASX code | HRN |
|--------------------------|---------------|
| Share price (11/02/2022) | \$0.435c |
| Shares on issue | 106.7M |
| Market capitalisation | \$46.4M |
| Cash (31/12/2022) | \$1.2M* |
| Enterprise Value | \$45.2M |
| Major shareholder | ASX:ZER 70.2% |

BOARD OF DIRECTORS

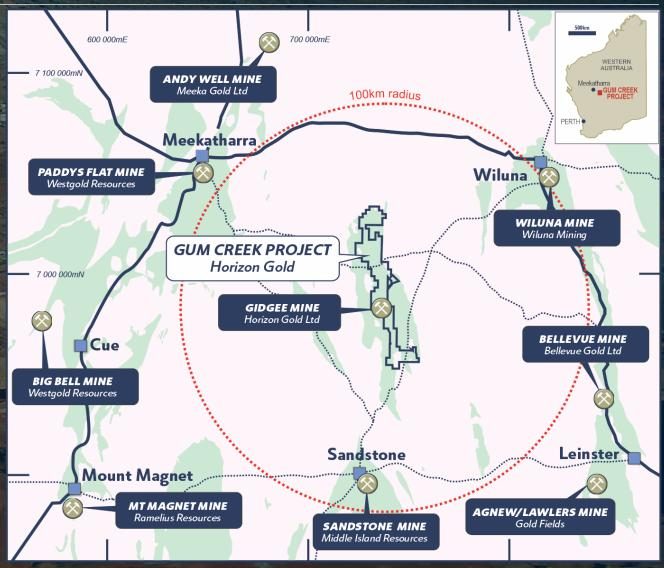
| Chairman | Peter Sullivan |
|------------------------|-----------------|
| Managing Director | Leigh Ryan |
| Non-Executive Director | Jamie Sullivan |
| Non-Executive Director | Peter Venn |
| Non-Executive Director | Dugald Morrison |
| Company Secretary | Trevor O'Connor |

* includes \$1.1 million of cash on deposit with Zeta Resources Limited, available on call

GUM CREEK GOLD PROJECT

- One flagship project within a highly productive gold mining district
- 1.1Moz mined between 1987 and 2005 (Arimco, Australian Resources, Abelle, & Legend Mining)
- Mining ceased in March 2005 when the gold price was around A\$560/oz
- Five operating gold processing plants in the region
- Strategy is to build on the current resource and develop a standalone mining operation

HORIZONGOLD



EXPLORATION TARGETS

- Contiguous tenement package covering the most prospective parts of the Gum Creek Greenstone Belt (668km²)
- 48 exploration targets over 80km of continuous strike
 - Nine high-priority drill ready targets at existing Mineral Resources
 - Twenty drill ready targets at previously mined areas
 - Thirteen advanced exploration targets

HORIZONGOLD

м

- Six greenfields targets with potential for major new discoveries
- Outstanding potential to significantly increase the current 1.36Moz Mineral Resource Estimate (MRE)



2021 EXPLORATION STATISTICS

- Comprehensive geological review, exploration targeting and target ranking exercise, and drill program completed
- 334 RC holes for 37,070m & 18 diamond holes for 2,041m completed at 16 priority targets throughout the tenement package including:

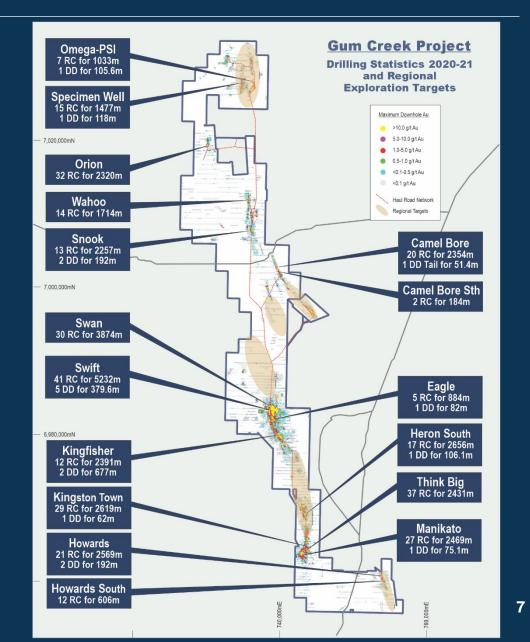
Swan, Swift, Eagle, Howards, Kingston Town, Manikato, Think Big, Heron South, Kingfisher, Camel Bore, Snook, Wahoo, Orion, Specimen Well, PSI and Omega

- All RC assays received excellent results returned
- All diamond drilling assays pending

HORIZONGOLD

міте

 Potential to add significant ounces from each of these targets to the current Gum Creek MRE



SWAN / SWIFT RESOURCE AREA

- Large mineralised system in dolerite host rocks just 700m from the Gidgee mill
- Swan/Swift mineral resource estimate (MRE): Swan/Swift Open Cut - 323,000oz @ 2.4g/t Au Swan Underground - 115,000oz @ 7.0g/t Au Swift Underground - 35,000oz @ 5.9g/t Au
- Excellent 2020/2021 RC drilling results with additional shallow RC drilling required especially at Swan North and Finch
- Results for 5 diamond holes pending
- Very good potential to define further open cut and underground gold resources
- 2016 scoping study and pit designs completed at A\$1700/oz (yellow outlines in diagram)





Refer to Horizon Gold Limited ASX announcements titled "Spectacular high-grade gold intercepts returned from the Swift and Swan North Deposits" dated 14 December 2020, & "Significant RC Drilling Results from Swift, Swan and Eagle Targets" dated 16 June 2021 for resource & drill intercept information, and Panoramic Resources Ltd ASX Announcement "Gum Creek Gold Project Free Milling Scoping Study" dated 18 March 2016 for scoping study information.

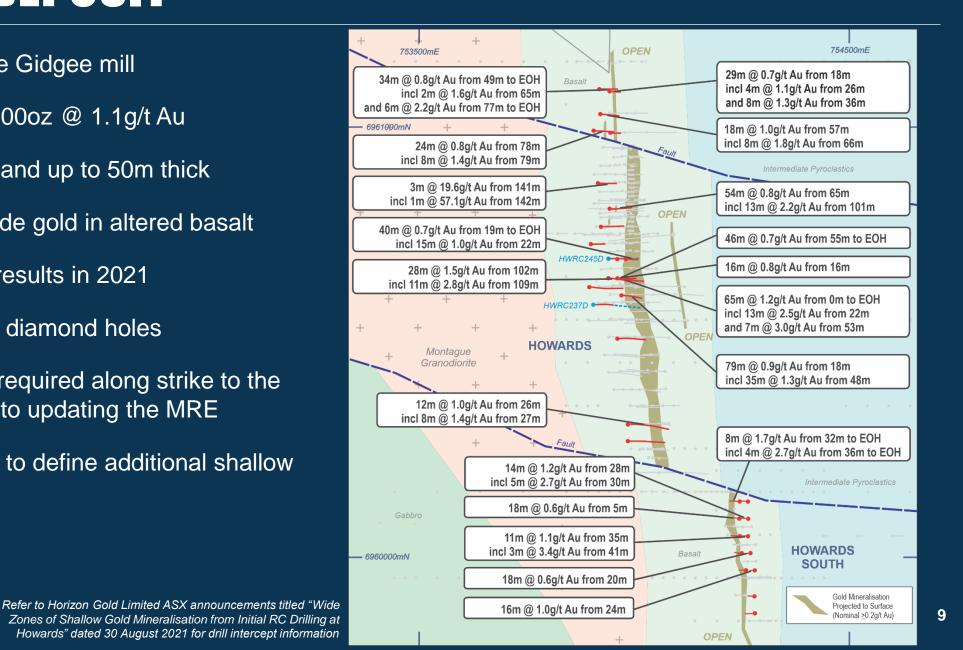
HOWARDS DEPOSIT

- 28km southeast of the Gidgee mill
- Howards MRE: 204,000oz @ 1.1g/t Au
- Currently 1.3km long and up to 50m thick
- Classic quartz vein lode gold in altered basalt
- Excellent RC drilling results in 2021
- Results pending for 2 diamond holes

HORIZONGOLD

LIMITED

- More shallow drilling required along strike to the north and south prior to updating the MRE
- Outstanding potential to define additional shallow gold resources



KINGSTON TOWN - THINK BIG - MANIKATO

- 20km south-southeast of Gidgee mill
- No current MRE at any of the 3 prospects
- Significant potential to define open cut gold resources along strike of and beneath all 3 existing pits
- Numerous shallow gold intercepts from 2021 RC drilling
- Results pending for 2 diamond holes
- Metallurgy and mineral resource estimation work underway

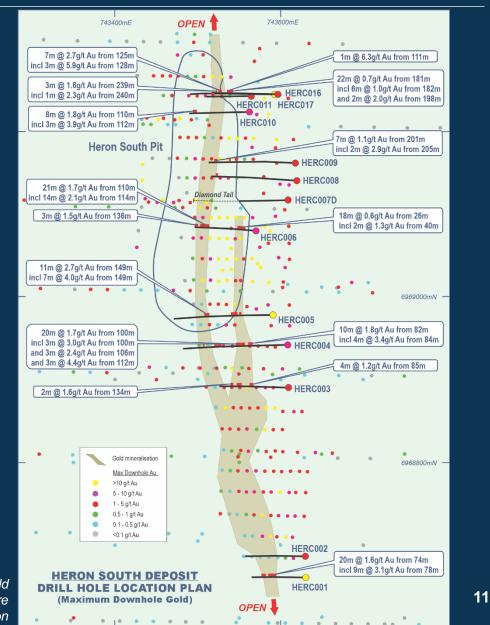
HORIZONGOLD

 * Refer to Horizon Gold ASX Announcements titled "Significant RC Drilling Results from Kingston Town Prospect" dated 6 July 2021
& "Strong Shallow Gold Intercepts returned from RC Drilling at Think Big, Manikato and Kingston Town" dated 18 October 2021



HERON SOUTH

- 15km south-east of Gidgee mill
- Heron South MRE: 80,000oz @ 2.2g/t Au
- Broad shallow gold intercepts with high grade central zones returned from 2021 RC drilling results
- Results pending for 1 diamond hole
- Good potential to define additional shallow gold resources especially along strike to the south



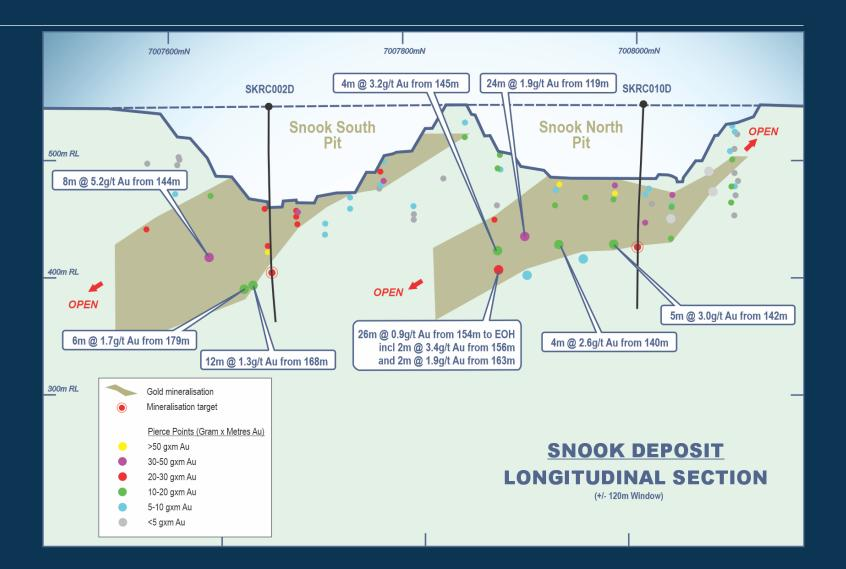
Refer to Horizon Gold ASX Announcement titled "Significant Gold Intercepts returned from RC Drilling at Heron South, Snook, Camel Bore and Kingfisher" dated 18 November 2021 for drill intercept information

SNOOK

- 24km north of the Gidgee mill
- No MRE to date
- 2021 RC results targeting downplunge mineralisation returned impressive intercepts
- High grade south plunging gold lodes remain open down plunge
- Additional RC drilling planned
- Results pending for 2 diamond holes
- Potential for a significant MRE

HORIZONGOLD

мітер



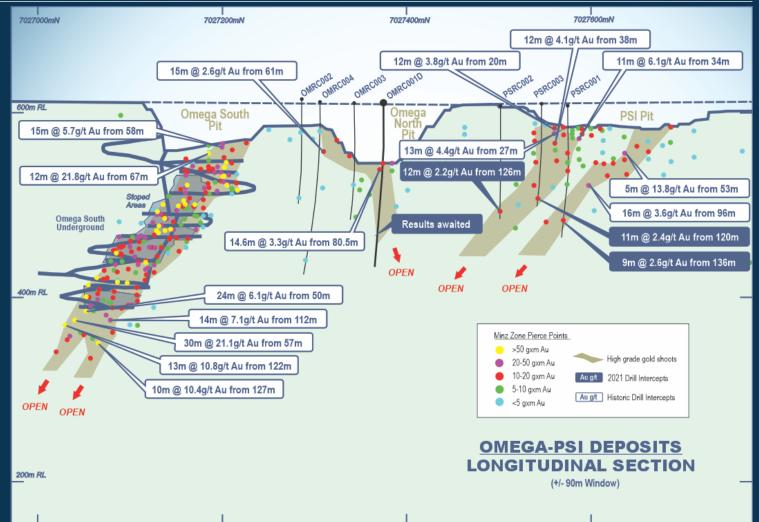
OMEGA/PSI DEPOSITS

- 44km north of the Gidge mill
- No MRE to date

HORIZONGOLD

міте

- 2021 RC results targeting down-plunge mineralisation at PSI returned good grades and consistent widths
- High grade plunging gold lodes in folded BIF (open down plunge)
- Excellent potential to define resources at depth and along strike
- Additional RC drilling planned down plunge at PSI
- Diamond drilling planned at Omega South beneath 30m @ 21.1g/t Au from 57m & 13m @ 10.8g/t Au from 122m

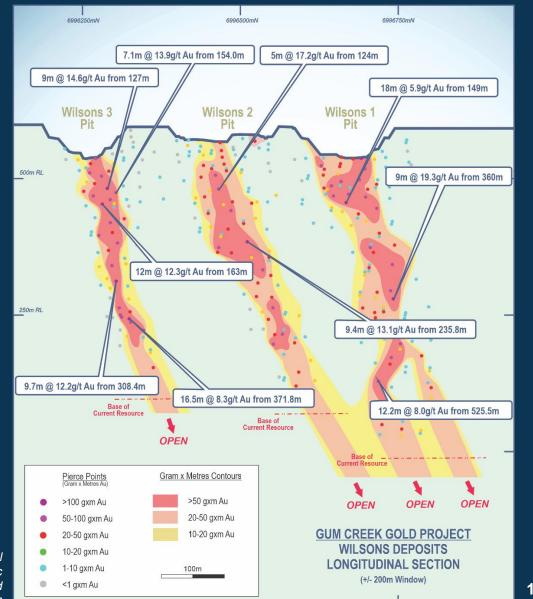


WILSONS RESOURCE AREA

- 15km north of the Gidgee mill
- Wilsons MRE: 391,000oz @ 5.4g/t Au
- Three high grade plunging lodes open down plunge associated with structural jogs on dolerite/sediment contact
- Outstanding historic drill intercepts beneath existing pits with good potential to define additional gold resources at depth and along strike
- Additional drilling planned for 2022
- June 2016 metallurgical testwork using mild conditions to oxidise a flotation concentrate returned an overall gold recovery of 87-90%



Refer to Horizon Gold ASX Announcement titled "Gum Creek Geological Review" dated 15 February 2021 for drill intercept information & Panoramic Resources Limited ASX Announcement titled "Corporate Strategy and positive gold results" dated 27 June 2016 for metallurgy information



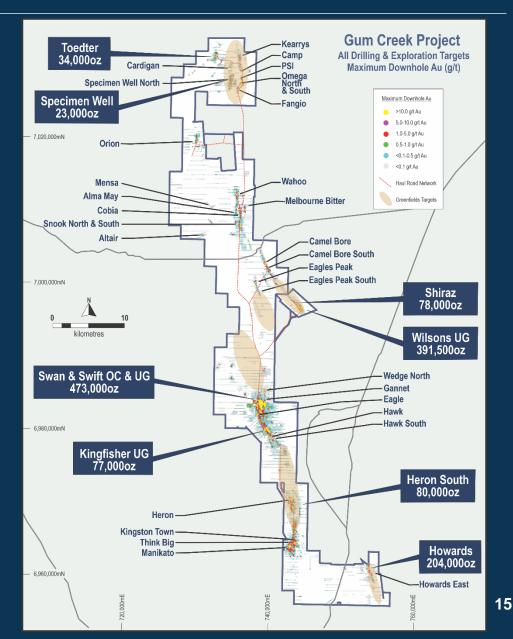
REGIONAL GOLD PROSPECTIVITY

- No significant regional drilling around the 40 mined prospects for 20 years
- 65% of the drill holes at Gum Creek are less than 50m deep
- Prospective rocks and prospective structures
- Good variety of gold mineralisation styles

HORIZONGOLD

MITE

Excellent potential for new discoveries from 6 regional targets



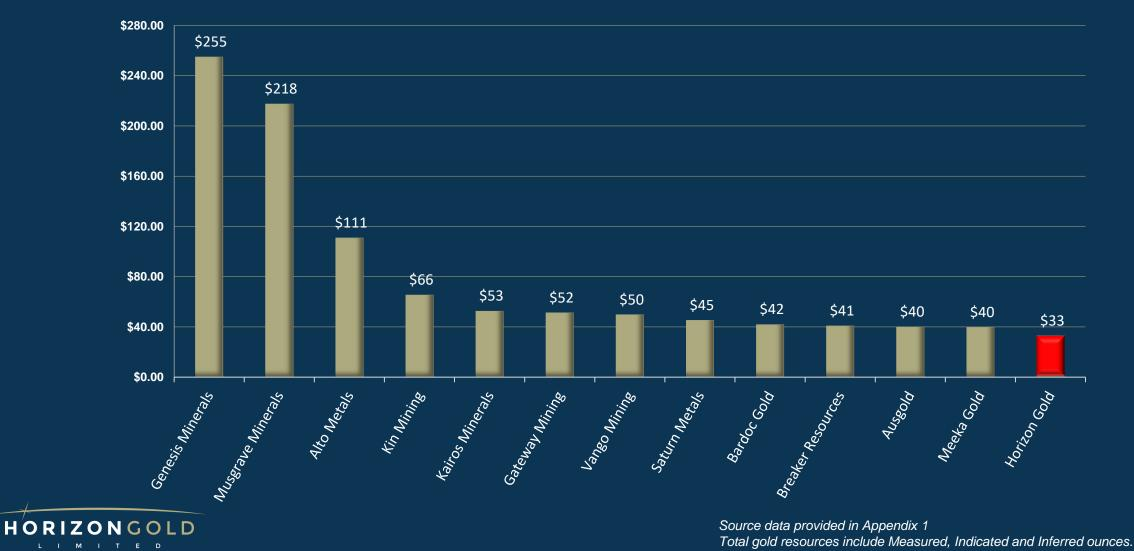
2022 Work Programs

- Evaluation of 2021 drilling results and subsequent reranking of resource and exploration targets
- Updated MRE expected first half 2022
- Ongoing metallurgical sampling and sighter testwork
- Preparations for the next drill program at Gum Creek expected to commence early 2022
- Continue to evaluate and test our 48 exploration targets, advancing each target along the exploration pipeline



COMPARABLE ASX PEER GOLD COMPANIES

ENTERPRISE VALUE PER TOTAL GOLD RESOURCE OUNCE



17

+1.36 Moz +2g/t Gold Resource

Strategic regional asset

Resource upside along strike & below +30 pits

Continuous 80km of strike

+40 drill targets defined

HORIZONGOLD

Ongoing drilling & resource estimation work Standalone development potential

Underexplored greenstone belt

Strong Board & supportive shareholders

GUM CREEK GOLD PROJECT MINERAL RESOURCES

| _ Resource | | Cut-off | | Indica | ited | Infe | erred | Total | Contained | |
|--------------------|-------------------|------------|---------------------|-------------|------------|-----------|----------|------------|-----------|--------------|
| Resource | e Date grade (g/t | | Mineralisation Type | Tonnes | Au (g/t) | Tonnes | Au (g/t) | Tonnes | Au (g/t) | Gold (oz) |
| Open Pit Resources | | | | | | | | | | |
| Swan & Swift OC | Jan-21 | 0.7 | Free Milling | 2,642,000 | 2.6 | 1,516,000 | 2.0 | 4,158,000 | 2.4 | 323,000 |
| Heron South | Aug-16 | 0.5 | Refractory | 1,135,000 | 2.2 | 2,000 | 1.3 | 1,137,000 | 2.2 | 80,000 |
| Howards | Jul-13 | 0.4 | Free Milling | 5,255,000 | 1.1 | 716,000 | 1.0 | 5,971,000 | 1.1 | 204,000 |
| Specimen Well | Aug-16 | 0.5 | Free Milling | | | 361,000 | 2.0 | 361,000 | 2.0 | 23,000 |
| Toedter | Aug-16 | 0.5 | Free Milling | | | 690,000 | 1.5 | 690,000 | 1.5 | 34,000 |
| Shiraz | Jul-13 | 0.4 | Refractory | 2,476,000 | 0.8 | 440,000 | 0.8 | 2,916,000 | 0.8 | 78,000 |
| | | | | Underground | l Resource | S | | | | |
| Swan UG | Jan-21 | 2.5 / 3.0* | Free Milling | 293,000 | 7.1 | 221,000 | 6.9 | 514,000 | 7.0 | 115,000 |
| Swift UG | Jan-21 | 3.0 | Free Milling | | | 181,000 | 5.9 | 181,000 | 5.9 | 35,000 |
| Kingfisher UG | Aug-16 | 3.5 | Free Milling | | | 391,000 | 6.1 | 391,000 | 6.1 | 77,000 |
| Wilsons UG | Jul-13 | 1.0 | Refractory | 2,131,000 | 5.3 | 136,000 | 6.0 | 2,267,000 | 5.4 | 391,500 |
| Total | | | | 13,932,000 | 2.2 | 4,654,000 | 2.5 | 18,586,000 | 2.3 | 1,360,500 |



* cut-off grades are 2.5g/t Au for Swan UG Indicated, and 3.0g/t Au for Swan UG Inferred.

NB. rounding may cause slight discrepancies in totals.

CONTACT DETAILS

Leigh Ryan Managing Director

+61 8 9336 3388 info@horizongold.com.au horizongold.com.au

U8 / 47 Havelock St. West Perth, WA 6005

ASX: HRN

HORIZONGOLD



Howards Prospect – looking north

APPENDIX 1

| Source data | | 1 | | 0 | | | | | | | | _ | | - T- | | | | ٦ | | |
|------------------------------|-------------|-------|----------|-----|-------|-------------|-----|--------------|-------|-------------------|-----|-------------|--------------|--------|-----------|------|-----------|------------|------------|-----------|
| COMPANY | ASX | ΕV | /MRE | E\ | / | MRE (Moz | | MCA (\$M) | | Million Shares | | Sha Pric | re e (\$) | | NSH M) | | EBT M) | | | |
| Genesis Minerals | GMD | \$ | 255 | \$ | 410.6 | 1. | .61 | \$4 | 34.4 | 251 | .9 | \$ | 1.72 | 25 \$ | 23. | 8 \$ | - | | | |
| Musgrave Minerals | MGV | \$ | 218 | \$ | 143.6 | 0. | .66 | \$1 | 61.1 | 537 | .1 | \$ | 0.30 | 00 \$ | 17. | 5 \$ | - | | | |
| Alto Metals | AME | \$ | 111 | \$ | 36.7 | 0. | .33 | \$ | 42.8 | 528 | .0 | \$ | 0.08 | 31 \$ | 6. | 1 \$ | - | | | |
| Kin Mining | KIN | \$ | 66 | \$ | 83.6 | 1. | .28 | \$ | 90.9 | 866 | .1 | \$ | 0.10 |)5 \$ | 7. | 3 \$ | - | | | |
| Kairos Minerals | KAI | \$ | 53 | \$ | 45.9 | 0. | .87 | \$ | 51.0 | 1962 | .0 | \$ | 0.02 | 26 \$ | 5. | 1 \$ | - | | | |
| Gateway Mining | GML | \$ | 52 | \$ | 23.2 | 0. | .45 | \$ | 29.4 | 2260 | .0 | \$ | 0.01 | 13 \$ | 6. | 2 \$ | - | | | |
| Vango Mining | VAN | \$ | 50 | \$ | 50.0 | 1. | .00 | \$ | 50.4 | 1259 | .9 | \$ | 0.04 | 40 \$ | 0. | 4 \$ | - | | | |
| Saturn Metals | STN | \$ | 45 | \$ | 42.7 | 0. | .94 | \$ | 52.7 | 127 | .1 | \$ | 0.41 | 15 \$ | 10. | 0 \$ | - | | | |
| Bardoc Gold | BDC | \$ | 42 | \$ | 129.0 | 3. | .07 | \$1 | 36.6 | 290 | .7 | \$ | 0.47 | 70 \$ | 7. | 6 \$ | - | | | |
| Breaker Resources | BRB | \$ | 41 | \$ | 68.9 | 1. | .68 | \$ | 79.8 | 325 | .8 | \$ | 0.24 | 45 \$ | 10. | 9 \$ | - | | | |
| Ausgold | AUC | \$ | 40 | \$ | 73.9 | 1. | .84 | \$ | 77.5 | 1614 | .0 | \$ | 0.04 | 48 \$ | 3. | 6 \$ | - | | | |
| Meeka Gold | MEK | \$ | 40 | \$ | 43.9 | 1. | .10 | \$ | 50.6 | 920 | .0 | \$ | 0.05 | 55 \$ | 6. | 7 \$ | - | | | |
| Horizon Gold | HRN | \$ | 33 | \$ | 45.2 | 1. | .36 | \$ | 46.4 | 106 | .6 | \$ | 0.43 | 35 \$ | 1. | 2 \$ | - | | | |
| * includes Measured, Indic | ated and Ir | hferr | ed Resou | rce | s | | | | | | | | | | | | | | | |
| Company | GMD | | MGV | | AME | | KIN | l | K | Al | GN | ٨L | | VAN | | STN | | BDC | BRB | AUC |
| Price (ASX Closing Price) | 11/02/2 | 022 | 11/02/20 |)22 | 11/02 | /2022 | 11/ | 02/20 |)22 1 | 1/02/2022 | 11, | /02/2 | 2022 | 11/02/ | 2022 | 11/0 | 2/2022 | 11/02/2022 | 11/02/2022 | 11/02/202 |
| Shares | | | | | | | | | | | | | | | | | | | | |
| (Appendix 2A/3B) | 19/01/2 | 022 | 19/11/20 |)21 | 23/12 | /2021 | 12/ | 11/20 | 21 2 | 0/01/2022 | 17 | /12/2 | 2021 | 5/11/ | 2021 | 7/1 | 2/2021 | 21/12/2021 | 24/09/2020 | 5/01/202 |
| Cash | | | | | | | | | | | | | | | | | | | | |
| (Appendix 5B) | 28/01/2 | 022 | 28/01/20 |)22 | 27/01 | /2022 | 24/ | 01/20 | 22 3 | 1/01/2022 | 31 | /01/2 | 2022 | 31/01/ | 2022 | 31/0 | 1/2022 | 24/01/2022 | 28/01/2022 | 28/01/202 |
| Debt | | | | | | | | | | | | | | | | | | | | |
| (Appendix 5B) | 28/01/2 | 022 | 28/01/20 |)22 | 27/01 | /2022 | 24/ | 01/20 | 22 3 | 1/01/2022 | 31 | /01/2 | 2022 | 31/01/ | 2022 | 31/0 | 1/2022 | 24/01/2022 | 28/01/2022 | 28/01/202 |
| Mineral Resource | | | | | | | | | | | | | | | | | | | | |

Source data for EV/Resource ASX Peer Gold Comparison

| Company | GMD | MGV | AME | KIN | KAI | GML | VAN | STN | BDC | BRB | AUC | MEK | HRN |
|---------------------|-------------|-------------|-------------|-------------|-------------|-------------|-------------|-------------|-------------|-------------|-------------|------------|-------------|
| Price | | | | | | | | | | | | | |
| (ASX Closing Price) | 11/02/2022 | 11/02/2022 | 11/02/2022 | 11/02/2022 | 11/02/2022 | 11/02/2022 | 11/02/2022 | 11/02/2022 | 11/02/2022 | 11/02/2022 | 11/02/2022 | 11/02/2022 | 11/02/2022 |
| Shares | | | | | | | | | | | | | |
| (Appendix 2A/3B) | 19/01/2022 | 19/11/2021 | 23/12/2021 | 12/11/2021 | 20/01/2022 | 17/12/2021 | 5/11/2021 | 7/12/2021 | 21/12/2021 | 24/09/2020 | 5/01/2022 | 28/10/2021 | 16/04/2021 |
| Cash | | | | | | | | | | | | | |
| (Appendix 5B) | 28/01/2022 | 28/01/2022 | 27/01/2022 | 24/01/2022 | 31/01/2022 | 31/01/2022 | 31/01/2022 | 31/01/2022 | 24/01/2022 | 28/01/2022 | 28/01/2022 | 28/01/2022 | 31/01/2022 |
| Debt | | | | | | | | | | | | | |
| (Appendix 5B) | 28/01/2022 | 28/01/2022 | 27/01/2022 | 24/01/2022 | 31/01/2022 | 31/01/2022 | 31/01/2022 | 31/01/2022 | 24/01/2022 | 28/01/2022 | 28/01/2022 | 28/01/2022 | 31/01/2022 |
| Mineral Resource | | | | | | | | | | | | | |
| (ASX Announcement) | 28/01/2022 | 11/11/2020 | 27/05/2020 | 24/01/2022 | 4/03/2020 | 14/12/2021 | 31/01/2022 | 28/01/2021 | 29/03/2021 | 28/01/2022 | 7/12/2021 | 18/05/2021 | 12/02/2021 |
| | Feasibility | Feasibility | | | | | | | Feasibility | | | Scoping | |
| Project Stage | Study | Study | Exploration | Exploration | Exploration | Exploration | Exploration | Exploration | Study | Exploration | Exploration | Study | Exploration |
| _/ | | | | | | | | | | | | | |

HORIZONGOLD LIMITED