Jervois

Building a leading independent cobalt and nickel company

Q3 2022 RESULTS CALL

Friday 21 October 2022 (Australia)



Disclaimer

This presentation has been prepared by Jervois Global Limited ("Jervois" or the "Company"). It should not be considered as an offer or invitation to subscribe for or purchase any securities in Jervois or as an inducement to make an offer or invitation with respect to those securities in any jurisdiction. You should not act in reliance on this presentation material. You should conduct your own investigation and perform your own analysis in order to satisfy yourself as to the accuracy and completeness of the information, statements and opinions contained in this presentation before making any investment decision.

FORWARD-LOOKING STATEMENTS

This presentation contains certain statements that may be deemed "forward-looking statements". All statements in this presentation, other than statements of historical fact, that address productions, sales and events or developments that the Company expects to occur, are forward-looking statements. These forward-looking statements or information may relate to future estimates regarding production, capital and operating costs have been developed by the Company's personnel and independent consultants. The effects of future supply contracts, future sales contracts, future EBITDA for the group, operations at Jervois Finland, timing of construction at ICO, timing of production at ICO, preparation of and expected outcome in the studies on the SMP refinery, restart of the SMP refinery, utilisation of the working capital facility, the reliability of third-party information, and certain other factors or information. Such forecasts, projections and information are not a guarantee of future performance and involve unknown risks and uncertainties, many of which are out of the Company's control. Forward-looking statements are statements that are not historical facts and are generally, but not always, identified by the words "expects", "plans", "anticipates", "believes", "intends", "estimates", "projects", "potential", "targets" and similar expressions, or that events or conditions "will", "would", "may", "could", or "should" occur. Although the Company believes the expectations expressed in such forward-looking statements are based on reasonable assumptions, actual results may differ materially from those in the forward-looking statements. Factors that could cause the actual results to differ materially from those in forward-looking statements include, but are not limited to: general business, economic, competitive, political and social uncertainties; conclusions of economic evaluations; fluctuations in commodity prices; fluctuations in the value of the Australian dollar relative to the United States dollar, the Euro and the Brazilian Real; changes in operations parameters as plans continue to be refined; failure of equipment or process to operate as anticipated; changes in labour costs and other costs and availability of equipment or processes to operate as anticipated; accidents, labour disputes and other risks of the refining industry, including but not limited to environmental hazards, other acts of God or unfavourable operating conditions and losses, detrimental events that interfere with transportation of concentrate or the smelters ability to accept concentrate, including declaration of Force Majeure events, insurrection or war; delays in obtaining governmental approvals or revocation of governmental approvals; title risks; delays or unavailability in financing; failure to comply with restrictions and covenants in loan agreements, actual results of current activities; volatility in Company's publicly traded securities; and the factors discussed in the section entitled "Risk Factors" in the Company's annual information form and in the Company's continuous disclosure filings available under its profile on SEDAR at www.sedar.com and on the ASX.

Investors are cautioned that any such statements are not guarantees of future performance and actual results or developments may differ materially from those projected in the forward-looking statements. Forward-looking statements are based on the beliefs, estimates and opinions of the Company's management on the date the statements are made. Accordingly, readers should not place undue reliance on forward-looking statements. The Company does not undertake to update any forward-looking statements, except in accordance with applicable securities laws.

FINANCIAL DATA AND ROUNDING

Certain financial measures included in this presentation are "non-IFRS financial information" under ASIC Regulatory Guide 230: "Disclosing non-IFRS financial information" and "non-GAAP financial measures" within the meaning of Regulation G under the U.S. Securities Exchange Act of 1934, as amended and are not recognised under Australian Accounting Standards ("AAS") and International Financial Reporting Standards ("IFRS"). Non-IFRS financial information/non-GAAP financial measures do not have a standardised meaning prescribed by AAS or IFRS and may therefore not be comparable to similarly titled measures presented by other entities and should not be construed as an alternative to other financial measures determined in accordance with AAS or IFRS.

Although Jervois believes these non-IFRS financial information/non-GAAP financial measures provide useful information to investors in measuring the financial performance and condition of Jervois Finland and the Jervois group, investors are cautioned not to place undue reliance on these non-IFRS financial information/non-GAAP financial measures. The financial information in this presentation is presented in an abbreviated form insofar as it does not include all the disclosures required by the AAS and other mandatory professional reporting requirements applicable to general purpose financial reports prepared in accordance with the Corporations Act.

All dollar values are in United States dollars (US\$) and financial data is presented as at 30 September 2022, unless stated otherwise. Due to rounding, numbers presented throughout this document may not add up precisely to the totals provided and percentages may not precisely reflect the absolute figures.

Further information regarding the basis of preparation of financial information in this presentation is included in Slide 19 and Slide 20.




Q3 2022 highlights

Continuing the journey to create a unique platform in cobalt and nickel

Commenced commissioning at ICO, the only primary cobalt mine in the United States

+23% increase in quarterly sales volumes at Jervois Finland – platform for continued momentum into 2023



Progression of detailed engineering for SMP refinery restart in Brazil; Stage 1 environmental licence received

United States announced Inflation Reduction Act in September 2022 – significant for critical minerals producers

Q3 2022 financial overview

Resilient year-to-date financial performance

Group Revenue (YTD)

US\$280.9 million

Q3 2022: US\$84.6 million

Jervois Finland Adjusted EBITDA (YTD)¹

US\$26.2 million

Q3 2022: -US\$0.6 million

Cash at quarter end

US\$52.3 million

Q2 2022: US\$57.6 million

Group NPAT² (YTD)

-US\$22.6 million


Q3 2022: -US\$25.5 million

Cobalt sales volume (YTD)

3,992 mt³

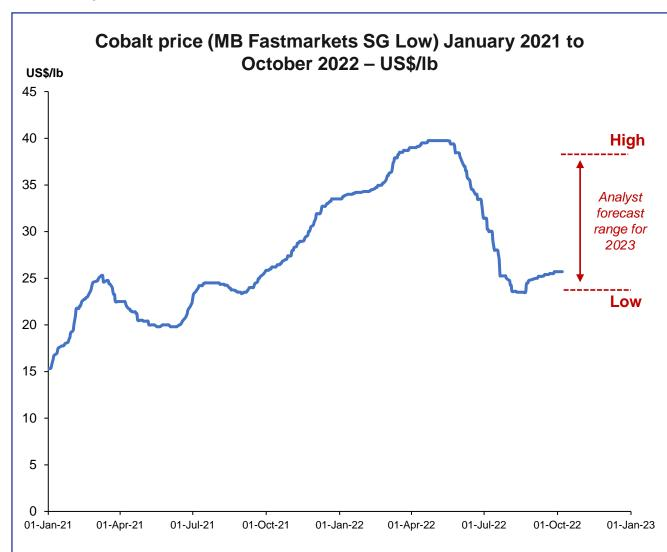
Q3 2022: 1,407 mt





Cobalt markets

Cobalt price stabilised and then consolidated in Q3 - outlook remains positive for 2023 and beyond



Cobalt market stabilised after recent downturn

- § Global macroeconomic situation, along with continuing Covid related lockdowns, dampened demand in Q2 2022
- Risk of supply disruptions from DRC are reemerging and may trigger restocking, favourably impacting prices

Resilient demand in industrial segments

- Serospace industry is on path to recovery with increased aircraft orders driving super alloy demand
- Second Point Stable With GDP demand growth expected

Growth in battery sector demand poised to accelerate

- § EV outlook for demand remains robust Jervois well placed to participate in demand growth
- Sector expected to recover from recent slowdown

Sales performance

Sales volumes increased +23% compared to prior quarter



Sales volumes higher for the quarter

- Sales volumes 1,407 mt (production: 1,586 mt)
- **Q**3 2022 revenue US\$85M (Q2 2022: US\$91M)

Disciplined approach to inventory management

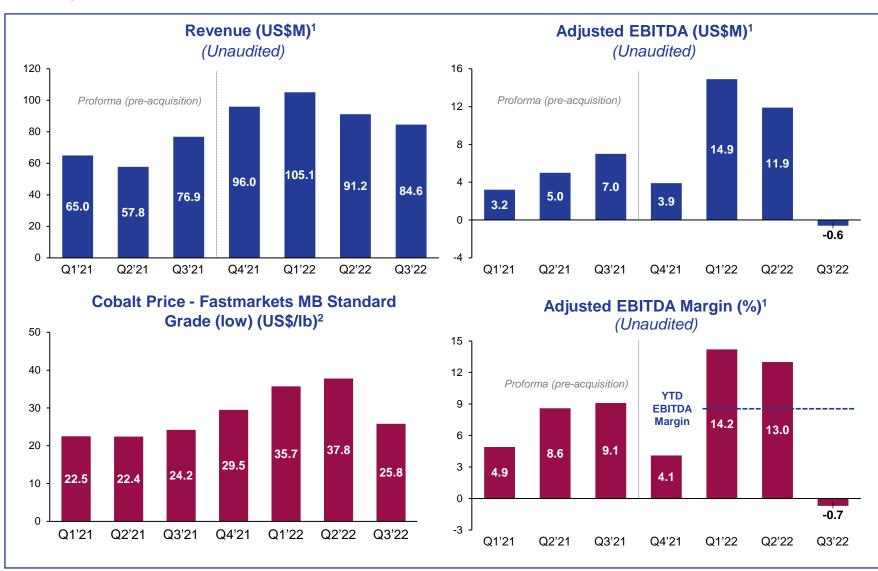
- Inventories continue to be above target levels
- Pace of inventory reduction optimised for market conditions

Development initiatives underpinning future growth

S Expanding and deepening relationships in high-growth battery segment

Jervois Finland financial performance

Strong revenue performance in the quarter



Price volatility impacted Q3 Adjusted EBITDA

- Higher cost feed purchased in prior periods impacting current quarter EBITDA
- Margins expected to start to normalise in Q4 2022 if cobalt prices are stable
- S Action underway to address cost inflation pressures

2022 guidance range updated for recent market conditions


- Full year sales volumes 5,400 to 5,600 mt (previous 5,500 to 5,750 mt)
- \$ Adjusted EBITDA US\$27.5M to US\$32.5M³ (based on forecast cobalt price of US\$25.0/lb)

Working capital overview

Pace of inventory reductions aligned to cobalt market conditions to maximise value

	Q1 2021 Unaudited	Q2 2021 Unaudited	Q3 2021 Unaudited	Q4 2021 Unaudited	Q1 2022 Unaudited	Q2 2022 Unaudited	Q3 2022 Unaudited
Cobalt price at quarter-end (actual, US\$/lb) ¹	22.5	22.4	25.8	33.5	39.0	31.5	25.7
Cobalt inventory: raw materials (mt)	199	436	191	402	178	1,254	1,015
Cobalt inventory: finished goods (mt)	1,271	1,371	1,502	1,309	1,139	1,144	1,488
Cobalt inventory: total (mt) ³	1,361	1,732	1,678	1,704	1,511	2,491	2,687
Net Working Capital – US\$M ²	74	98	94	115	125	162	163

- § Total inventory volumes at ~160 days remain in excess of target levels (90 to 110 days)⁴
- § Cobalt hydroxide supply catch-up followed significant logistics interruptions over past 12 months
- § Staging the inventory unwind into 2023 is optimal preserves value in periods where market has been relatively illiquid and supports management of near-term risks around raw materials supply
- § Cash released from lower working capital expected to be used to meet partial repayment of the Mercuria working capital facility
- Inventories stated at Net Realisable Value ("NRV") at 30 September 2022 US\$17.3M accounting adjustment (cost) recorded



1.Highlights

2. Jervois Finland

3. Jervois USA (ICO), Jervois Brazil (SMP) and Corporate

4. Appendix

Jervois USA: Idaho Cobalt Operations

Plant commissioning commenced, ramp-up on track for sustainable nameplate production by end Q1 2023



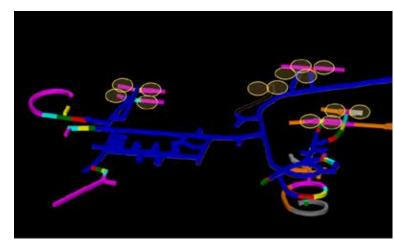
Surface construction (October 2022)



Accommodation camp (October 2022)



Official opening (7 October 2022)



Mining prepared for ore delivery (October 2022)

Official opening occurred on 7 October

- ICO is the only primary cobalt mine in the United States
- Opening had strong support from U.S. and Australian political leadership

Initial commissioning underway

- US\$24.1M capital expenditure in Q3 2022 (US\$91.0M project-to-date); on track with US\$107.5M budget
- Ore delivery prepared for plant commissioning – completing critical infrastructure
- Commercial concentrate production expected in Q4 2022
- Jervois optimising near term operating plans, U.S. inflationary environment
- \$ 28,000 feet of drilling completed for infill and expansion drilling program

Inflation Reduction Act significant for U.S. based critical minerals producers

Jervois Brazil: São Miguel Paulista nickel-cobalt refinery

Restart readiness activities advancing

SMP acquisition closed on 15 July 2022

- § São Paulo City Hall Permit received in early July key condition precedent to transaction close
- Transaction close triggered cash payment of R\$47.5M, made on 15 July 2022

Restart readiness activities advancing

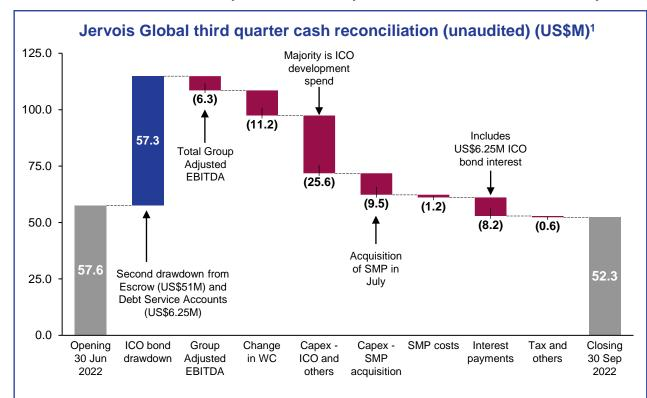
- Detailed engineering and execution planning advancing in partnership with Ausenco
- Commercial strategy advancing with increased confidence in future attractive supply of nickel intermediate products
- Environmental licence received from São Paulo State for construction of the Stage 1 restart
- POX Feasibility Study now expected end Q4 2022 – scope linked with third party concentrate sale negotiations
- Final investment decision expected in Q4 2022



SMP refinery entrance, São Paulo, Brazil

Corporate

Balance sheet underpins development of a multi-asset portfolio



- Group Adjusted EBITDA consists of -US\$0.6M from Jervois Finland and expenditure associated with other Group activities
- § US\$24.1M capex at ICO in the quarter; 2nd tranche of the R\$125.0M acquisition cost of SMP, R\$47.5M (US\$9.5M), was paid in July
- § Group net current assets US\$175.0M as of 30 September 2022 includes US\$157.6M physical cobalt inventories within Jervois Finland

Second drawdown from ICO Senior Secured Bonds underpinned final construction stage

- § US\$51M drawdown from the Escrow Account from ICO Senior Secured Bonds completed on 20 July 2022
- Secured Bonds interest payment made in July

Cash release expected from Jervois Finland working capital reductions - matched to pace of inventory unwind

 Anticipated cash release from inventory reductions expected to be used to partially repay Mercuria loan

Cash and debt summary (unaudited) – US\$M	30 Sep 2022	30 Jun 2022
Cash - unrestricted	52.3	57.6
Cash – incl. restricted (ICO Senior Secured Bonds)	52.3	114.9
Debt - US\$150M working capital facility (Mercuria) ²	100.0	100.0
Debt - US\$100M ICO Senior Secured Bonds ²	100.0	100.0

Summary

Continuing to deliver the milestones to create a global platform exposed to EV demand growth

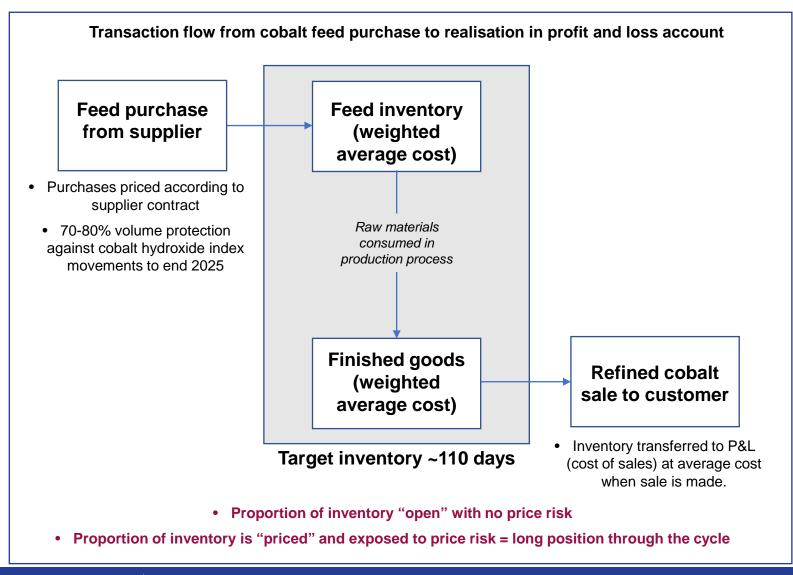
ü Jervois Finland performance stable following period of price volatility

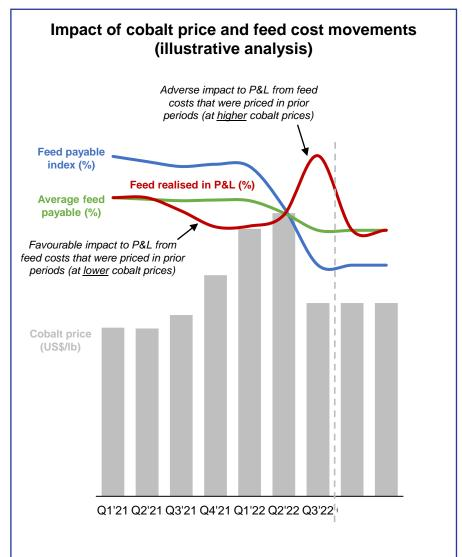
- +23% increase in quarterly sales volumes in Q3
- Resilient financial performance in year-to-date with EBITDA US\$26.2M
- Disciplined approach to unwind of excess inventories
- Cobalt market outlook positive for 2023 as EV demand growth accelerates
- **ü** ICO the only primary cobalt mine in the United States is now in commissioning phase
- **ü** Acquisition of SMP refinery in Brazil completed focus pivoting to restart execution
- **Ü** Group net current assets US\$175M at 30 September 2022
 - US\$52.3M cash as of 30 September 2022; cobalt inventories ~2,700 mt (US\$157.6M)
 - Cash release expected from Jervois Finland working capital, matched to pace of inventory unwind



Jervois Finland inventory accounting

Accounting method, price environment and supply contracts impact how feed costs are realised in the P&L





Modelling impacts of price volatility on EBITDA

Price lag effects on revenue and mark-to-market adjustments on open purchases can impact EBITDA

Modelling impacts of price volatility on Jervois Finland EBITDA (illustrative analysis)

	Month 0	Month 1	Month 2	Month 3
Month average Co price - US\$/lb	34.7	27.9	24.0	25.3
Month end Co price - US\$/lb	31.5	25.0	24.9	25.7
Open purchase volumes at month end (illustrative) - mt	250	250	250	250
Value of open purchases, assuming 75% payability (illustrative) - US\$M	13.0	10.3	10.3	10.6
Mark-to-market of open purchases - illustrative impact to EBITDA - US\$M	-	2.7	0.0	-0.3
Monthly average sales volume (illustrative) - mt	-	500	500	500
Notional revenue, excluding premia - US\$M (pricing: 100% M, 0% M-1)	-	31	26	28
Notional revenue, excluding premia - US\$M (pricing: 50% M, 50% M-1)	-	35	29	27
		3.7	2.1	-0.7

- Cobalt product sales, and purchases of cobalt hydroxide, are priced according to formulae linked to the quoted price of cobalt metal (Fastmarkets MB). Purchased cobalt hydroxide volumes are priced according to the quoted cobalt price in periods after receipt of the product (up to several months).
- This supports an objective to match the period of market price exposure of sales with the corresponding purchase volumes. At any point in time, the business has cobalt hydroxide volumes where pricing is "open" volume pricing to be settled in a future period. Each month end these "open" volumes are re-valued at the current market price.
- Jervois Finland has certain sales contracts where pricing is linked to the quoted price in periods prior to the month in which revenue is recognised. Analysis illustrates the effect on monthly revenue based on 50:50 M / M-1 (compared to a scenario where pricing is 100% current month).
- Highlights that during periods where market prices rise sharply, the benefit to EBITDA is muted by these factors until prices stabilise. Conversely there is disproportionate benefit to EBITDA in environments where prices are transitioning to lower levels.

Basis of preparation of financial information

Reconciliation of NPAT to EBITDA and Adjusted EBITDA

EBITDA is a non-IFRS financial measure. EBITDA is presented as net income after adding back interest, tax, depreciation and amortisation, and extraordinary items. Adjusted EBITDA represents EBITDA adjusted to exclude items which do not reflect the underlying performance of the company's operations. Exclusions from adjusted EBITDA are items that require exclusion in order to maximise insight and consistency on the financial performance of the company's operations.

Exclusions include gains/losses on disposals, impairment charges (or reversals), certain derivative items, NRV adjustments to inventories (or reversals)¹, and one-off costs related to post-acquisition integration.

Jervois Global Group US\$M	H1 2022 (unaudited)	Q3 2022 (unaudited)	YTD 2022 (unaudited)	
NPAT	2.9	(25.5)	(22.6)	
Interest (net)	3.1	2.1	5.2	
Tax	2.5	(4.2)	(1.7)	
Depreciation and amortisation	6.1	3.4	9.5	
Net FX gain/loss	0.8	0.3	1.1	
EBITDA	15.4	(23.9)	(8.5)	
One-off integration costs	1.2	0.2	1.4	
NRV adjustment to inventories	-	17.3	17.3	
Adjusted EBITDA	16.6	(6.4)	10.2	

Jervois Finland US\$M	H1 2022 (unaudited)	Q3 2022 (unaudited)	YTD 2022 (unaudited)	
NPAT	12.9	(20.2)	(7.3)	
Interest (net)	3.7	2.9	6.6	
Tax	2.5	(4.2)	(1.7)	
Depreciation and amortisation	5.5	2.7	8.2	
Net FX gain/loss	1.0	0.7	1.7	
EBITDA	25.6	(18.1)	7.5	
One-off integration costs	1.2	0.2	1.4	
NRV adjustment to inventories	-	17.3	17.3	
Adjusted EBITDA	26.8	(0.6)	26.2	

Basis of preparation of financial information

Historical and forecast financial information

Historical financial information for Jervois Finland prior to acquisition by Jervois Global Limited on 1 September 2021 is based on unaudited financial statements that have been prepared in accordance with US GAAP and accounting principles applied under its ownership by Freeport McMoRan Inc. Financial information presented for the period prior to acquisition by Jervois Global Limited on 1 September 2021 is presented on a proforma basis for illustrative purposes only.

Financial information presented for periods after the acquisition on 1 September 2021 is prepared under Jervois Global Group accounting policies, which conform with Australian Accounting Standards ("AASBs") and International Financial Reporting Standards ("IFRS"). The Jervois Finland financial results for the period post-acquisition are consolidated into the Jervois Global Group consolidated financial statements. Information presented is unaudited.

EBITDA for historical periods is presented as net income after adding back tax, interest, depreciation and extraordinary items and is a non-IFRS/non-GAAP measure.

The Jervois Finland 2022 guidance consists of actual results for January to September and forecast results for October to December. The forecast period includes an assumption of a forecast quoted cobalt price of US\$25.0/lb. Other forecast assumptions, including production, sales plans, costs and exchange rates are based on Jervois' internal estimates.