ASX:LEG



Investor Presentation July 2019



This is not a disclosure document. Any material used in this presentation is a summary of selected data, and any investor in Legend Mining Limited should refer to all Legend Mining Limited ASX releases and statutory reports before considering to invest in the company.

Any forward looking information in this presentation has been prepared on the basis of a number of assumptions that may prove not to be correct. Neither Legend Mining Limited, nor its officers, employees and advisors make or give any representation, warranty or guarantee in relation to this presentation.

Legend Mining Limited reserves the right to update, amend or supplement the Information in this presentation at any time in its absolute discretion without incurring any obligation to do so.

The information in this presentation that relates to exploration results is based on information compiled by Mr Derek Waterfield who is a member of the Australian Institute of Geoscientists and is a full time employee of Legend Mining Limited.

Mr Derek Waterfield has sufficient experience which is relevant to the style of mineralisation and type of deposit under consideration and to the activity which he is undertaking to qualify as a Competent Person as defined in the 2012 Edition of the "Australasian Code for Reporting of Exploration Results, Mineral Resources and Ore Reserves" (the JORC Code).

Mr Derek Waterfield consents to the inclusion in this presentation of the matters that relate to exploration results in the form and context in which it appears.





I. Nickel Market Commentary

2. About Legend

- > Investment Case
- Rockford Project Location
- > Transformational Deals
- Rockford Project Activities

3. Summary

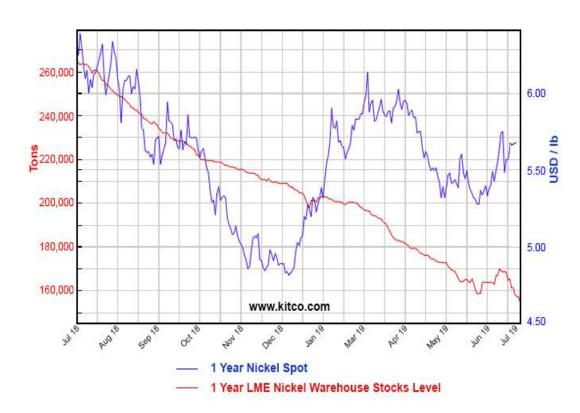
NICKEL MARKET COMMENTARY – ABOUT NICKEL







- Stockpiles diminishing from peak 900Kt (2015)*
- Price increase from US\$3.80/lb (2016) to
 US\$5.85/lb (\$7.13 max April 2018)
- Tariff and trade-war Brexit uncertainty
 - negative sentiment stronger than expected
- Price has been stubbornly low
- Upward movement expected from economic fundamentals
- Promising electric vehicle battery demand outlook



Source: Kitco July 2019

*Glencore Nov 2017



- ASX listed exploration company (ASX : LEG)
- Market capitalisation ~\$79M (2.4B shares @ 3.3cps) *
- Cash and liquids total \$15.5M
 - ~\$5.7M as at 31 March 2019 (includes \$3M receivable from Jindal)
 - ~\$9.8M Independence Group NL (IGO) placement July 2019 *
- Fraser Range Rockford Project
- Top 20 Shareholders (63.1%) *
 - Creasy Group (26.8%)
 - IGO (14.2%)**
 - Wilson Group (5.4%)
 - Bailey Group (5.2%)
 - Remaining top 20 (11.5%)

The Board of Directors



Chairman Michael Atkins



Managing Director Mark Wilson



Exec. Director - Technical IGO granted right to **Derek Waterfield**



nominate one director



Company Secretary **Tony Walsh**

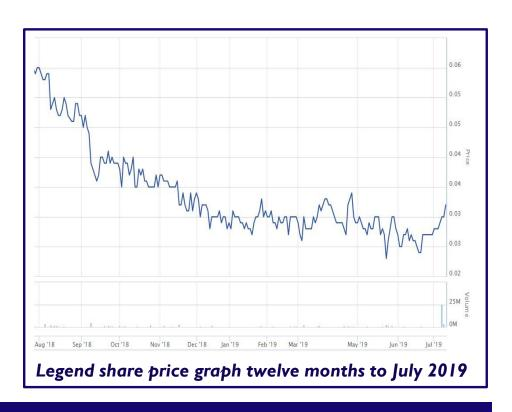
^{*} Post transactions (ASX 9 July 2019)

^{**} Top up right-subject to ASX waiver



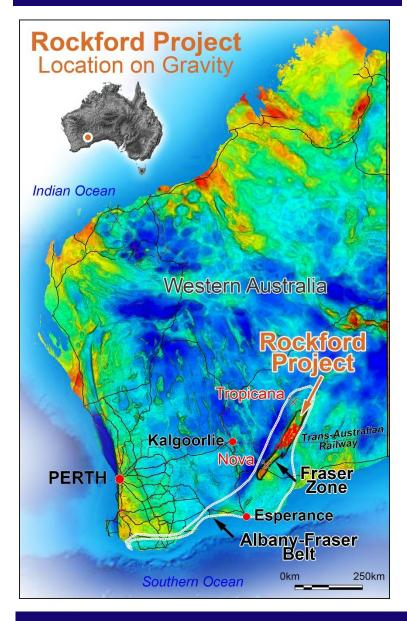
Fundamentals

- Right People
 - ✓ Experienced corporate and technical team
 - ✓ JV Partners and major shareholders
 - Creasy Group (regional experience)
 - Independence Group (regional experience)
- Biggest block on best street (3,088km² in Fraser Zone)
- Main Commodity Nickel (stockpiles diminishing price rising)
- Cashed up (several years exploration funds)
- Positive aircore drilling and ground EM results
- Transformational Agreements July 2019
- Systematic exploration approach ongoing



PROJECT LOCATION





Rockford Project

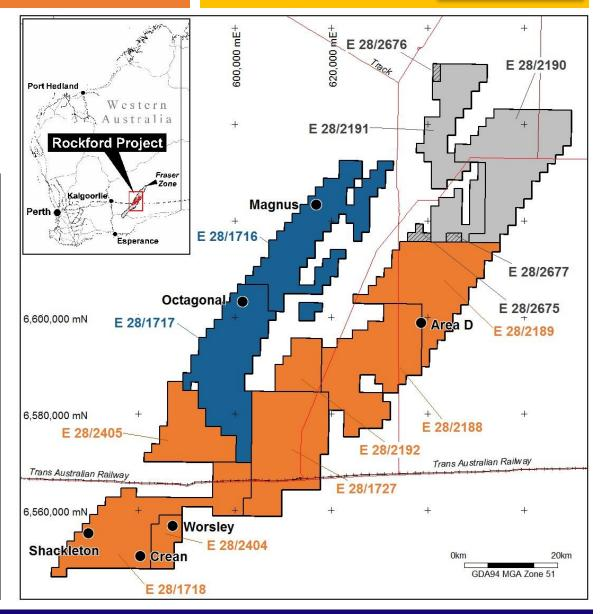
- Located in northern Fraser Range district
- 120km NE of Nova / 100km S of Tropicana
- 100% within Fraser Zone (19% of total area)
- Project potential for
 - Nova style Nickel-Copper
 - Tropicana style Gold
- Infrastructure access transport, power

ROCKFORD PROJECT – TRANSFORMATIONAL AGREEMENTS – CAP RAISE



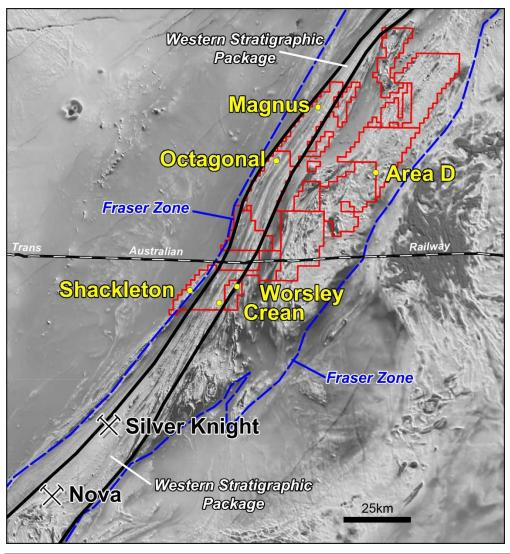
- Capital raise \$9.8M @ 3.6 cps to IGO
- New Creasy Group JVA @ 3.6 cps

JVA Title	Tenement	Ownership	Area km²
Rockford JVA 2019	E28/2190	IGO 60% / Creasy 30% / Legend 10%	355
Rockford JVA 2019	E28/2191	IGO 60% / Creasy 30% / Legend 10%	278
Legend/IGO JVA 2019	E28/2675	IGO 70% / Legend 30%	11.8
Legend/IGO JVA 2019	E28/2676	IGO 70% / Legend 30%	5.9
Legend/IGO JVA 2019	E28/2677	IGO 70% / Legend 30%	5.9
Ponton JVA 2019	E28/1716	Legend 70% / Creasy 30%	355
Ponton JVA 2019	E28/1717	Legend 70% / Creasy 30%	354
Ponton JVA 2015	E28/1718	Legend 70% / Creasy 30%	353
Ponton JVA 2015	E28/1727	Legend 70% / Creasy 30%	353
Rockford JVA 2015	E28/2188	Legend 70% / Creasy 30%	354
Rockford JVA 2015	E28/2189	Legend 70% / Creasy 30%	331
Rockford JVA 2015	E28/2192	Legend 70% / Creasy 30%	91
NA	E28/2404	Legend 100%	58.8
NA	E28/2405	Legend 100%	179.7



ROCKFORD PROJECT – TRANSFORMATIONAL AGREEMENTS – NEW JVA'S





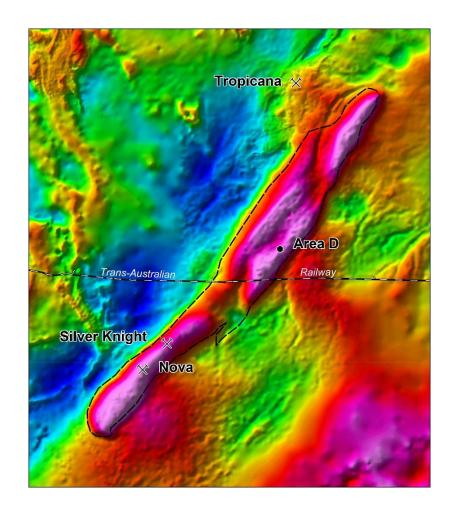
- New JVA with Creasy Group 70/30
 - Tenements contiguous with existing
 - > 709km² total project now 3088km²
 - Nickel-copper sulphides at Octagonal
 - Technical detail to follow in IER
 - Increased exposure to Western Stratigraphic Package
- Two new JVAs with Creasy Group & IGO
 - ➤ IGO technical & financial impetus
 - Legend interest now free carried to mining joint venture

Octagonal prospect: Massive sulphide containing pyrrhotite-pentlandite-chalcopyrite hosted in olivine bearing gabbronorite.

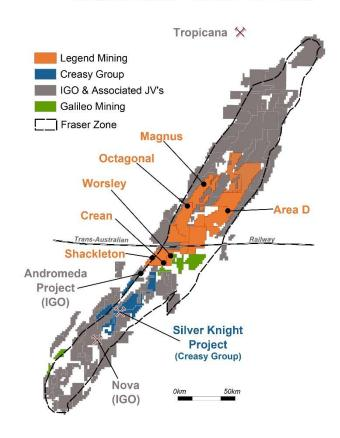
Drillhole OCT002: 0.36m @ 0.89% Ni, 0.29% Cu, 0.12% Co from 497.07m.







FRASER ZONE - MAIN PLAYERS



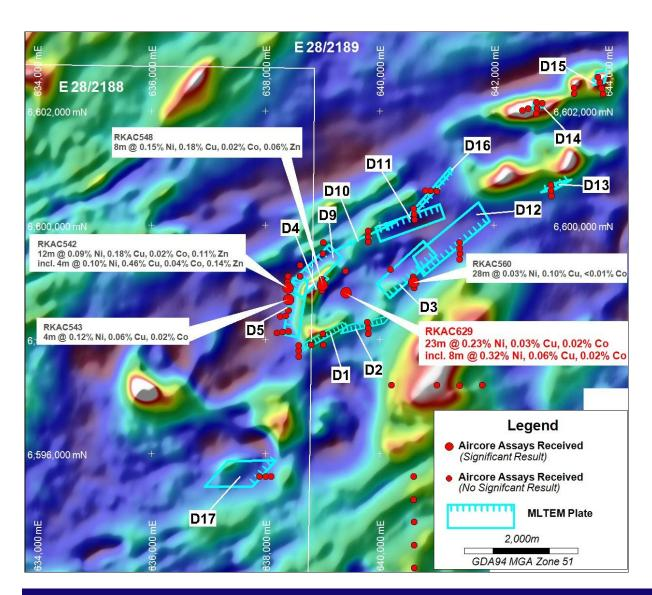
MAIN PLAYERS

- Legend
 Active & Funded
- Creasy Group
 Active & Private
- Independence ("IGO")
 Active & ~\$3B Mkt Cap
- Galileo Mining2018 IPO Creasy backed

- ✓ Regional spend producing results value add
- ✓ Leverage play is Legend

ROCKFORD PROJECT UPDATE – CURRENT PROGRAMMES





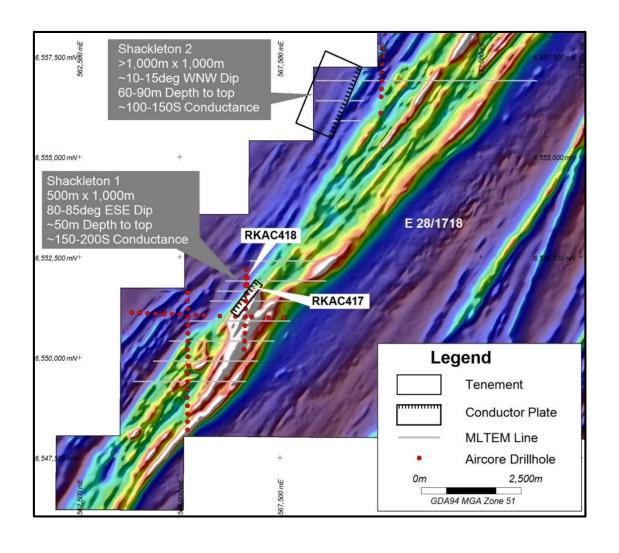
AREA D

2019 Aircore and Geophysical Modelling

- 60 hole aircore programme targeting modelled top of conductors for geological and geochemical information completed
- Multi-element geochemical analysis
- Geophysical modelling of MLTEM and gravity data to assist diamond drill planning
- Diamond Drilling

ROCKFORD PROJECT UPDATE – CURRENT PROGRAMMES





SHACKLETON PROSPECT

Same stratigraphic package as Andromeda (IGO)

2018 Programme

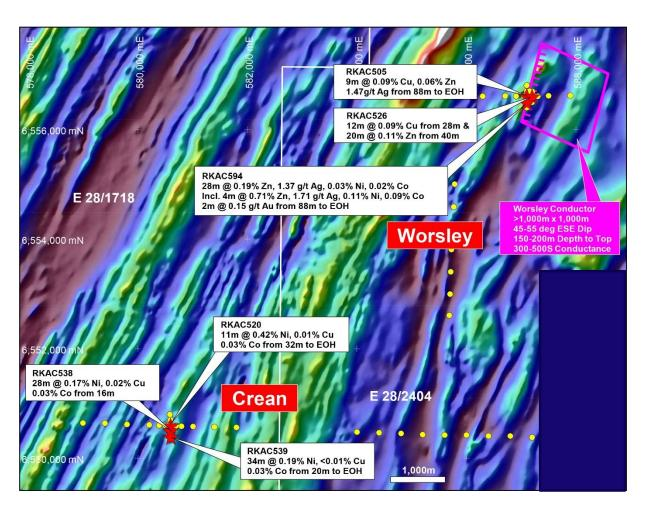
- Aircore drilling 51 holes, 1,621m
- Geochemical indications of VMS potential
- First innovative MLTEM surveys two conductors identified

2019 Planned Programme

RC/diamond drilling planned

ROCKFORD PROJECT UPDATE – CURRENT PROGRAMMES





WORSLEY AND CREAN PROSPECTS

2018 Programme

- Worsley 5 aircore holes over conductor RKAC505 – 9m @ 0.09% Cu, 0.06% Zn and 1.47g/t Au VMS potential
- Crean Regional line over mag low

2019 Programme

- Worsley Infill aircore drilling confirmed VMS potential
- Crean Infill aircore drilling confirmed Ni-Cu potential
- Innovative MLTEM planned at Worsley and Crean
- Diamond drill Worsley/(Crean?) conductors





2019

- Ongoing regional aircore programme – total to date 637 holes – 44,936m
- Continued systematic approach MLTEM, FLTEM, LF EM, IP surveys
- Follow up RC/DD testing









L-R: Legend MD Mark Wilson, IGO MD & CEO Peter Bradford and Creasy Group Mark Creasy

- Highly Prospective Rockford Project
 - Four years on ground <10% area first pass
 EM tested
- Systematic/persistent/committedgoing the distance!
- Well Funded
- Experienced Stable Team and JV Partners
- Grow Shareholder Value

ASX: LEG





THANK YOU