

IMPORTANT NOTICE AND DISCLAIMER

This Presentation contains summary information about the Company and its activities which is current as at the date of this Presentation. The information in this Presentation is of a general nature and does not purport to be complete nor does it contain all the information which a prospective investor may require in evaluating a possible investment in the Company or that would be required in a prospectus or product disclosure statement prepared in accordance with the requirements of the Corporations Act.

The historical information in this Presentation is, or is based upon, information that has been released to the Australian Securities Exchange (ASX). This Presentation should be read in conjunction with the Company's other periodic and continuous disclosure announcements lodged with the ASX, which are available at www.asx.com.au.

Forward-looking statements and forecasts

This Presentation contains certain "forward-looking statements" and comments about future matters. Forward-looking statements can generally be identified by the use of forward-looking words such as, "expect", "anticipate", "likely", "intend", "should", "could", "may", "predict", "plan", "propose", "will", "believe", "forecast", "estimate", "target" "outlook", "guidance" and other similar expressions within the meaning of securities laws of applicable jurisdictions. Indications of, and guidance or outlook on, future earnings or financial position or performance are also forward-looking statements. You are cautioned not to place undue reliance on forward-looking statements, and estimates in this Presentation speak only as of the date hereof and are based on assumptions and contingencies subject to change without notice, as are statements about market and industry trends, projections, guidance and estimates. Forward-looking statements are provided as a general guide only. The forward-looking statements contained in this Presentation are not indications, guarantees or predictions of future performance and involve known and unknown risks and uncertainties and other factors, many of which are beyond the control of the Company, and may involve significant elements of subjective judgement and assumptions as to future events which may or may not be correct.

There can be no assurance that actual outcomes will not differ materially from these forward-looking statements. A number of important factors could cause actual results or performance to differ materially from the forward-looking statements. The forward-looking statements are based on information available to the Company as at the date of this Presentation.

Except as required by law or regulation (including the ASX Listing Rules), the Company undertakes no obligation to supplement, revise or update forward-looking statements or to publish prospective financial information in the future, regardless of whether new information, future events or results or other factors affect the information contained in this Presentation.

Not financial product advice: This presentation is not financial product, investment advice or a recommendation to acquire the Company securities and has been prepared without taking into account the objectives, financial situation or needs of individuals. Before making an investment decision prospective investors should consider the appropriateness of the information having regard to their own objectives, financial situation and needs, and seek legal, taxation and financial advice appropriate to their jurisdiction and circumstances. The Company is not licensed to provide financial product advice in respect of its securities or any other financial products. Cooling off rights do not apply to the acquisition of the Company securities. The Company assumes that the recipient is capable of making its own independent assessment, without reliance on this document, of the information and any potential investment and will conduct its own investigation.

Disclaimer: The Company and its related bodies corporate and each of their respective directors, agents, officers, employees and advisers expressly disclaim, to the maximum extent permitted by law, all liabilities (however caused, including negligence) in respect of, make no representations regarding, and take no responsibility for, any part of this presentation and make no representation or warranty as to the currency, accuracy, reliability or completeness of any information, statements, opinions, conclusions or representations contained in this presentation. In particular, this presentation does not constitute, and shall not be relied upon as, a promise, representation, warranty or guarantee as to the past, present or the future performance of the Company.



CORPORATE **OVERVIEW** PANORAMIC RESOURCES LTD

Share price performance



Experienced Board and Management Team



NICHOLAS CERNOTTA Non-Executive Chair



REBECCA HAYWARD Non-Executive Director



VICTOR RAJASOORIAR Managing Director & CEO



PETER SULLIVAN Non-Executive Director



GILLIAN SWABY Non-Executive Director



GRANT DYKER Chief Financial Officer

Capital structure	Current*
Shares on Issue	2,051m
Options on Issue	28.5m
Share Price	A\$0.295
Market Capitalisation	A\$605m
Cash (31 Dec 2021)	A\$11.2m
Debt Drawn (31 Dec 2021)	US\$30m
Undrawn & Available Debt Facility (31 Dec 2021)	US\$15m
Enterprise Value	A\$634m
	*As at 22/03/22

Shareholder composition



■ Other

Institutional, High Net Worth & Retail

PATHWAY TO RESTART - COMPLETE

- Detailed feasibility study completed in April 2021
- ✓ Contractor mining and processing strategy executed
- ✓ Meaningful improvement in nickel price outlook
- ✓ Infrastructure well maintained and all permits in place
- ✓ US\$45M debt financing secured with US\$30M drawn
- Offtake agreement secured until February 2028

3	Trafigura	Offtake	agreement
---	-----------	---------	-----------

- 100% Savannah production
- Five-year offtake from 2023 2028
- Commences at end of Jinchuan offtake
- Attractive pavabilities

Kov	hiah	lights
IXE y	шуш	ngnta

Ni production	9,072t p.a.
Cu production	4,683t p.a.
Co production	676t p.a.
Life of Mine	12 years
All-in Cost ¹	A\$6.36/lb Ni
Pre-tax cashflow ²	A\$610M
Pre-tax NPV ₈ ²	A\$353M

LOM Metrics

Annual production: ~15,000tpa (NiEq)

Grade: 1.8% (NiEq)

Trafigura Finance facilities

- Secured US\$45m loan/revolving credit facilities
- No penalty for voluntary or early repayments
- No mandatory hedging

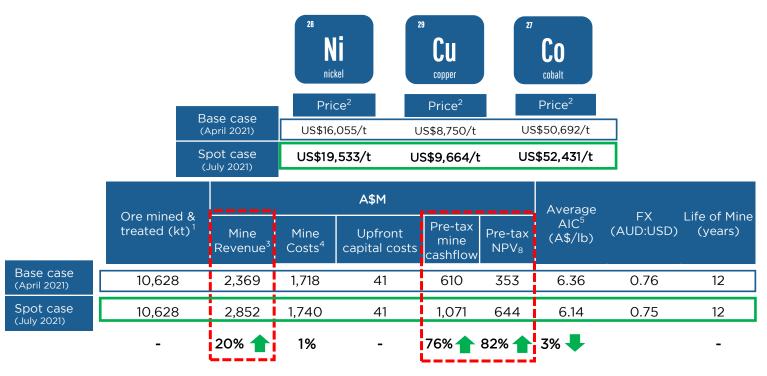
^{1.} All-in costs (AIC) are inclusive of all site and transport operating costs, capital costs, royalties, and net of by-product credits, but exclusive of corporate, funding and exploration costs.

2. Calculated using Base Case pricing of (US\$16,055/t Ni, US\$8,750/t Cu, US\$50,692/t Co) and AUD:USD rate of 0.76

^{3.} For full details refer ASX release 6 April 2021

ATTRACTIVE FINANCIAL METRICS

Excellent leverage to the electrification thematic and commodity price upside

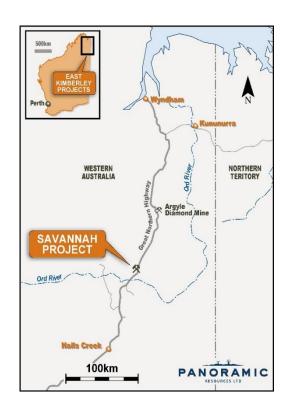


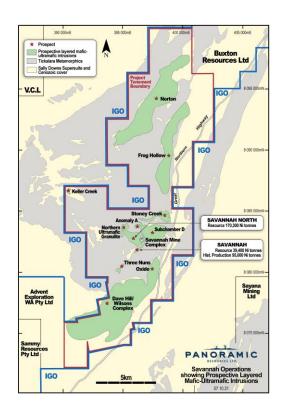
Refer to the announcement "Updated Savannah Ore Reserve and Mine Plan" dated 31 July 2020. All material assumptions underpinning the production targets, and the forecast financial information derived from those production targets, which are referred to in the original announcement, continue to apply and have not materially changed.

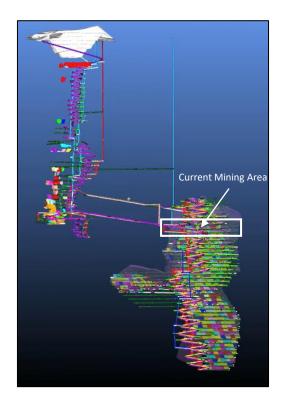
- 1. Life of mine production of 10,628 kt @ 1.23% Ni, 0.54% Cu, and 0.08%% Co.
- 2. Pricing based on 28 July 2021 (i.e. Ni US\$19,533/t, Cu US\$9,664/t, Co US\$52,431/t) and AUD:USD 0.75 FX . 3. Nickel + copper + cobalt
- 4. Total capital and operating costs
- 5. Payable Ni, inclusive of all site and transport operating costs, capital costs, royalties, and net of by-product credits, but exclusive of corporate, funding and exploration costs



SAVANNAH NICKEL-COPPER-COBALT PROJECT

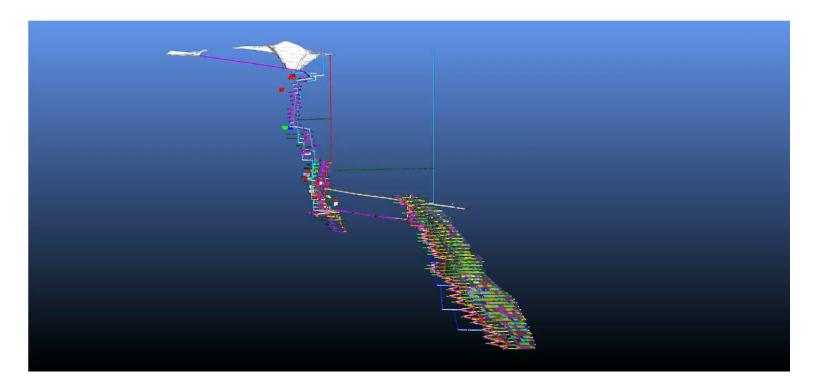








MINE LAYOUT (3D Video)





MINING OPERATIONS

- Underground mining since July 2021
- 4-year schedule of rates contract
- First stope mined in November (Sav Nth), ~16,000t with dilution of 7%
- Paste plant commissioned in December
- All required equipment now on site
- 6MW chiller plant commissioned
- Surface tele-remote underway
- All site employees and contractors are fully vaccinated
- State borders opening alleviates logistical and labour challenges
- 40,000t on ROM stockpile available for processing as of 1 March



Savannah North 1341 ore drive





Paste plant operational





Surface Tele-remoting



6MW Chiller Plant

PROCESSING OPERATIONS

- Initial mill rate of 50% (40,000t pm) as operation ramps up over 9 months
- 98.5% of the workforce WA based and fully manned
- Processing of ore commenced in October, with 123,682t processed by end of December Quarter (2nd qtr)
- Concentrate being produced @ 7% to 7.5% Ni in accordance with plan
- First and second shipments of concentrate departed 26 December (10,865t) and 11 February (9,409t)
- 3rd shipment early April
- Each 1,000t of concentrate shipped is ~ A\$2M in revenue (@US\$20K/t Ni)



Concentrate shed at Savannah mine site





Wyndham concentrate shed



Concentrate being unloaded at Wyndham Port



PANORAMIC RESOURCES LTD

First shipment of concentrate being loaded onto ship at Wyndham Port

FY22 EXPLORATION PLAN

Commitment of \$4M towards exploration programs in FY22

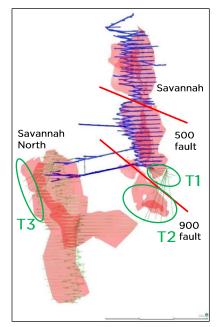
 FY22 exploration program consists of over 15,000 metres of drilling at surface and underground

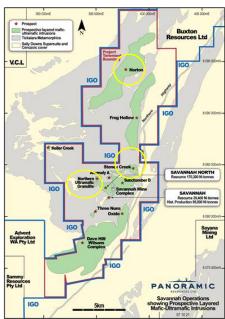
Underground (Savannah and Savannah North)

- T1 (Savannah above the 900 fault) planned H2 FY22
- T2 (Savannah below the 900 fault) planned H2 FY22
- T3 (Savannah North Eastern extensions) Underway

Surface

- Regional targets include:
 - Stoney Creek drill followed by downhole EM April 2022
 - Follow up of Northern Ultramafic Granulite April 2022
 - Norton Land access agreement completed, with heritage survey scheduled for FY23







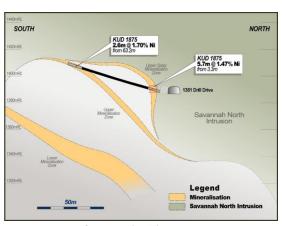
EXPLORATION PATHWAY TO EXTENDING MINE LIFE

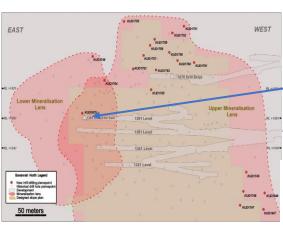
Savannah North exploration upside

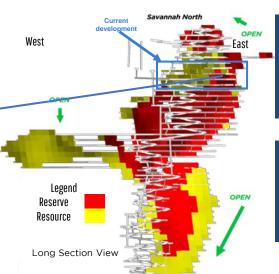
- A significant Inferred Resource sits adjacent to the current Ore Reserve and in close proximity to the planned underground workings
- Priority areas targeted to increase Savannah North Resource and Reserve base:
 - 1. Upper Zone up plunge to the east H2 FY22
 - 2. Upper Zone down plunge to the north-west H2 FY22
 - 3. Lower Zone down plunge to the north FY23+

New Nickel Zone Confirmed

- New zone of semi-massive sulphide mineralisation intersected during infill drilling (lower mineralisation lens)
- Discovery hole returns 5.7m @ 1.47% Ni, 0.63% Cu and 0.07% Co from 3.3m with grades similar to the overall Savannah Mineral Resource
- New splay proximal to the eastern zone of the Upper Mineralisation Lens at Savannah North in an area close to existing underground workings
- Assays returned for Resource Drilling of the primary target in the Upper Mineralisation Lens at Savannah North in line with expectations







Savannah North Reserves* 90,100t Ni 40,400t Cu 6,400t Co

Savannah North Resources* 170,300t Ni 71,100t Cu 11.600t Co

Cross Section View



Long Section View

BUILDING A BUSINESS FOCUSSED ON SUSTAINABILITY

Seeking to improve sustainability in production

- Class 1 nickel comprises ~30% of global supply, yet accounts for <10% of carbon emissions within the Nickel industry
- Reduction of carbon footprint is a key opportunity for the business to improve its sustainability performance
- Investigations into renewable energy pathways include:
 - Utilisation of existing nearby infrastructure (12MW hydro)
 - Solar farm with PAYG option (13.2MW)
 - Wind Turbine with PAYG option (4.5MW)
- Utilisation of EV fleet in underground mining would improve outcomes of health, safety, sustainability and reduce costs

Community Support programs

- Focussing on local employment within the community
- 'Bridge the Gap' rural education partnership with Teach Learn Grow
- Supporting communities in which we operate to bridge the education gap
- Royalties to Traditional Owners of \$14M+ since mining commenced



TLG exercise at Wyndham high school



Schematic of potential solar arra



Traditional smoking ceremony for operational restart

SUMMARY AND OUTLOOK

Safe restart of Savannah Focus on safe ramp up of Offtake agreements in place operations completed, backed operations following until 2028 with financing completion of first shipment package and strong balance by significant body of preparatory work to de-risk in December 2021 sheet Base case scenario equates to LOM¹ All-in Cost A\$6.14/lb Ni High quality, cash generative 12 year mine life with provides significant leverage nickel sulphide asset with attractive financial outcomes² to the demand outlook for near mine Resource extension NPV₈ of A\$644M and \$1,071M nickel potential in cashflow







APPENDICES

SAVANNAH PROJECT MINERAL RESOURCE ESTIMATE

Resource [Date	Metal	JORC Compliance	Measured		Indicated		Inferred		Total		Metal
	Date			Tonnes	(%)	Tonnes	(%)	Tonnes	(%)	Tonnes	(%)	Tonnes
Savannah (above 900F)	Apr 20	Nickel	2012	1,010,000	1.44	565,000	1.77	-	-	1,575,000	1.56	24,500
		Copper			0.80		1.44				1.03	16,200
		Cobalt			0.07		0.08				0.07	1,200
Savannah (below 900F)	Jun 15	Nickel	2012	-	-	780,000	1.64	125,000	1.72	905,000	1.65	14,900
		Copper			-		0.76		0.75	-	0.76	6,900
		Cobalt			-		0.10		0.09	-	0.10	900
Savannah North (Upper)	Apr 20	Nickel	2012	1,840,000	1.48	3,050,000	1.43	1,544,000	1.25	6,434,000	1.40	90,100
		Copper			0.66		0.57		0.42		0.56	35,900
		Cobalt			0.10		0.10		0.07		0.09	6,100
Savannah North (Lower)	Apr 20	Nickel	2012	-	-	2,654,000	1.84	958,000	1.67	3,612,000	1.79	64,800
		Copper			-		0.90		0.73		0.85	30,800
		Cobalt			-		0.13		O.11		0.12	4,500
Savannah North (Other)	Apr 20	Nickel	2012	46,000	1.71	414,000	1.34	470,000	1.93	930,000	1.66	15,400
		Copper			0.49		0.48		0.46		0.47	4,400
		Cobalt			0.12		0.09		0.12		0.11	1,000
Total		Nickel								13,456,000	1.56	209,800
		Copper									0.70	94,200
		Cobalt									0.10	13,700



SAVANNAH PROJECT MINERAL RESOURCE ESTIMATE

Qualifying Statements and Notes:

Refer to ASX announcement dated 7 May 2020 covering the Savannah Project May 2020 Mineral Resource update for detailed assumptions and estimation methodologies.

Figures have been rounded and therefore may not add up exactly to the reported totals.

All Mineral Resources are inclusive of Ore Reserves.

Mineral Resource cut-off grade is 0.50% Ni.

Cross references to previous Company ASX announcements:

Savannah (above 900F) – refer to ASX announcement of 30 September 2019, titled "Mineral Resources and Ore Reserves at 30 June 2019" Savannah (below 900F) – refer to ASX announcement of 30 September 2015, titled "Mineral Resources and Ore Reserves at 30 June 2015" Savannah North – refer to ASX announcement of 24 August 2016, titled "Major Resource Upgrade for Savannah North"

No New Information or Data

The Mineral Resource estimate tabled above for Savannah (below 900F), have been previously reported and the relevant market announcements cross referenced. Except where stated otherwise, the Company confirms that it is not aware of any new information or data that materially affects the information included in the relevant market announcements and, in the case of estimate of Mineral Resources, that all material assumptions and technical parameters underpinning the estimate in the relevant market announcement continue to apply and have not materially changed.

Ni Equivalent References

References to Ni equivalent contained metal in Mineral Resources and Ore Reserves is based on assumed metal prices as noted in footnotes and calculated using the formula Ni Eq kt = (Ni kt * Ni price + Cu kt * Cu price + Co kt * Co price) / Ni price. Ni equivalent grade % in Mineral Resources are calculated using the formula Ni Eq % = Ni Eq kt / Total Mineral Resource tonnes. It is the Company's opinion that all elements included in the metal equivalent calculation have a reasonable potential of being recovered and sold. Metallurgical recoveries for all metals are assumed to be equal.



SAVANNAH PROJECT ORE RESERVE ESTIMATE

Ore Reserve	Makal	Proved		Proba	ble	Total		Matal Tanna	
	Metal	Tonnes	(%)	Tonnes	(%)	Tonnes	(%)	Metal Tonnes	
Savannah	Nickel	1,233,000	0.95	-	-	1,233,000	0.95	11,700	
	Copper		0.66		-		0.66	8,100	
	Cobalt		0.05		-		0.05	600	
Savannah North	Nickel	1,795,000	1.21	5,246,000	1.28	7,041,000	1.28	90,100	
	Copper		0.54		0.57		0.57	40,400	
	Cobalt		0.09		0.09		0.09	6,400	
Total	Nickel	3,028,000	1.10	5,246,000	1.28	8,274,000	1.23	101,800	
	Copper		0.59		0.57		0.59	48,500	
	Cobalt		0.07		0.09		0.08	7,000	



SAVANNAH PROJECT ORE RESERVE ESTIMATE

Qualifying Statements and Notes:

Calculations have been rounded to the nearest 1,000t of ore, 0.01% Metal grade and 100t of metal.

Savannah & Savannah North Ore Reserve average cut-off (NSR) of \$135/t.

No New Information or Data

The Mineral Reserve estimate tabled above for Savannah has been previously reported on 22 July 2021. The Company confirms that it is not aware of any new information or data that materially affects the information included in the relevant market announcement and, in the case of estimate of Mineral Reserves, that all material assumptions and technical parameters underpinning the estimate in the relevant market announcement continue to apply and have not materially changed.

Ni Equivalent References

References to Ni equivalent contained metal in Mineral Resources and Ore Reserves is based on assumed metal prices as noted in footnotes and calculated using the formula Ni Eq kt = (Ni kt * Ni price + Cu kt * Cu price + Co kt * Co price) / Ni price. Ni equivalent grade % in Mineral Resources are calculated using the formula Ni Eq % = Ni Eq kt / Total Mineral Resource tonnes. It is the Company's opinion that all elements included in the metal equivalent calculation have a reasonable potential of being recovered and sold. Metallurgical recoveries for all metals are assumed to be equal.

Competent Person Statement

The information in this presentation that relates to Ore Reserves for Savannah and Savannah North is based on information compiled by or reviewed by Shane McLeay. Mr McLeay is a fellow of the Australasian Institute of Mining and Metallurgy (AusIMM) and is a Principal Mining Engineer and full-time employee of Entech Consulting based in Perth, Western Australia.

