NICKEL

RIU Conference Presentation

Peter Harold Managing Director & CEO 15 February 2022 POSEIDON BLACK SWAN DECLINE MARCH 1996 25

"Safe Swan - Productive Swan"

Disclaimer and Competent Person Statement



Disclaimer

This presentation is for information purposes only. It has been prepared for the purpose of providing general information about Poseidon Nickel Limited ("Poseidon"). It should not be considered as an offer, invitation, solicitation or recommendation to subscribe for or purchase any securities in Poseidon in any jurisdiction. It is not recommended that any person makes an investment decision in relation to Poseidon in reliance on this presentation material. This presentation does not constitute financial product advice and has been prepared without taking into account the recipient's investment objectives, financial circumstances or particular needs and the opinions and recommendations in this presentation are not intended to represent recommendations of particular investments to particular persons. Recipients should seek professional advice when deciding if an investment is appropriate. All securities transactions involve risks, which include (among others) the risk of adverse or unanticipated market, financial or political developments.

This presentation contains forecasts and forward-looking statements. Such statements are predictions only based on available data which maybe unreliable and is subject to inherent risks and uncertainties. Investors are cautioned that forward-looking statements are not guarantees of future performance and accordingly investors are cautioned not to put undue reliance on forward-looking statements due to the inherent uncertainty therein, which could cause actual values, results, performances or achievements to differ materially from those expressed, implied or projected in this presentation.

This overview does not purport to be all-inclusive or to contain all information which its recipients may require in order to make an informed assessment of the project prospects. Each of Poseidon, its officers, employees and advisers expressly disclaims any responsibility for the accuracy or completeness of the material contained in this presentation and excludes all liability, direct, indirect or consequential for any loss or damage which may be suffered by any person as a consequence of any information in this presentation or any error or omission there from. Poseidon accepts no responsibility to update any person regarding any inaccuracy, omission or change in information in this presentation.

Competent Person Statements

The information in this report that relates to Exploration Results is based on, and fairly represents, information compiled and reviewed by Mr Andrew Pearce, who is an employee of Poseidon Nickel, and is a Member of The Australian Institute of Geoscientists

The information in this report which relates to the Black Swan Mineral Resource is based on, and fairly represents, information compiled by Mr David Reid who is a full-time employee of Golder Associates Pty Ltd and who is a Fellow of the Australasian Institute of Mining and Metallurgy. The information in this report which relates to the Black Swan Ore Reserve is based on, and fairly represents, information compiled by Mr Francois Bezin who is a full-time employee of IMC Mining and is a Member of the Australasian Institute of Mining and Metallurgy.

The information in this report which relates to the Golden Swan Mineral Resource is based on, and fairly represents, information compiled by Mr Andrew Pearce, Exploration Manager, who is a full-time employee at Poseidon Nickel, and is a Member of The Australian Institute of Geoscientists and Mr Ian Glacken who is a full-time employee of Optiro Pty Ltd and is a Fellow of the Australian Institute of Mining and Metallurgy.

The information in this report which relates to the Silver Swan Mineral Resource is based on, and fairly represents, information compiled by Mr Steve Warriner, Chief Geologist, who was a full-time employee at Poseidon Nickel, and is a Member of The Australian Institute of Geoscientists and Mr Kahan Cervoj who is a full-time employee of Optiro Pty Ltd and is a Fellow of the Australasian Institute of Mining and Metallurgy. The information in this report which relates to the Silver Swan Ore Reserve is based on, and fairly represents, information compiled by Mr Matthew Keenan who is a full-time employee of Entech Pty Ltd and is a Member of the Australasian Institute of Mining and Metallurgy.

The information in this report which relates to the Lake Johnston Mineral Resource is based on, and fairly represents, information compiled by Mr Steve Warriner, Chief Geologist, who was a full-time employee at Poseidon Nickel, and is a Member of The Australian Institute of Geoscientists and Mr David Reid who is a full-time employee of Golder Associates Pty Ltd and is a Fellow of the Australasian Institute of Mining and Metallurgy. The information compiled by Mr Matthew Keenan who is a full-time employee of Entech Pty Ltd and is a Member of the Australasian Institute of Mining and Metallurgy.

The information in this presentation which relates to the Silver Swan Tailings Mineral Resource Resources is based upon details compiled by Ian Glacken, who is a Fellow of the Australasian Institute of Mining and Metallurgy and the Australian Institute of Geoscientists. Ian Glacken is an employee of Optiro Pty Ltd and has sufficient experience which is relevant to the style of mineralisation and the deposit under consideration, and to the activity which he is undertaking to qualify as a Competent Person as defined in the 2012 edition of the Australasian Code for Reporting of Exploration Results, Mineral Resources and Ore Reserves (the JORC Code).

The information in the updated Gold Tailings Project which relates to Mineral Resources is based upon details compiled by Ian Glacken, who is a Fellow of the Australasian Institute of Mining and Metallurgy and the Australian Institute of Geoscientists. Ian Glacken is an employee of Optiro Pty Ltd and has sufficient experience which is relevant to the style of mineralisation and the deposit under consideration, and to the activity which he is undertaking to qualify as a Competent Person as defined in the 2012 edition of the Australasian Code for Reporting of Exploration Results, Mineral Resources and Ore Reserves (the JORC Code).

The Company is not aware of any new information or data that materially affects the information in the relevant market announcements. All material assumptions and technical parameters underpinning the estimates in the relevant market announcements continue to apply and have not materially changed.

Mr Pearce, Mr Warriner, Mr Cervoj, Mr Glacken Mr Reid, Mr Bezin and Mr Keenan all have sufficient experience which is relevant to the style of mineralisation and type of deposits under consideration and to the activity which they are undertaking to qualify as a Competent Person as defined in the 2012 Edition of the 'Australasian Code for Reporting of Exploration Results, Mineral Resources and Ore Reserves' (the JORC Code 2012). Mr Pearce, Mr Warriner, Mr Cervoj, Mr Glacken and Mr Keenan have consented to the inclusion in the report of the matters based on his information in the form and context in which it appears.

The Australian Securities Exchange has not reviewed and does not accept responsibility for the accuracy or adequacy of this release

Forward Looking Statements

This release contains certain forward looking statements including nickel production targets. Often, but not always, forward looking statements can generally be identified by the use of forward-looking words such as "may", "will", "except", "intend", "plan", "estimate", "anticipate", "continue", and "guidance", or other similar words and may include, without limitation, statements regarding plans, strategies and objectives of management, anticipated production and expected costs. Indications of, and guidance on future earnings, cash flows, costs, financial position and performance are also forward-looking statements

Forward looking statements, opinions and estimates included in this announcement are based on assumptions and contingencies which are subject to change, without notice, as are statements about market and industry trends, which are based on interpretation of current market conditions. Forward looking statements are provided as a general guide only and should not be relied on as a guarantee of future performance.

Forward looking statements may be affected by a range of variables that could cause actual results or trends to differ materially. These variations, if materially adverse, may affect the timing or the feasibility and potential development of the Golden Swan underground mine.

The Poseidon Story



Western Australian focused		2Mtpa processing plant		
Experienced exploration and development team	Combined Nickel Resources ~400kt Ni ¹ and Growing	at Black Swan 1.5Mtpa processing plant at Lake Johnston (both on C&M)	Gold Tailings Project containing 180koz Au + option to treat another 62koz Au BFS completed ¹	Targeting nickel production during 1Q 2023
Three quality nickel sulphide assets	Golden Swan and	Golden Swan	<u></u>	\$

Capital Structure, Shareholders and Share Price



%

11.9%

4.6%

3.1%

2.7%

2.2%

2.1%

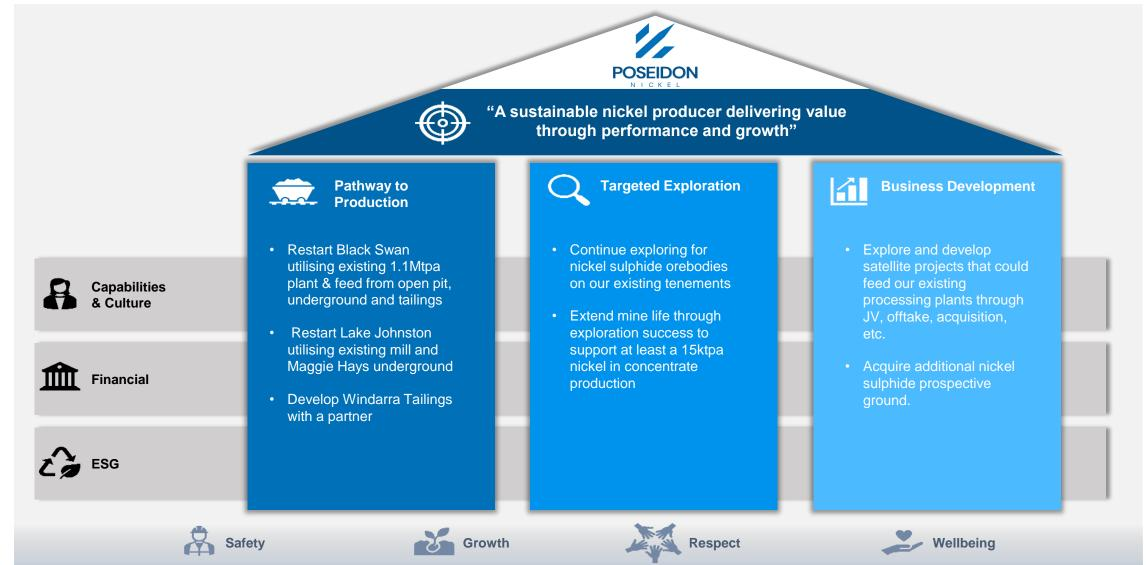
Capital Structure/Enterprise Value	Significant Holders		
ASX Code	POS	Black Mountain Metals	
Shares on Issue	3.064B	Wyloo Metals	
Share Price (14 February 2022)	\$0.096	Citicorp Nominees	
Market Cap	~\$294M	HSBC Custody Nominees	
Cash (31 December 2021)	~\$22M	BNP Paribas Nominees	
		Private Investor	

Share Price Performance



Corporate Strategy





Executive Team

 Peter Harold – Managing Director & CEO



 Brendan Shalders - Chief Financial Officer & Joint Company Secretary

 David Maxton – Project Director



- Anthony Caputo GM Maintenance & Registered Manager for Black Swan

 Andy Pearce – Exploration Manager

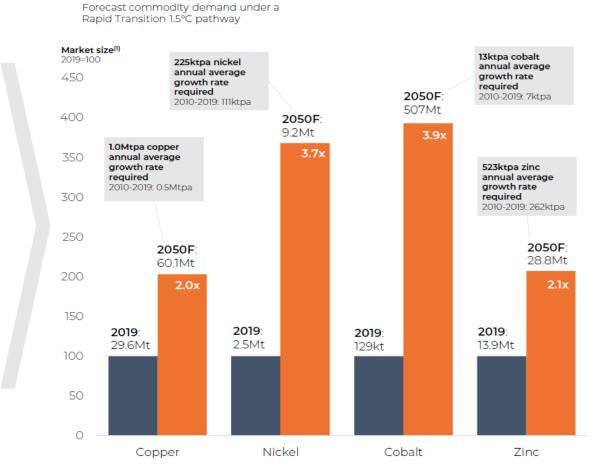
 Craig Jones – GM Mining (starts 28 February 2022)











... needs significant metals supply growth ...

Jelled annual average change in demand from 2020 to date 2020 – 4 December 2020). Copper demand

Black Swan Project





Project Overview

History


- Black Swan Production 5.9Mt @ 0.7% Ni for 41kt Ni
- Silver Swan Production 2.7Mt @ 5.1% Ni for 137.5kt Ni
- Total production 178.5kpta Ni in concentrate

Existing Resources & Infrastructure

- Silver Swan underground 16kt Ni* (grade 9.5%)¹
- Golden Swan underground 6.3kt Ni* (grade 3.9%)²
- Silver Swan Tailings 6.2kt Ni & 460t Co³
- Black Swan open pit & stockpiles -179kt Ni* (grade 0.6%)¹
- 2.2 Mtpa processing plant and associated infrastructure

Current Focus – FILL THE MILL

- BFS on 1.1 Mtpa processing circuit and ore feed sources
- Ore sources Black Swan pit, Silver Swan tailings, high grade Golden Swan and Silver Swan
- Continuing to explore for more Ni (both underground and open pit)



Plans to refurbish and de-rate to 1.1Mtpa throughput

^{*} Contained Ni Metal

- ¹ Mineral Resources Statement Table 1 attached.
- ² See ASX release 27 Oct 2021
- ³ see ASX release 15 Sept 2021



Resources Summary



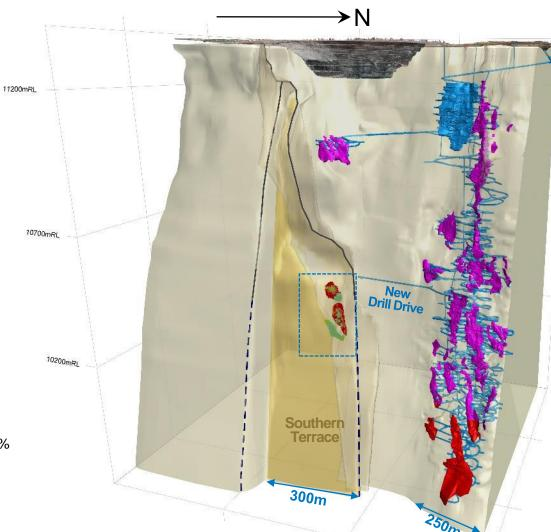
The Company is undertaking exploration programs to define a larger Mineral Resource to feed a longer life project

Prospectivity of the Southern Terrace remains down plunge from Golden Swan

Golden Swan Drill Intercept Max Ni >0.5%
 Golden Swan EM Plates
 Mine Areas
 August 2019 Mineral Resource Shapes
 Footwall Surface

Underground Development

Proposed Underground Development



Silver Swan Tailings

September 2021 Mineral Resources: 6Kt Ni

11200mRL

Black Swan

Pit Production: 5.9Mt @ 0.7%Ni for 41Kt Ni August 2019 Mineral Resources: 179Kt Ni

10700mRL

Golden Swan

New discovery October 2021 Mineral Resources: 6Kt Ni

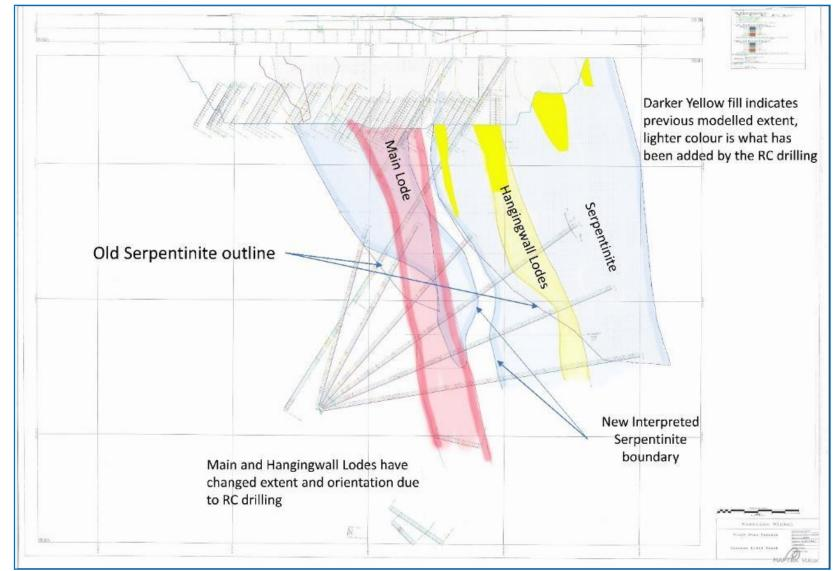
Silver Swan

UG Production: 2.7Mt @ *5.1%Ni for 137.5Kt Ni* August 2019 Mineral Resources: 16Kt Ni

Silver Swan Reserve 130Kt @ 5.2% Ni for 6,600t Ni

Opportunity to Increase Resource - Black Swan Open Pit





11340N section highlights changes to serpentinite and mineralisation extents from the 2019 RC program

Opportunity to Increase Resource – Silver Swan



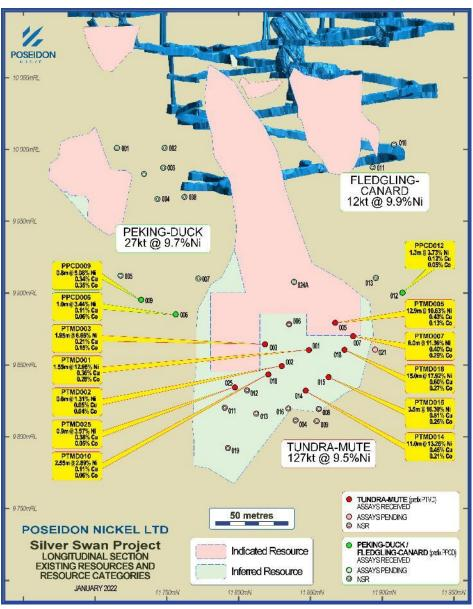
The Silver Swan resource drilling program has returned a number of high grade intersections in the Inferred zone:

- PTMD005 12.9m at 10.63% Ni from 241.1m, including 5.9m at 17.44% Ni¹
- PTMD007: 6m at 11.36% Ni from 257m, including 0.8m at 16.70% Ni and 1.45m at 18.22% Ni¹
- PTMD014: 11m at 13.26% Ni from 288m, including 9m at 15.31% Ni¹
- PTMD015: 3.5m at 16.30% Ni from 287.9m, including 1.5m at 6.91% Ni¹
- PTMD018: 15.0m at 17.92% Ni from 265m, including 2.2m at 19.74% Ni and 1.5m at 21.20% Ni¹

This program was designed to convert Inferred Resources to Indicated and mine studies will then confirm a mining inventory and a potential JORC Reserve upgrade

¹ Refer to ASX announcement "High Grade Intersections at Silver Swan" released 20 December 2021

Long Section of recent intersections in and around Tundra-Mute and Peking Duck



Fill The Mill Strategy – 1.1 Mtpa





Blending feed sources can be complicated. Metallurgy studies on feed blends is crucial to optimise Ni recovery and ensuring a marketable product

Greater than 5 years project life

Refurbishment: 6 months, capex \$22.1M¹



1.1Mtpa circuit, opex \$29.40/t¹ diesel power, \$26.00/t grid power

Inflationary pressures on cost estimates noted in recent feasibility studies (i.e. Liontown, Bardoc)

Marketable Concentrate

Target concentrate specifications

- Ni grade 10% or greater
- Fe:MgO greater than 3:1
- Arsenic below 5,000ppm Offtake terms
- Offtake terms have improved recently
- Higher quality concentrate will command better offtake terms

Smeltable concentrates have impurity restrictions, product specs need to be within rejection limits

Fill the Mill Indicative Timetable as at January 2022



BIG MILL 1.1 MTPA	Mar Q22	Jun Q22	Sep Q22	Dec Q22	Mar Q23
ORE SOURCES					
GOLDEN SWAN					
Mining Study (Inventory/Reserve) DSO Discussions	Workstream completed and	d Maiden Resource annour	nced 27-Oct-21		
SILVER SWAN					
Resource Upgrade Drilling Mining Study / Reserve Estimate	*////////////////////////////////////				
BLACK SWAN DISSEMINATED OPEN PIT					
Mining Study Upgrade Open Pit Resource Drilling					
SILVER SWAN TAILINGS					
Metallurgical Testwork					
PROCESS PLANT (1.1mtpa option)					
Ore Blend Metallurgical Testwork Bankable Feasibility Study 2 nd Preliminary Economic Assessment Regulatory Approvals Final Investment Decision		April 2022	Mid Jul 2022		
PROJECT DEVELOPMENT					
Plant Refurbishment Open Pit Dewatering Underground Mine Development Open Pit Mine Development					
Ore Commissioning					

Note: proposed timeline could change subject due to delays in completing proposed workstreams, factors outside the control of the Company or micro economic considerations like commodity prices and exchange rates.

Lake Johnston





Project Overview

History

- Emily Ann 1.5Mt @ 3.5% Ni mined and processed between 2001-2007
- Maggie Hays initial Resource of 12.3Mt @ 1.5%Ni, mined and processed between 2008-2013
- 11.5Mt ore mined and processed to produce +100kt Ni*

Current resources & infrastructure

- Maggie Hay 3.5Mt @ 1.5% Ni for 52kt Ni¹
- 1.5Mtpa process plant (on C&M)
- GR Engineering plant refurb estimate of \$31M² and opex of \$36/t²

Exploration & Development Plans

- NewExco exploration targeting completed, 1st phase drilling program of 15,000m planned, POW submitted, targeting commencement in Q2 2022
- Update mining study on Maggie Hays
- Undertake BFS





Lake Johnston 1.5Mtpa processing plant

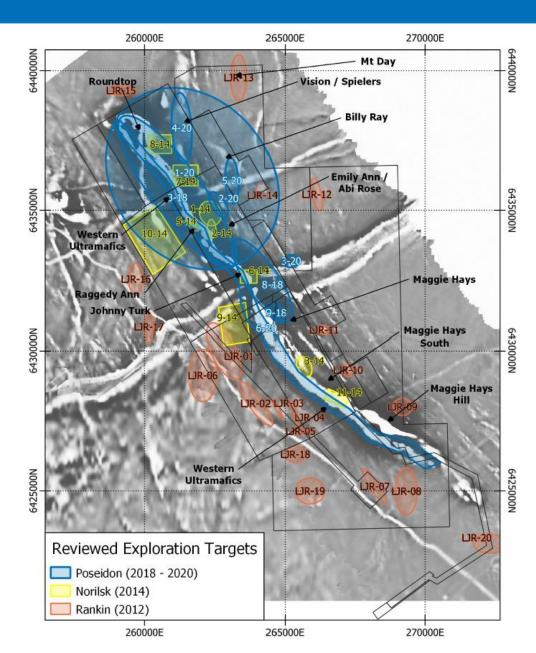
*Contained Ni metal

¹ Reference Mineral Resources Statement Table 1 attached

² Refer to ASX Announcement "Lake Johnston GR Engineering Study Completed" dated 27 January 2022. Capex and opex estimates to +/-20% accuracy

Lake Johnston – NewExco Review of Exploration Targets





Work undertaken by NewExco

• NewExco reviewed a number of prior studies into the exploration potential at Lake Johnston and confirmed a number advanced targets

Targets Identified

- Abi Rose Extension Drilling
- Maggie Hays drilling for Resource Expansion based on the reopening of the Maggie Hay underground operation
- Emily Ann/Abi Rose type intrusions relogging to identify and locate parts of the ultramafic intrusive system that may have been overlooked
- Vision/Spielers Surface EM/Drilling these areas have encountered nickel sulphides in the past, proving the prospectivity of the area
- Western Komatiite/Roundtop Surface Sampling/Drillinga valid target in an underexplored area with high prospectivity

Next Steps

- Western Ultramafic drilling program being designed for PoW submission
- Targeting exploration to commenced 1st half CY2022

Mt Windarra





Project Overview



History

- Discovered in 1969 and mined from 1974-1983
- 8Mt mined and processed to produce 84kt Ni*

Current resources & infrastructure

- Mt Windarra 71.5kt Ni* (grade 1.64%)¹
- Cerberus Nickel 69kt Ni* (grade 1.5%)¹
- South Windarra 8kt Ni* (grade 0.98%)¹
- Gold Tailings contains ~180,000 oz/Au Resource²
- July 2021 BFS on Gold Tailings Project² confirmed low risk, low capex & opex

Future activities – Gold tailings & nickel production focus

Gold

- DFS completed July 2021²-53koz recoverable, free cash \$30.6M, IRR 50%
- Argonaut PCF seeking partners for the development, indicative offers due 14 February 2022
 Nickel
- Plan to update studies on mining Mt Windarra and trucking to Black Swan or Leinster

*Contained Ni metal

¹ Refer Mineral Resource Statement attached Table 2

² Refer to ASX Announcement "Robust BFS completed for Windarra Gold tailings Project" dated 23 July 2021

³ Refer to ASX Announcement "Poseidon to acquire rights to treat Lancefield gold tailings" dated 17 August 2020

Value Add to Fill the Mill Strategy

Fill The Mill

- Current plan Refurbish existing mill, de-• rated to 1.1 Mtpa throughput and feed with low, high grade and tailings
- More Black Swan continue to drill test the Black Swan disseminated mineralised zone to increase quantity of serpentinite ore
- **Other feeds** evaluate trucking Windarra ore to Black Swan and/or third-party feeds
- Further exploration success continue to explore for high grade sulphide mineralisation



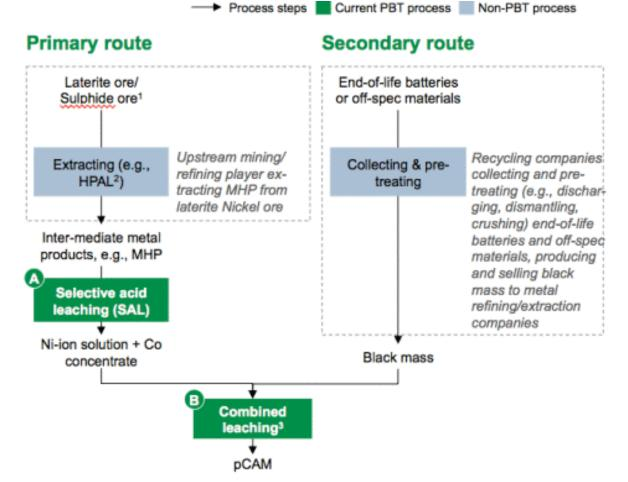
Poseidon has entered into a MOU¹ with Pure Battery Technologies to evaluate the establishment of a regional nickel refinery producing battery metals in WA

Pure Battery Technologies

 Pure Battery Technologies (PBT) is an international nickel and cobalt refiner in Germany (via an affiliated company)

Recent news

- Preliminary leach testwork by PBT demonstrates that Black Swan concentrates could be suitable feed material for the proposed pCAM hub project in Kalgoorlie
- The leaching testwork achieved >90% extraction of nickel and >95% extraction of cobalt²



¹ Refer to ASX Announcement "MOU signed to investigate battery metarials refinery in WA" dated 13 October 2021. ² Refer to ASX Announcement "Excellent Nickel Extraction at Black Swan Concentrates" dated 3 February 2022.

Key Deliverables – Pathway to Production in 2023

Black Swan

- Convert Golden Swan Resource to Reserve
- Grow Silver Swan Indicated Resource and convert to Reserve
- Increase serpentinite mining inventory in the Black Swan Open Pit
- Continue to explore for high-grade mineralisation
- Complete BFS on 1.1Mtpa processing plant fed from combination of open pit, underground, Silver Swan tailings and stockpiles
- FID by July 2022 and commissioning of mill during 1Q 2023

Mt Windarra

- Study option of trucking ore to Black Swan or Leinster
- Find suitable partner for the gold tailings asset

Lake Johnston

- Commence drilling on exploration targets
- Update mining and processing studies on Maggie Hays orebody and 1.5Mtpa mill





NICKEL

Peter Harold Managing Director & CEO

T: +61 (0) 6167 6600 E: admin@poseidon-nickel.com.au W: poseidon-nickel.com.au ASX:POS





Table 1: Nickel Projects Mineral Resource Statement

				MINERAL RESOURCE CATEGORY											
	JORC Complianc	Cut Off		INDICATED)		INFERRED				-	TOTAL			
Nickel Sulphide	Complianc	Grade	Tonnes	Ni%	Ni Metal	Tonnes	Ni%	Ni Metal	Tonnes	Ni%	Ni Metal	Co%	Co Metal	Cu%	Cu Metal
Resources	C C		(Kt)	Grade	(t)	(Kt)	Grade	(t)	(Kt)	Grade	(t)	Grade	(t)	Grade	(t)
BLAC	K SWAN PR	DJECT													
Black Swan	2012	0.40%	9,600	0.68	65,000	21,100	0.54	114,000	30,700	0.58	179,000	0.01	4,200	NA	-
Silver Swan	2012	4.50%	108	9.4	10,130	61	9.7	5,900	168	9.5	16,030	0.19	316	0.4	679
Golden Swan	2012	1.00%	111.6	4.7	5,200	48.4	2.2	1050	160	3.9	6,250	0.08	123	0.3	480
LAKE	JOHNSTON	PROJECT													
Maggie Hays	2012	0.80%	2,600	1.6	41,900	900	1.17	10,100	3,500	1.49	52,000	0.05	1,800	0.1	3,400
WIND	DARRA PRO	ECT													
Mt Windarra	2012	0.90%	922	1.56	14,000	3,436	1.66	57,500	4,358	1.64	71,500	0.03	1,200	0.13	5,700
South Windarra	2004	0.80%	772	0.98	8,000	-	-	-	772	0.98	8,000	NA	-	NA	-
Cerberus	2004	0.75%	2,773	1.25	35,000	1,778	1.91	34,000	4,551	1.51	69,000	NA	-	0.08	3,600
ΤΟΤΑ	TOTAL														
Total Ni, Co, Cu Resources	2004 & 2012		16,887	1.04	179,230	27,275	0.81	222,550	44,209	0.9	401,780	0.02	7,639	0.03	13,859

	Table 1B. Si	Iver Swan Tail	ings Resource	e - September	2021					
Zone		Measured								
	Tonnes	Ni%	Ni t	Cu%	Co ppm	Fe%	MgO%	As%	S%	Density
1	280,600	0.75	2,118	0.02	283	16.7	8.81	0.04	7.56	2.84
2	394,365	1.04	4,082	0.06	967	26.1	4.71	0.17	13.56	3.09
Total	674,964	0.92	6,201	0.04	683	22.2	6.42	0.11	11.06	2.98

Table 2: Gold Tailings Project Mineral Resource Statement

Table 2.1 Windarra Gold Tailings Project North and South Dams Mineral Resource – JORC 2012 Tabulation								
INDICATED								
	Tonnes (t)	AU (g/t)	Au (oz)	Ag (g/t)	As (ppm)	CU (ppm)	Ni (%)	
North Dam	3,902,000	0.78	98,000	1.9	1,805	365	975	
South Dam	850,000	0.50	14,000	0.6	645	355	2,533	
Total	4,752,000	0.73	112,000	1.7	1,600	363	1,250	

Table 2.2 Windarra Gold Tailings Project Central Dam Mineral Resource – JORC 2012 Tabulation

	INDICATED							
	Tonnes (t)	AU (g/t)	Au (oz)	As (ppm)	CU (ppm)	Ni (%)		
Central	6,198,000	0.37	74,000	435.0	270	0.3		

Table 3: Nickel Project Ore Reserve Statement

	1000		ORE RESERVE CATEGORY	
Nickel Sulphide Reserves	JORC Compliance			
	Compliance	Tonnes (kt)	Ni % Grade	Ni Metal (t)
Silver Swan Project				
Silver Swan Underground	2012	130	5.2	6,800
Silver Swan Open Pit	2012	3,370	0.63	21,500
Total Ni Reserves	2012	3,500	0.81	28,300

Table 1 – Nickel Resource Table

Black Swan Resource as at 22 Jul 2014 (ASX announcement "Poseidon Announces Black Swan Mineral Resource" 4 Aug 2014)

Silver Swan Resource as at 5 Aug 2019 (ASX announcement "Silver Swan Resource Upgrade..." 5 Aug 2019)

Maggie Hays Resource as at 17 Mar 2015 (ASX announcement "50% Increase in Indicated Resources at Lake Johnston" 17 Mar 2015)

Golden Swan Resource as at 27 Oct 2021 (ASX Announcement "Golden Swan Maiden Resource" 27 Oct 2021)

Mt Windarra Resource as at Nov 2014 (ASX announcement "Poseidon Announces Revised Mt Windarra Resource" 7 Nov 2014)

South Windarra and Cerberus Resource as at 30 Apr 2013 (ASX announcement "Resource Increase of 25% at Windarra Nickel Project" 1 Dec 2011)

The Company is not aware of any new information or data that materially affects the information in the relevant market announcements. All material assumptions and technical parameters underpinning the estimates in the relevant market announcements continue to apply and have not materially changed.

Table 1B – Silver Swan Tailings Resource

Silver Swan Tailings Resources as at 15 September 2021 (ASX Announcement "Silver Swan Tailings – Maiden Resource Estimate" 15 September 2021)

Table 2.1 Windarra Gold Tailings Project JORC2012 Mineral Resource

The Windarra Tailings estimate for North and South Dams has been reported based on the following: •no cut-off grade has been used to report the resource, as potential mining method dictates removal of the entire dams. •a dry bulk in situ density of 1.6 t/m³ has been used to derive tonnages. •resource numbers in Table 2.1 may not sum exactly due to rounding.

Table 2.2 Windarra Central Dam JORC2012 Mineral Resource

The Windarra Tailings estimate for the Central Dam has been reported based on the following:

•No cut-off grade has been used to report the resource, as the potential mining method dictates removal of the entire dam down to a specified elevation.

•The mineralisation has been reported above a flat elevation of 446 mRL; there are tailings below this level but these have been shown by drilling to contain no gold, and it is anticipated that the proposed mining method will not treat material below this elevation.

•A dry bulk in situ density of 1.6 t/m³ has been used to derive tonnages.

•Resource totals may not sum exactly due to rounding.

Windarra Gold Tailings Resource as at 22 June 2020 (see ASX announcement "Gold Tailings Resource at Windarra updated to JORC 2012 Indicated" 22 Jun 2020). The Company is not aware of any new information or data that materially affects the information in the relevant market announcements. All material assumptions and technical parameters underpinning the estimates in the relevant market announcements continue to apply and have not materially changed.

Table 3 – Nickel Reserve Table

Silver Swan Underground Reserve as at 26 May 2017 (ASX announcement "Silver Swan Definitive Feasibility Study" 26 May 2017).

Black Swan Open Pit Reserve as at 5 Nov 2014 (ASX announcement "Poseidon Announces Black Swan Ore Reserve" 5 Nov 2014).

The Company completed an upgrade to the Silver Swan Indicated Resource in 2019 which was based upon the 2015 Silver Swan Resource Estimate (refer Table 1 above). At this point it is not known the impact the updated to the Silver Swan Resource will have on the Silver Swan Reserve.

The Company is not aware of any other new information or data that materially affects the information in the relevant market announcements for the Black Swan Open Pit Reserve. All material assumptions and technical parameters underpinning the estimates in the relevant market announcements continue to apply and have not materially changed.