Corporate Directory

ASX Code: POS Shares on Issue: 2,638M Market Cap: ≈\$140M Cash & equivalents at 30 Sept 2019 \$56.5M

Board of Directors

Non-Executive Chairman Geoffrey Brayshaw

Non-Executive Directors Felicity Gooding Karl Paganin

> Interim CEO David Riekie

CFO & Joint Company Secretary Brendan Shalders

Joint Company Secretary Andrea Betti

Key Shareholders

Black Mountain Metals: 19.8% Squadron Resources: 17.1%

Key Operating Nickel Assets (100%)

Black Swan/Silver Swan Lake Johnston Windarra

Principal & Registered Office

Unit 8 Churchill Court 331-335 Hay Street Subiaco 6008 Western Australia

T: +61 8 6167 6600 F: +61 8 6167 6649 E: admin@poseidon-nickel.com.au W: www.poseidon-nickel.com.au

BLACK SWAN UNDERGROUND RC DRILLING FINAL ASSAY RESULTS 27 NOVEMBER 2019

HIGHLIGHTS

- Final assay results received from last 4 holes of the recently completed underground RC drilling trial
- Significant intercepts include:
 - 28.0m @ 0.95% Ni (PBSC012 from 96m) including 13.5m @ 1.27% Ni
 - 31.5m @ 1.00% Ni (PBSC012 from 133.5m) including 18.0m @ 1.20% Ni
 - 28.5m @ 1.07% NI (PBSC011 from 172.5m) including 6m @ 1.61% Ni and 7.5m @ 1.31% Ni
- Additional mineralisation confirmed below the Black Swan Open Pit presenting an exploration opportunity beyond the current mine plan
- Continuation and improvement of R&D trial now under consideration



Figure 1 - Underground RC Drilling on 11340 North Section

Poseidon Nickel (ASX: POS, "the Company") is pleased to announce assay results from the last 4 holes of the underground Reverse Circulation (RC) drill trial at Black Swan. The program comprised of 2,481m of drilling from the Gosling Access Drive, 350m below surface.

The trial has provided the Company with an excellent opportunity to develop a robust exploration technique to rapidly and accurately assess the Black Swan Deposit.

Interim CEO David Riekie commented "The development of the Underground RC drill system has enabled our geological team to gain better definition and geological appreciation of the Black Swan disseminated mineralisation below the open pit.

More importantly, the mineralisation is in close proximity to the current Silver Swan workings and evidently continues beyond the current Black Swan Mineral Resource. Exploration in this area presents the Company with a significant opportunity beyond the current mine plan. We anticipate being able to further refine the underground large-bore drilling technique in the future to take full advantage of the benefits it brings."

Drilling Results

The underground RC drilling has confirmed the continuity of the known lodes below the open pit. All assays for the 11340N Section have now been received. Significant intersections are presented in Table 1 with the corresponding locations depicted in Figure 2 below.

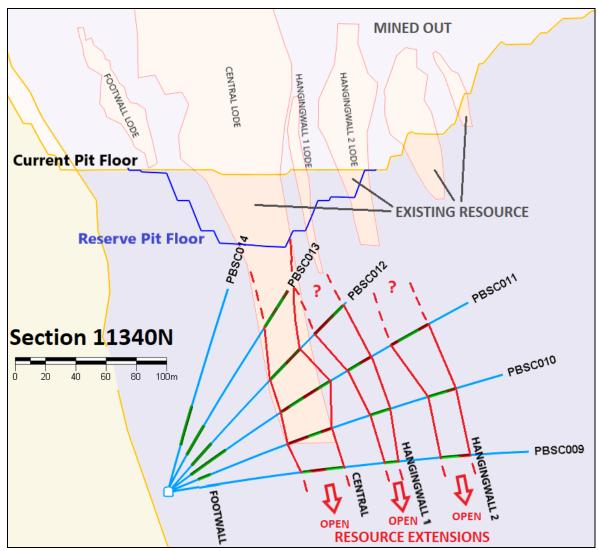


Figure 2 – Drill hole and intercept locations below the existing open pit

Footwall Lode

Hole ID	m From	m To	Interval	Ni%	Cu%	Co%	MgO%	S%	True Width
PBSC010	18	27	9	0.84	0.03	0.02	34.05	0.58	9
PBSC011	15	43.5	28.5	0.73	0.03	0.02	34.33	0.59	22
PBSC012	19.5	39	19.5	0.74	0.03	0.02	34.26	0.40	16
PBSC013	24	46.5	22.5	0.71	0.03	0.02	33.74	0.40	16
PBSC014	28.5	55.5	27	0.63	0.03	0.02	33.11	0.57	16
Central Lod	le								
Hole ID	m From	m To	Interval	Ni%	Cu%	Co%	MgO%	S%	True Width
PBSC009	87	114	27	0.78	0.03	0.01	31.55	1.03	26
including	91.5	103.5	12	0.94	0.05	0.02	31.92	1.11	11
PBSC010	75	112.5	37.5	0.84	0.04	0.02	34.82	1.28	37
including	81	96	15	0.93	0.05	0.02	33.99	1.74	15
and	105	112.5	7.5	1.27	0.05	0.02	34.95	1.25	7
PBSC011	87	126	39	0.82	0.04	0.01	34.13	0.90	35
including	88.5	94.5	6	0.93	0.05	0.02	34.74	1.41	5.5
and	105	117	12	1.13	0.05	0.01	33.51	1.14	11
PBSC012	96	124.5	28.5	0.95	0.04	0.02	34.12	1.13	23
including	111	124.5	13.5	1.27	0.06	0.02	32.90	1.30	11
PBSC013	132	151.5	19.5	0.96	0.04	0.01	36.29	0.98	n/a (part)

Table 1 – 11340 North RC Significant Intercepts

Hangingwall 1 Lode

including

and

132

145.5

138

151.5

6

6

Hole ID	m From	m To	Interval	Ni%	Cu%	Co%	MgO%	S%	True Width
PBSC009	141	150	9	0.90	0.04	0.01	30.63	0.85	9
PBSC010	139.5	153	13.5	0.64	0.03	0.01	37.43	0.51	13
PBSC011	139.5	157.5	18	0.92	0.04	0.01	32.68	0.69	17
including	148.5	157.5	9	1.11	0.05	0.02	34.87	0.89	8
PBSC012	133.5	165	31.5	1.00	0.05	0.01	34.21	0.78	30
including	138	156	18	1.20	0.06	0.02	34.13	0.97	17

1.32

1.09

0.05

0.06

0.02

0.02

34.32

36.39

1.47

1.04

5

n/a (part)

Hangingwall 2 Lode

Hole ID	m From	m To	Interval	Ni%	Cu%	Co%	MgO%	S%	True Width
PBSC009	178.5	198	19.5	0.84	0.04	0.01	36.00	0.74	19
including	190.5	198	7.5	1.10	0.05	0.02	35.68	0.99	7
PBSC010	190.5	198	7.5	0.95	0.04	0.02	34.31	0.77	7
PBSC011	172.5	201	28.5	1.07	0.04	0.01	35.24	0.84	25
including	172.5	178.5	6	1.61	0.07	0.02	35.42	1.35	5
and	193.5	201	7.5	1.31	0.06	0.02	34.99	0.98	7

Geological Interpretation

Several mineralised lodes that were mined in the Black Swan Open Pit have been intersected during the recent drill campaign, confirming continuity of these lodes within the broader Black Swan mineralised envelope below the current pit workings. Previously this continuity could only be inferred from historical diamond drilling due to their wider spacing and inconsistent assay results; whereas the closely spaced RC drill holes collared from underground now provides more certainty of the continuity, grade and orientation of mineralisation.

Up-hole RC drilling was restricted in height (extension) for safety reasons, as the open pit is currently being dewatered, but still contains a significant volume of water. The 70m high gap between the base of the pit and the top of the underground RC drilling "fan" is proposed to be explored upon completion of pit dewatering

Technical Interpretation of Results

Sample QAQC for 11340N Ring

Duplicate samples from the rotary splitter were analysed at a ratio of 1 in 10 to test for any issues related to the wet sampling technique. No issues were discovered and the Company can conclude that there is no bias or misrepresentation of sample material reporting to the splitter. An XY plot of duplicate versus original samples is presented in Figure 3.

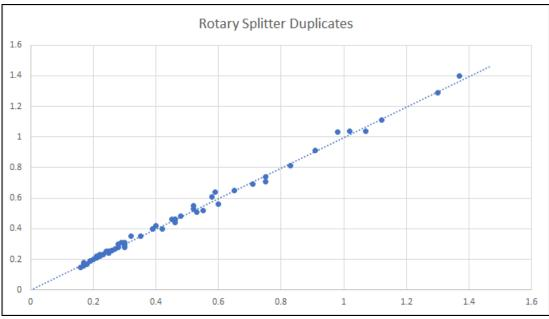


Figure 3 - XY Plot of duplicate vs original samples from the rotary splitter

Twinning of Historical Diamond Drill Holes

Poseidon's adaption of the underground RC technique to nickel exploration has introduced a greater level of certainty of the grade and continuity of mineralisation than could previously be interpreted from the historical diamond drilling.

In previous announcements the Company had alluded to a geological phenomenon called "nugget effect" (see ASX announcement "Black Swan Underground RC Drilling First Assay Results" released 14 October 2019). The blebby nature of the Black Swan mineralisation can lead to a greater variance between drill hole intercept grades in smaller bore drilling such as the historical diamond holes. This can lead to less certainty around the location, boundaries and grade of mineralisation.

The underground RC technique introduced a 600% increase in hole volume and thus a similar increase in sample size to help combat this natural grade variation. Figure 4 below compares historical diamond drill composite intersections drilled on the 11340 North section with the composite intersections obtained by

the underground RC technique. As predicted by sampling theory, the assayed intersections obtained by the underground RC drilling show greater consistency of width and grade when compared to the historical diamond core. In addition, the underground RC technique allows for the rapid drilling of more closely spaced holes, which further assist in the interpretation and evaluation of mineralisation for use in an underground mining scenario.

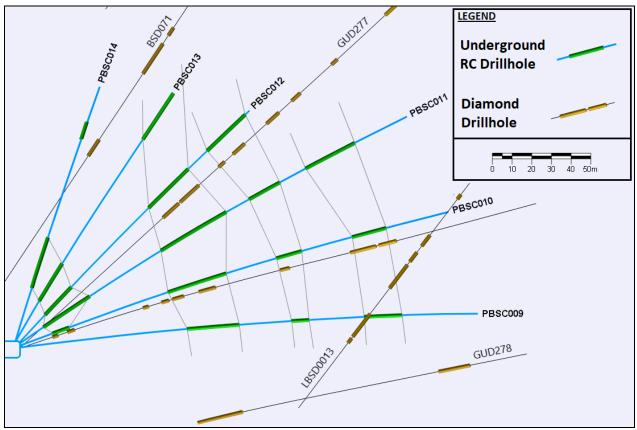


Figure 4 - RC significant intercepts juxtaposed against historical diamond drill composites

Next Steps - Technical

A full technical review will now commence on all data collected during the underground RC drill trial, including all engineering and sampling aspects of the program which will assist with future trials and continuous improvement of the drilling and sampling technique.

David Riekie Interim CEO

For further information contact David Riekie: + 61 (0)8 6167 6600.

Hole ID	Easting	Northing	RL	Depth	Dip	Azi (Mine)
PBSC009	10166.5	11340	11018	237	10.0	89.8
PBSC010	10166.5	11340	11019	231	23.3	89.2
PBSC011	10166.5	11340	11020	231	36.0	88.5
PBSC012	10165.7	11340	11020.5	168	50.6	88.3
PBSC013	10164.7	11340	11021	151.5	62.3	86.5
PBSC014	10163.7	11340	11021	136.5	75.7	84.3

Table 2 - Collar and Survey Details

Table 3 - Assay Details

HoleId	mFrom	mTo	Interval	SampleNo	Ni	Cu	Со	Mg	S
PBSC009	0	1.5	1.5	P0936A	0.38	0.00	0.01	21.35	0.16
PBSC009	1.5	3	1.5	P0937A	0.32	0.00	0.01	20.76	0.02
PBSC009	3	4.5	1.5	P0938A	0.30	0.00	0.01	21.43	0.00
PBSC009	4.5	6	1.5	P0939A	0.24	0.00	0.01	21.44	0.02
PBSC009	6	7.5	1.5	P0940A	0.25	0.00	0.01	21.21	0.01
PBSC009	7.5	9	1.5	P0941A	0.20	0.00	0.01	16.67	0.03
PBSC009	9	10.5	1.5	P0942A	0.00	0.00	0.00	2.42	0.43
PBSC009	10.5	12	1.5	P0943A	0.20	0.00	0.01	15.50	0.19
PBSC009	12	13.5	1.5	P0944A	0.24	0.00	0.01	19.44	0.29
PBSC009	13.5	15	1.5	P0945A	0.25	0.00	0.01	20.89	0.20
PBSC009	15	16.5	1.5	P0946A	0.27	0.00	0.01	20.61	0.17
PBSC009	16.5	18	1.5	P0947A	0.49	0.03	0.02	20.42	0.30
PBSC009	18	19.5	1.5	P0948A	0.62	0.03	0.02	20.08	0.30
PBSC009	19.5	21	1.5	P0949A	0.38	0.00	0.01	21.01	0.52
PBSC009	21	22.5	1.5	P0951A	0.30	0.00	0.01	20.54	0.39
PBSC009	22.5	24	1.5	P0952A	0.44	0.00	0.01	20.89	0.35
PBSC009	24	25.5	1.5	P0953A	0.51	0.00	0.01	21.51	0.63
PBSC009	25.5	27	1.5	P0954A	0.27	0.00	0.01	21.75	0.07
PBSC009	27	28.5	1.5	P0955A	0.20	0.00	0.01	21.41	0.00
PBSC009	28.5	30	1.5	P0956A	0.31	0.00	0.02	21.01	0.09
PBSC009	30	31.5	1.5	P0957A	0.22	0.00	0.01	21.54	0.02
PBSC009	31.5	33	1.5	P0958A	0.29	0.00	0.01	21.34	0.04
PBSC009	33	34.5	1.5	P0959A	0.22	0.00	0.01	21.23	0.02
PBSC009	34.5	36	1.5	P0960A	0.25	0.00	0.01	20.99	0.04
PBSC009	36	37.5	1.5	P0961A	0.19	0.00	0.01	21.49	0.03
PBSC009	37.5	39	1.5	P0962A	0.20	0.00	0.01	21.20	0.02
PBSC009	39	40.5	1.5	P0963A	0.23	0.00	0.01	21.08	0.02
PBSC009	40.5	42	1.5	P0964A	0.21	0.00	0.01	21.35	0.01
PBSC009	42	43.5	1.5	P0965A	0.22	0.00	0.01	21.84	0.01
PBSC009	43.5	45	1.5	P0966A	0.43	0.00	0.02	21.03	0.25
PBSC009	45	46.5	1.5	P0967A	0.91	0.01	0.02	19.50	1.35
PBSC009	46.5	48	1.5	P0968A	0.53	0.00	0.01	21.24	0.48
PBSC009	48	49.5	1.5	P0969A	0.19	0.00	0.01	21.53	0.08
PBSC009	49.5	51	1.5	P0970A	0.18	0.00	0.01	21.20	0.05
PBSC009	51	52.5	1.5	P0971A	0.17	0.00	0.01	20.82	0.06
PBSC009	52.5	54	1.5	P0972A	0.18	0.00	0.01	21.49	0.08
PBSC009	54	55.5	1.5	P0973A	0.18	0.00	0.01	21.65	0.04
PBSC009	55.5	57	1.5	P0974A	0.16	0.00	0.01	21.33	0.04
PBSC009	57	58.5	1.5	P0976A	0.16	0.00	0.01	21.48	0.03
PBSC009	58.5	60	1.5	P0977A	0.44	0.01	0.01	21.37	0.33
PBSC009	60	61.5	1.5	P0978A	0.54	0.02	0.02	20.92	0.62
PBSC009	61.5	63	1.5	P0979A	0.41	0.01	0.02	21.12	0.48
PBSC009	63	64.5	1.5	P0980A	0.17	0.00	0.01	21.50	0.08
PBSC009	64.5	66	1.5	P0981A	0.68	0.00	0.02	19.69	1.13
PBSC009	66	67.5	1.5	P0982A	0.24	0.00	0.01	20.59	0.36
PBSC009	67.5	69	1.5	P0983A	0.53	0.01	0.02	20.12	0.74
PBSC009	69	70.5	1.5	P0984A	0.24	0.00	0.01	20.81	0.28

Page	7
------	---

HoleId	mFrom	mTo	Interval	SampleNo	Ni	Cu	Со	Mg	S
PBSC009	70.5	72	1.5	P0985A	0.27	0.01	0.01	20.35	0.28
PBSC009 PBSC009	70.5	73.5	1.5	P0985A	0.27	0.01	0.01	20.33	0.28
PBSC009 PBSC009	73.5	75	1.5	P0980A P0987A		0.02	0.02		0.87
					0.63			20.02	
PBSC009	75	76.5	1.5	P0988A	0.33	0.01	0.01	19.59	0.35
PBSC009	76.5	78	1.5	P0989A	0.61	0.02	0.02	19.35	0.82
PBSC009	78	79.5	1.5	P0990A	0.47	0.01	0.02	20.35	0.54
PBSC009	79.5	81	1.5	P0991A	0.54	0.02	0.02	19.69	0.80
PBSC009	81	82.5	1.5	P0992A	0.36	0.01	0.01	20.27	0.63
PBSC009	82.5	84	1.5	P0993A	0.53	0.03	0.02	20.94	0.88
PBSC009	84	85.5	1.5	P0994A	0.47	0.02	0.02	21.00	0.78
PBSC009	85.5	87	1.5	P0995A	0.50	0.02	0.02	20.71	0.96
PBSC009	87	88.5	1.5	P0996A	0.76	0.02	0.02	18.72	1.81
PBSC009	88.5	90	1.5	P0997A	0.56	0.03	0.02	19.43	1.25
PBSC009	90	91.5	1.5	P0998A	0.50	0.03	0.02	20.54	0.82
PBSC009	91.5	93	1.5	P0999A	1.09	0.07	0.03	19.59	1.94
PBSC009	93	94.5	1.5	P1001A	0.99	0.06	0.02	20.65	1.17
PBSC009	94.5	96	1.5	P1002A	0.62	0.03	0.01	20.17	0.68
PBSC009	96	97.5	1.5	P1003A	0.60	0.02	0.02	19.96	0.66
PBSC009	97.5	99	1.5	P1004A	0.61	0.04	0.01	18.57	0.59
PBSC009	99	100.5	1.5	P1005A	1.25	0.05	0.02	17.00	1.33
PBSC009	100.5	102	1.5	P1006A	1.59	0.06	0.02	18.35	1.63
PBSC009	102	103.5	1.5	P1007A	0.80	0.03	0.02	19.72	0.86
PBSC009	103.5	105	1.5	P1008A	0.40	0.02	0.01	20.83	0.34
PBSC009	105	106.5	1.5	P1009A	0.36	0.00	0.01	21.32	0.31
PBSC009	106.5	100.5	1.5	P1010A	0.60	0.00	0.01	18.04	0.92
PBSC009	100.5	109.5	1.5	P1011A	0.35	0.00	0.01	16.98	0.32
PBSC009	109.5	105.5	1.5	P1012A	1.29	0.08	0.01	18.45	1.25
PBSC009 PBSC009	109.5	112.5	1.5	P1012A P1013A	0.80	0.08	0.02	18.43	0.91
PBSC009 PBSC009	112.5	112.5	1.5	P1013A P1014A	0.80	0.03	0.02	15.72	1.68
PBSC009 PBSC009	112.5	114	1.5	P1014A P1015A	0.21	0.03	0.02	20.92	0.17
		115.5							
PBSC009	115.5		1.5	P1016A	0.27	0.00	0.01	19.35	0.17
PBSC009	117	118.5	1.5	P1017A	0.28	0.00	0.01	20.51	0.18
PBSC009	118.5	120	1.5	P1018A	0.21	0.00	0.01	21.40	0.09
PBSC009	120	121.5	1.5	P1019A	0.22	0.00	0.01	21.02	0.06
PBSC009	121.5	123	1.5	P1020A	0.29	0.00	0.01	21.08	0.13
PBSC009	123	124.5	1.5	P1021A	0.97	0.05	0.02	21.08	0.84
PBSC009	124.5	126	1.5	P1022A	1.25	0.05	0.02	20.79	1.10
PBSC009	126	127.5	1.5	P1023A	0.21	0.02	0.01	16.71	0.34
PBSC009	127.5	129	1.5	P1024A	0.70	0.04	0.01	20.34	0.57
PBSC009	129	130.5	1.5	P1026A	0.53	0.02	0.01	18.78	0.39
PBSC009	130.5	132	1.5	P1027A	0.41	0.02	0.01	18.05	0.35
PBSC009	132	133.5	1.5	P1028A	0.28	0.01	0.01	19.13	0.18
PBSC009	133.5	135	1.5	P1029A	0.48	0.02	0.01	20.34	0.42
PBSC009	135	136.5	1.5	P1030A	0.16	0.00	0.01	19.73	0.07
PBSC009	136.5	138	1.5	P1031A	0.23	0.00	0.01	20.68	0.11
PBSC009	138	139.5	1.5	P1032A	0.23	0.01	0.01	22.60	0.14
PBSC009	139.5	141	1.5	P1033A	0.34	0.05	0.01	22.95	0.25
PBSC009	141	142.5	1.5	P1034A	0.85	0.02	0.02	22.08	0.66
PBSC009	142.5	144	1.5	P1035A	1.02	0.03	0.02	20.92	0.88
PBSC009	144	145.5	1.5	P1036A	1.40	0.07	0.02	17.78	1.46
PBSC009	145.5	147	1.5	P1037A	0.93	0.04	0.01	16.97	0.86
PBSC009	147	148.5	1.5	P1038A	0.65	0.03	0.01	16.10	0.62
PBSC009	148.5	150	1.5	P1039A	0.56	0.03	0.01	17.02	0.59
PBSC009	150	151.5	1.5	P1040A	0.30	0.01	0.01	18.78	0.24
PBSC009	151.5	153	1.5	P1041A	0.69	0.02	0.01	20.89	0.54
PBSC009	151.5	154.5	1.5	P1042A	0.28	0.02	0.01	22.26	0.16
PBSC009 PBSC009	154.5	156	1.5	P1042A	0.20	0.00	0.01	21.96	0.10
PBSC009 PBSC009	156	157.5	1.5	P1043A	0.21	0.01	0.01	22.44	0.13
PBSC009 PBSC009	157.5	157.5	1.5	P1044A P1045A	0.21	0.00	0.01	23.14	0.13
F B3C009	137.5	122	1.5	F1045A	0.21	0.00	0.01	23.14	0.15

HoleId

PBSC010

PBSC010

PBSC010

PBSC010

4.5

6

7.5

9

3

4.5

6

7.5

1.5

1.5

1.5

1.5

P1103A

P1104A

P1105A

P1106A

0.30

0.26

0.23

0.00

0.00

0.00

0.00

0.00

0.01

0.01

0.01

0.00

21.75

21.11

18.10

2.13

0.01

0.01

0.01

0.34

mTo

Interval

SampleNo

mFrom

PBSC010	1.5	3	1.5	P1102A	0.22	0.00	0.01	20.84	0.01
PBSC010 PBSC010	1.5	3	1.5	P1101A P1102A	0.21	0.00	0.01	21.03	0.01
HoleId PBSC010	mFrom 0	mTo 1.5	1.5	SampleNo P1101A	Ni 0.21	Cu 0.00	Co 0.01	Mg 21.03	S 0.01
PBSC009	235.5	237	1.5 Interval	P1099A SampleNo	0.20	0.00	0.01	21.82 Mg	0.06 S
PBSC009	234	235.5	1.5	P1098A	0.20	0.00	0.01	21.80	0.05
PBSC009	232.5	234	1.5	P1097A	0.19	0.00	0.01	20.33	0.04
PBSC009	231	232.5	1.5	P1096A	0.19	0.00	0.01	20.48	0.04
PBSC009	229.5	231	1.5	P1095A	0.18	0.00	0.01	20.73	0.05
PBSC009	228	229.5	1.5	P1094A	0.19	0.00	0.01	20.66	0.07
PBSC009	226.5	228	1.5	P1093A	0.20	0.00	0.01	21.08	0.06
PBSC009	225	226.5	1.5	P1092A	0.17	0.00	0.01	20.69	0.06
PBSC009	223.5	225	1.5	P1091A	0.19	0.00	0.01	20.82	0.05
PBSC009	222	223.5	1.5	P1090A	0.17	0.00	0.01	20.17	0.05
PBSC009	220.5	222	1.5	P1089A	0.17	0.00	0.01	20.28	0.05
PBSC009	219	220.5	1.5	P1088A	0.18	0.00	0.01	20.87	0.05
PBSC009	217.5	219	1.5	P1087A	0.19	0.00	0.01	21.85	0.06
PBSC009	216	217.5	1.5	P1086A	0.24	0.00	0.01	22.56	0.07
PBSC009	214.5	216	1.5	P1085A	0.20	0.01	0.01	22.19	0.06
PBSC009	213	214.5	1.5	P1084A	0.18	0.00	0.01	21.52	0.05
PBSC009	211.5	213	1.5	P1083A	0.20	0.00	0.01	22.45	0.06
PBSC009	210	211.5	1.5	P1082A	0.20	0.00	0.01	22.14	0.08
PBSC009	208.5	210	1.5	P1081A	0.28	0.01	0.01	22.32	0.15
PBSC009	207	208.5	1.5	P1080A	0.21	0.00	0.01	22.50	0.09
PBSC009	205.5	207	1.5	P1079A	0.18	0.00	0.01	20.84	0.08
PBSC009	204	205.5	1.5	P1078A	0.21	0.00	0.01	21.99	0.09
PBSC009	202.5	202.5	1.5	P1077A	0.29	0.00	0.01	22.23	0.12
PBSC009	201	202.5	1.5	P1076A	0.22	0.00	0.01	22.50	0.12
PBSC009	199.5	201	1.5	P1074A	0.22	0.00	0.01	22.78	0.13
PBSC009	198	199.5	1.5	P1073A	0.29	0.01	0.02	22.25	0.19
PBSC009	196.5	198	1.5	P1072A	1.02	0.03	0.02	21.04	0.93
PBSC009 PBSC009	195.5	196.5	1.5	P1070A	1.02	0.04	0.02	21.31	0.70
PBSC009 PBSC009	192	195.5	1.5	P1009A P1070A	0.83	0.07	0.02	21.33	0.70
PBSC009 PBSC009	190.5	192	1.5	P1068A P1069A	1.22	0.00	0.02	21.94	1.13
PBSC009 PBSC009	189	190.5	1.5	P1067A P1068A	1.22	0.05	0.01	21.79	1.13
PBSC009 PBSC009	187.5	189	1.5	P1066A P1067A	0.91	0.04	0.02	21.83	0.82
PBSC009 PBSC009	186 187.5	187.5	1.5 1.5	P1065A P1066A	0.24 0.91	0.00	0.01	22.65 21.83	0.15
PBSC009 PBSC009	184.5	186 187.5			0.30	0.00	0.01	21.46	0.15
PBSC009	183	184.5	1.5 1.5	P1063A P1064A	0.64	0.03	0.01	22.24	0.61
PBSC009	181.5	183 184 5	1.5	P1062A	0.96	0.06	0.02	21.85	0.92
PBSC009	180	181.5	1.5	P1061A	1.08	0.08	0.02	21.82	0.98
PBSC009	178.5	180	1.5	P1060A	0.52	0.03	0.01	21.01	0.44
PBSC009	177 179 F	178.5	1.5	P1059A	0.21	0.00	0.01	22.69	0.12
PBSC009	175.5	177	1.5	P1058A	0.31	0.01	0.01	22.67	0.22
PBSC009	174	175.5	1.5	P1057A	0.30	0.00	0.01	22.61	0.21
PBSC009	172.5	174	1.5	P1056A	0.22	0.03	0.01	22.57	0.13
PBSC009	171	172.5	1.5	P1055A	0.51	0.02	0.01	22.11	0.42
PBSC009	169.5	171	1.5	P1054A	0.21	0.00	0.01	22.24	0.12
PBSC009	168	169.5	1.5	P1053A	0.21	0.00	0.01	21.91	0.12
PBSC009	166.5	168	1.5	P1052A	0.17	0.00	0.01	20.31	0.11
PBSC009	165	166.5	1.5	P1051A	0.09	0.00	0.00	16.93	0.13
PBSC009	163.5	165	1.5	P1049A	0.21	0.01	0.01	20.91	0.15
PBSC009	162	163.5	1.5	P1048A	0.24	0.01	0.01	19.67	0.20
PBSC009	160.5	162	1.5	P1047A	1.06	0.04	0.02	18.87	1.08
PBSC009	159	160.5	1.5	P1046A	0.86	0.03	0.02	22.12	0.83
потеги	IIIFIOIII	IIIIO	Interval	Sampleno	INI	Cu		ivig	3

Cu

Ni

Со

Mg

S

Page	9
------	---

Hole mFrom mFrom Interval SampleNo Ni Cu Co Mg S PBSC010 9 10.5 1.5 P1103A 0.09 0.00 8.03 0.10 PBSC010 12 13.5 1.5 P1101A 0.22 0.00 0.01 18.98 0.32 PBSC010 15 1.65 1.5 P1111A 0.47 0.01 0.02 0.04 0.31 0.23 PBSC010 16.5 1.8 P15 1.5 P1113A 0.48 0.02 0.02 0.04 0.02 0.02 0.04 0.03 0.03 0.02 0.04 0.02 0.02 0.04 0.02 0.02 0.04 0.02 0.02 0.04 0.02 0.02 0.04 0.02 0.02 0.04 0.02 0.02 0.04 0.04 0.02 0.02 0.04 0.04 0.03 0.03 0.04 0.04 0.04 0.03 0.04 0.04 0.04		-	_		- · · ·		-	-		
PBSC010 10.5 12 1.5 P1108A 0.30 0.00 0.01 18.98 0.35 PBSC010 13.5 1.5 1.5 P110A 0.22 0.00 0.01 19.91 0.25 PBSC010 15.5 16.5 1.5 P111A 0.43 0.02 0.00 2.060 0.27 PBSC010 16.5 1.8 1.5 P111A 0.43 0.04 0.02 2.040 0.31 PBSC010 1.5 2.1 1.5 P111A 0.84 0.04 0.02 2.040 0.31 PBSC010 2.1 2.2.5 1.5 P111A 0.81 0.04 0.02 2.040 0.40 PBSC010 2.4 2.5.5 1.5 P111A 0.81 0.01 0.01 2.14 0.40 PBSC010 3.1.5 7112A 0.47 0.00 0.01 2.14 0.23 PBSC010 3.1.5 3.1.5 P112A 0.46 0.01	HoleId	mFrom	mTo	Interval	SampleNo	Ni	Cu	Со	Mg	S
PBSC010 10.5 12 1.5 P1108A 0.30 0.00 0.01 18.98 0.35 PBSC010 13.5 1.5 1.5 P110A 0.22 0.00 0.01 19.91 0.25 PBSC010 15.5 16.5 1.5 P111A 0.43 0.02 0.00 2.060 0.27 PBSC010 16.5 1.8 1.5 P111A 0.43 0.04 0.02 2.040 0.31 PBSC010 1.5 2.1 1.5 P111A 0.84 0.04 0.02 2.040 0.31 PBSC010 2.1 2.2.5 1.5 P111A 0.81 0.04 0.02 2.040 0.40 PBSC010 2.4 2.5.5 1.5 P111A 0.81 0.01 0.01 2.14 0.40 PBSC010 3.1.5 7112A 0.47 0.00 0.01 2.14 0.23 PBSC010 3.1.5 3.1.5 P112A 0.46 0.01										
PBSC010 12 13.5 1.5 P1109A 0.22 0.00 0.01 9.91 0.25 PBSC010 13.5 15 15 P1110A 0.02 0.00 0.01 0.02 0.02 0.02 0.02 0.02 0.02 0.02 0.02 0.02 0.02 0.01 0.01 0.03 0.03 0.03 0.03 0.03 0.03 0.03 0.04 0.02 0.02 0.01 0.04 0.02 0.02 0.04 0.04 0.03 0.04 0.02 0.02 0.01 0.14 0.04 0.03 0.03 0.03 0.03 0.03 0.03 0.03 <th< td=""><td>PBSC010</td><td>9</td><td>10.5</td><td>1.5</td><td>P1107A</td><td>0.09</td><td>0.00</td><td>0.00</td><td>8.03</td><td>0.18</td></th<>	PBSC010	9	10.5	1.5	P1107A	0.09	0.00	0.00	8.03	0.18
PBSC010 13.5 15 1.5 P1110A 0.26 0.00 0.01 20.80 0.27 PBSC010 15.5 15.5 P1111A 0.37 0.01 0.01 20.61 0.23 PBSC010 18 15.5 P1113A 0.48 0.03 0.02 20.60 1.11 PBSC010 21.5 21.15 P1115A 0.88 0.04 0.02 20.22 0.46 PBSC010 22.5 24 1.5 P1116A 0.51 0.04 0.02 20.24 0.80 PBSC010 24 22.5 1.5 P1118A 0.51 0.04 0.02 20.24 0.40 PBSC010 24 22.5 1.5 P1118A 0.51 0.01 0.01 21.6 0.17 PBSC010 31.5 31.5 P1120A 0.27 0.00 0.01 21.46 0.41 PBSC010 33.5 3.5 P112A 0.44 0.01 0.01 21.28 <td>PBSC010</td> <td>10.5</td> <td>12</td> <td>1.5</td> <td>P1108A</td> <td>0.30</td> <td>0.00</td> <td>0.01</td> <td>18.98</td> <td>0.36</td>	PBSC010	10.5	12	1.5	P1108A	0.30	0.00	0.01	18.98	0.36
PBSC010 15 16.5 1.5 P1111A 0.37 0.01 0.01 20.61 0.23 PBSC010 18 195 1.5 P1113A 0.83 0.02 0.01 20.40 0.31 PBSC010 19.5 11 1.5 P1114A 0.88 0.04 0.02 20.24 0.80 PBSC010 22.5 2.4 1.5 P1116A 0.75 0.04 0.02 20.24 0.80 PBSC010 22.5 2.7 1.5 P1117A 0.81 0.03 0.02 21.14 0.40 PBSC010 2.5.5 3.0 P1112A 0.63 0.03 0.02 1.146 0.10 PBSC010 3.1 5 1.5 P112A 0.64 0.01 0.01 21.24 0.63 0.03 0.02 1.34 0.23 PBSC010 3.4 5 1.5 P112A 0.44 0.01 0.01 21.24 0.24 0.11 0.14 <t< td=""><td>PBSC010</td><td>12</td><td>13.5</td><td>1.5</td><td>P1109A</td><td>0.22</td><td>0.00</td><td>0.01</td><td>19.91</td><td>0.25</td></t<>	PBSC010	12	13.5	1.5	P1109A	0.22	0.00	0.01	19.91	0.25
PBSC010 16.5 18 1.5 P1112A 0.43 0.02 0.01 20.40 0.31 PBSC010 18 19.5 1.5 P1113A 0.08 0.02 20.64 1.11 PBSC010 21 2.5 1.5 P1115A 0.81 0.04 0.02 20.24 0.80 PBSC010 2.4 2.5.5 1.5 P1117A 0.81 0.03 0.02 20.14 0.40 PBSC010 2.4 2.5.5 1.5 P1117A 0.81 0.03 0.02 21.14 0.40 PBSC010 2.7 2.8.5 1.5 P1117A 0.81 0.01 0.01 21.46 0.18 PBSC010 3.1.5 1.5 P112A 0.46 0.01 0.01 21.46 0.18 PBSC010 3.4.5 1.5 P112A 0.46 0.01 0.11 21.40 0.21 0.02 PBSC010 3.5 3.5 1.5 P112A 0.45	PBSC010	13.5	15	1.5	P1110A	0.26	0.00	0.01	20.80	0.27
PBSC010 16.5 18 1.5 P1112A 0.43 0.02 0.01 20.40 1.11 PBSC010 19.5 1.21 1.5 P1114A 1.06 0.02 20.24 0.80 PBSC010 21 2.5 1.5 P1115A 0.81 0.04 0.02 20.24 0.80 PBSC010 2.4 2.5.5 1.5 P1117A 0.81 0.03 0.02 20.44 0.40 PBSC010 2.4 2.5.5 1.5 P1117A 0.81 0.03 0.02 2.1.4 0.40 PBSC010 2.7 2.8.5 1.5 P1117A 0.46 0.01 0.01 2.1.5 0.17 PBSC010 3.0 3.1.5 1.15 P112A 0.46 0.01 0.01 2.1.34 0.23 PBSC010 3.5 3.5 1.5 P112A 0.46 0.00 0.01 2.1.34 0.23 PBSC010 3.5 3.5 1.5 P112A	PBSC010	15	16.5	1.5	P1111A	0.37	0.01	0.01	20.61	0.23
PBSC010 18 19.5 11.5 P1113A 0.88 0.03 0.02 20.64 0.80 PBSC010 21 22.5 1.5 P1115A 0.81 0.02 20.24 0.80 PBSC010 22.5 2.5 1.5 P1116A 0.75 0.04 0.02 20.21 0.45 PBSC010 24 25.5 1.5 P1118A 0.75 0.02 0.01 20.99 0.34 PBSC010 25.5 2.7 1.5 P1118A 0.75 0.02 0.01 21.46 0.04 PBSC010 30 31.5 1.5 P112A 0.46 0.01 0.01 21.46 0.38 PBSC010 33.5 34.5 1.5 P112A 0.46 0.01 0.01 21.47 0.02 PBSC010 34.5 36 1.5 P112A 0.25 0.00 0.01 21.47 0.03 PBSC010 35 45 1.5 P113A <t< td=""><td></td><td></td><td></td><td></td><td></td><td></td><td></td><td></td><td></td><td></td></t<>										
PBSC010 19.5 21 1.5 P1114A 1.05 0.04 0.02 20.24 0.48 PBSC010 22.5 24 1.5 P1115A 0.81 0.04 0.02 20.24 0.45 PBSC010 24 2.5.5 1.5 P1117A 0.81 0.03 0.02 21.14 0.40 PBSC010 27.5 27 1.5 P1117A 0.81 0.01 0.01 21.52 0.17 PBSC010 32.5 30 1.5 P1120A 0.66 0.01 0.01 21.44 0.43 PBSC010 31.5 31.5 P112A 0.66 0.03 0.02 21.34 0.23 PBSC010 36 37.5 1.5 P112A 0.61 0.01 21.10 0.09 PBSC010 36 37.5 1.5 P112A 0.25 0.00 0.01 21.10 0.03 PBSC010 34.5 1.5 P113A 0.25 0.00										
PBSC010 21 22.5 1.5 P1115A 0.81 0.04 0.02 20.22 0.43 PBSC010 22 24 1.5 P1116A 0.75 0.04 0.02 20.04 0.40 PBSC010 25.5 1.5 P1117A 0.81 0.01 20.13 0.34 PBSC010 27.5 28.5 1.5 P1112A 0.63 0.01 21.52 0.17 PBSC010 30 31.5 1.5 P112A 0.64 0.01 0.12 1.46 0.04 PBSC010 33 34.5 1.5 P112A 0.64 0.01 0.12 1.40 0.02 PBSC010 36 37.5 1.5 P112A 0.22 0.00 0.01 21.47 0.03 PBSC010 36 40.5 1.5 P112A 0.22 0.00 0.01 21.47 0.03 PBSC010 42 43.5 1.5 P113A 0.22 0.00 0.										
PBSC010 22.5 24 1.5 P1116A 0.75 0.04 0.02 20.04 0.40 PBSC010 24 25.5 1.5 P1117A 0.81 0.02 0.01 21.14 0.40 PBSC010 27.5 28.5 1.5 P1119A 0.51 0.01 0.01 21.42 0.17 PBSC010 30 31.5 P112A 0.46 0.00 0.01 21.46 0.14 PBSC010 31.5 33 1.5 P112A 0.46 0.03 0.02 21.34 0.22 PBSC010 34.5 36 1.5 P112A 0.41 0.00 0.01 21.29 0.09 PBSC010 34.5 36 1.5 P112A 0.35 0.00 0.01 21.29 0.09 PBSC010 39 40.5 1.5 P113A 0.22 0.00 0.01 21.34 0.23 PBSC010 42 45.5 1.5 P113A										
PBSC010 24 25.5 1.5 P1117A 0.81 0.03 0.02 21.14 0.40 PBSC010 25.5 27 1.5 P1118A 0.75 0.02 0.01 21.92 0.31 PBSC010 28.5 30 1.5 P1120A 0.27 0.00 0.01 21.46 0.04 PBSC010 31.5 31.5 P1122A 0.63 0.03 0.2 21.34 0.23 PBSC010 33.45 1.5 P112AA 0.41 0.00 0.01 21.9 0.09 PBSC010 36 37.5 1.5 P1126A 0.35 0.00 0.01 21.47 0.03 PBSC010 35 39 1.5 P112AA 0.22 0.00 0.01 21.47 0.03 PBSC010 42 43.5 1.5 P112AA 0.22 0.00 0.01 21.47 0.03 PBSC010 43 46.5 1.5 P113AA 0.22										
PBSC010 25.5 27 1.5 P1118A 0.75 0.02 0.01 20.99 0.34 PBSC010 27 28.5 1.5 P1119A 0.51 0.01 0.01 21.5 0.17 PBSC010 30 31.5 1.5 P1121A 0.46 0.01 0.01 21.46 0.08 PBSC010 31.5 33 1.5 P1122A 0.63 0.03 0.02 21.34 0.23 PBSC010 34.5 36 1.5 P1122A 0.41 0.00 0.01 21.49 0.09 PBSC010 36 37.5 1.5 P112AA 0.35 0.00 0.01 21.49 0.01 PBSC010 40.5 1.5 P112AA 0.22 0.00 0.01 21.57 0.03 PBSC010 43.5 45 1.5 P113AA 0.22 0.00 0.01 21.57 0.03 PBSC010 45.5 46.5 1.5 P113AA										
PBSC010 27 28.5 1.5 P1119A 0.51 0.01 0.01 21.52 0.17 PBSC010 30.3 31.5 1.5 P1120A 0.63 0.01 21.46 0.04 PBSC010 31.5 33 1.5 P1122A 0.63 0.03 0.02 21.34 0.23 PBSC010 34.5 36 1.5 P112AA 0.41 0.00 0.01 21.49 0.23 PBSC010 36 37.5 1.5 P112AA 0.41 0.00 0.01 21.47 0.03 PBSC010 36 37.5 1.5 P112AA 0.24 0.00 0.01 21.47 0.03 PBSC010 40.5 42 1.5 P112AA 0.24 0.01 0.01 21.57 0.03 PBSC010 43.5 45.5 1.5 P113AA 0.22 0.00 0.01 21.57 0.03 PBSC010 45.5 44.5 1.5 P113AA										
PBSC010 28.5 30 1.5 P1120A 0.27 0.00 0.01 21.46 0.04 PBSC010 30 31.5 1.5 P1121A 0.46 0.01 0.01 21.46 0.18 PBSC010 33 34.5 1.5 P1122A 0.61 0.03 0.02 21.34 0.25 PBSC010 34.5 36 1.5 P1127A 0.41 0.00 0.01 21.29 0.09 PBSC010 36 37.5 1.5 P1127A 0.25 0.00 0.01 21.47 0.03 PBSC010 30 40.5 1.5 P1130A 0.25 0.00 0.01 21.57 0.03 PBSC010 42.5 45.5 1.5 P1130A 0.22 0.00 0.01 21.57 0.03 PBSC010 45.5 46.5 1.5 P1130A 0.22 0.00 0.01 21.50 0.03 PBSC010 45.5 51 1.5										
PBSC010 30 31.5 1.5 P1121A 0.46 0.01 0.01 21.46 0.18 PBSC010 31.5 33 1.5 P1122A 0.63 0.03 0.02 21.34 0.23 PBSC010 34.5 36 1.5 P112AA 0.41 0.00 0.01 21.29 0.09 PBSC010 36 37.5 1.5 P112AA 0.41 0.00 0.01 21.29 0.09 PBSC010 37.5 39 1.5 P112AA 0.25 0.00 0.01 21.90 0.01 PBSC010 40.5 42 1.5 P112AA 0.22 0.00 0.01 21.87 0.03 PBSC010 42 43.5 1.5 P113AA 0.22 0.00 0.01 21.87 0.03 PBSC010 45 46.5 1.5 P113A 0.20 0.01 21.61 0.09 PBSC010 46.5 48 1.5 P113A <td< td=""><td></td><td></td><td></td><td></td><td></td><td></td><td></td><td></td><td></td><td></td></td<>										
PBSC010 31.5 33 1.5 P1122A 0.63 0.03 0.02 21.34 0.23 PBSC010 34 36 1.5 P112AA 0.77 0.02 0.02 21.34 0.23 PBSC010 34.5 36 1.5 P112AA 0.41 0.00 0.01 21.47 0.03 PBSC010 37.5 39 1.5 P112AA 0.22 0.00 0.01 21.47 0.03 PBSC010 40.5 1.5 P112AA 0.24 0.01 0.01 21.57 0.03 PBSC010 43.5 42 1.5 P113AA 0.22 0.00 0.01 21.86 0.20 PBSC010 43.5 45.5 1.5 P113AA 0.22 0.00 0.01 21.86 0.20 PBSC010 44.5 1.5 P113AA 0.24 0.00 0.01 21.86 0.20 PBSC010 51 52.5 1.5 P113AA 0.20										
PBSC010 33 34.5 1.5 P1123A 0.77 0.02 0.02 21.34 0.25 PBSC010 34.5 36 1.5 P1124A 0.41 0.00 0.01 21.29 0.09 PBSC010 37.5 39 1.5 P112A 0.25 0.00 0.01 21.00 0.03 PBSC010 40.5 42 1.5 P112A 0.22 0.00 0.01 21.90 0.01 PBSC010 42 43.5 1.5 P113A 0.22 0.00 0.01 21.87 0.03 PBSC010 43 45.5 1.5 P113A 0.22 0.00 0.01 21.87 0.03 PBSC010 46.5 48 1.5 P113A 0.22 0.00 0.01 21.60 0.03 PBSC010 46.5 1.5 P113A 0.20 0.00 0.01 21.51 0.15 PBSC010 51 52.5 1.5 P113A 0.	PBSC010	30		1.5		0.46			21.46	
PBSC010 34.5 36 1.5 P1124A 0.41 0.00 0.01 21.29 0.09 PBSC010 36 37.5 1.5 P1126A 0.35 0.00 0.01 21.10 0.09 PBSC010 37.5 39 1.5 P112A 0.25 0.00 0.01 21.07 0.03 PBSC010 40.5 42 1.5 P112A 0.22 0.00 0.01 21.57 0.03 PBSC010 42 43.5 1.5 P113A 0.25 0.00 0.01 21.86 0.20 PBSC010 45 46.5 1.5 P113A 0.22 0.00 0.01 21.86 0.20 PBSC010 48 49.5 1.5 P113A 0.24 0.00 0.01 21.61 0.09 PBSC010 51 52.5 1.5 P113A 0.20 0.00 1.15 0.10 PBSC010 52.5 57 1.5 P113A 0.13<			33	1.5	P1122A	0.63			21.34	
PBSC010 36 37.5 1.5 P1126A 0.35 0.00 0.01 21.10 0.09 PBSC010 37.5 39 1.5 P1127A 0.25 0.00 0.01 21.47 0.03 PBSC010 40.5 1.5 P1128A 0.22 0.00 0.01 21.57 0.03 PBSC010 42 43.5 1.5 P1130A 0.35 0.00 0.01 21.57 0.03 PBSC010 45 46.5 1.5 P1133A 0.22 0.00 0.01 21.50 0.03 PBSC010 46.5 48 1.5 P1133A 0.22 0.00 0.01 20.61 0.09 PBSC010 49.5 1.5 P1136A 0.74 0.00 0.01 21.41 0.15 PBSC010 51 52.5 1.5 P1137A 0.23 0.00 0.01 21.51 0.05 PBSC010 54 55.5 1.5 P1138A 0.19	PBSC010	33	34.5	1.5	P1123A	0.77	0.02	0.02	21.34	0.25
PBSC010 37.5 39 1.5 P1127A 0.25 0.00 0.01 21.47 0.03 PBSC010 39 40.5 1.5 P1128A 0.22 0.00 0.01 21.57 0.03 PBSC010 42 43.5 1.5 P1130A 0.35 0.00 0.01 21.57 0.03 PBSC010 42 43.5 1.5 P1130A 0.25 0.00 0.01 21.50 0.03 PBSC010 45 46.5 1.5 P1133A 0.22 0.00 0.01 20.44 0.15 PBSC010 48 49.5 1.5 P1133A 0.20 0.00 0.01 20.44 0.15 PBSC010 51 52.5 1.5 P1137A 0.20 0.00 0.01 21.51 0.05 PBSC010 54 55.5 1.5 P1137A 0.24 0.58 0.01 21.52 1.18 PBSC010 55.5 57 1.5 <td< td=""><td>PBSC010</td><td>34.5</td><td>36</td><td>1.5</td><td>P1124A</td><td>0.41</td><td>0.00</td><td>0.01</td><td>21.29</td><td>0.09</td></td<>	PBSC010	34.5	36	1.5	P1124A	0.41	0.00	0.01	21.29	0.09
PBSC010 39 40.5 1.5 P1128A 0.22 0.00 0.01 21.90 0.01 PBSC010 40.5 42 1.5 P1129A 0.24 0.01 0.01 21.57 0.03 PBSC010 42 43.5 1.5 P1130A 0.25 0.00 0.01 21.86 0.20 PBSC010 45 46.5 1.5 P1131A 0.22 0.00 0.01 21.61 0.09 PBSC010 45.5 48 1.5 P1133A 0.22 0.00 0.01 21.51 0.03 PBSC010 49.5 51 1.5 P1134A 0.20 0.00 0.01 21.15 0.10 PBSC010 51 52.5 1.5 P1137A 0.23 0.00 0.01 21.51 0.55 PBSC010 54 55.5 57 1.5 P1137A 0.28 0.01 21.52 1.18 PBSC010 55.5 57 1.5 P	PBSC010	36	37.5	1.5	P1126A	0.35	0.00	0.01	21.10	0.09
PBSC010 40.5 42 1.5 P1129A 0.24 0.01 21.57 0.03 PBSC010 42 43.5 1.5 P1130A 0.35 0.00 0.01 21.86 0.20 PBSC010 43.5 46.5 1.5 P1131A 0.23 0.00 0.01 21.37 0.10 PBSC010 46.5 48 1.5 P1133A 0.22 0.00 0.01 21.50 0.03 PBSC010 48.5 49.5 1.5 P113A 0.24 0.00 0.01 21.15 0.10 PBSC010 51.5 51.5 1.5 P113A 0.20 0.00 0.01 21.15 0.10 PBSC010 54 55.5 1.5 P113A 0.23 0.00 0.01 21.52 1.18 PBSC010 57 58.5 1.5 P114A 0.19 0.00 21.52 1.18 PBSC010 57 58.5 1.5 P114A 0.16	PBSC010	37.5	39	1.5	P1127A	0.25	0.00	0.01	21.47	0.03
PBSC010 40.5 42 1.5 P1129A 0.24 0.01 21.57 0.03 PBSC010 42 43.5 1.5 P1130A 0.35 0.00 0.01 21.86 0.20 PBSC010 43.5 46.5 1.5 P1131A 0.23 0.00 0.01 21.37 0.10 PBSC010 46.5 48 1.5 P1133A 0.22 0.00 0.01 21.50 0.03 PBSC010 48.5 49.5 1.5 P113A 0.24 0.00 0.01 21.15 0.10 PBSC010 51.5 51.5 1.5 P113A 0.20 0.00 0.01 21.15 0.10 PBSC010 54 55.5 1.5 P113A 0.23 0.00 0.01 21.52 1.18 PBSC010 57 58.5 1.5 P114A 0.19 0.00 21.52 1.18 PBSC010 57 58.5 1.5 P114A 0.16	PBSC010	39		1.5	P1128A	0.22	0.00	0.01	21.90	0.01
PBSC010 42 43.5 1.5 P1130A 0.05 0.00 0.01 21.86 0.20 PBSC010 43.5 45 1.5 P1131A 0.25 0.00 0.01 21.37 0.10 PBSC010 46.5 48 1.5 P1133A 0.22 0.00 0.01 20.61 0.09 PBSC010 46.5 48 1.5 P1133A 0.22 0.00 0.01 21.61 0.09 PBSC010 48 49.5 1.5 P113AA 0.24 0.00 0.01 21.15 0.10 PBSC010 51 52.5 1.5 P113AA 0.24 0.00 0.01 21.51 0.05 PBSC010 54 55.5 57 1.5 P113AA 0.19 0.00 0.01 21.52 1.18 PBSC010 57 58.5 1.5 P1140A 0.19 0.00 0.01 21.52 0.01 PBSC010 61.5 63		40.5	42			0.24	0.01	0.01		
PBSC010 43.5 45 1.5 P1131A 0.25 0.00 0.01 21.37 0.10 PBSC010 45 46.5 1.5 P1132A 0.23 0.00 0.01 21.50 0.03 PBSC010 48.5 48 1.5 P1133A 0.22 0.00 0.01 20.61 0.09 PBSC010 49.5 51 1.5 P113AA 0.24 0.00 0.01 21.41 0.15 PBSC010 51 52.5 1.5 P113AA 0.24 0.00 0.01 21.03 0.17 PBSC010 54 55.5 1.5 P113AA 0.24 0.58 0.01 21.52 1.8 PBSC010 55.5 57 1.5 P113AA 0.19 0.00 0.01 21.52 0.01 PBSC010 55.5 60 1.5 P1140A 0.19 0.00 0.01 21.52 0.01 PBSC010 61.5 63 1.5		42	43.5	1.5		0.35	0.00	0.01	21.86	
PBSC010 45 46.5 1.5 P1132A 0.23 0.00 0.01 21.50 0.03 PBSC010 46.5 48 1.5 P1133A 0.22 0.00 0.01 20.61 0.09 PBSC010 48 49.5 1.5 P113AA 0.20 0.00 0.01 20.44 0.15 PBSC010 51 52.5 1.5 P113AA 0.20 0.00 0.01 21.15 0.10 PBSC010 52.5 54 1.5 P113AA 0.23 0.00 0.01 21.03 0.17 PBSC010 55.5 57 1.5 P113AA 0.19 0.00 0.01 21.52 1.18 PBSC010 57 58.5 1.5 P1140A 0.19 0.00 0.01 21.52 0.17 PBSC010 58.5 60 1.5 P1140A 0.16 0.00 0.01 21.58 0.00 PBSC010 61.5 63 1.5 <td< td=""><td></td><td></td><td></td><td></td><td></td><td></td><td></td><td></td><td></td><td></td></td<>										
PBSC010 46.5 48 1.5 P1133A 0.22 0.00 0.01 20.61 0.09 PBSC010 48 49.5 1.5 P1134A 0.24 0.00 0.01 20.44 0.15 PBSC010 51 52.5 1.5 P1135A 0.20 0.00 0.01 21.15 0.10 PBSC010 52.5 54 1.5 P1137A 0.23 0.00 0.01 21.03 0.17 PBSC010 54 55.5 1.5 P1138A 0.19 0.00 0.01 21.52 1.38 PBSC010 57 58.5 1.5 P1139A 0.54 0.58 0.01 21.52 0.01 PBSC010 58.5 60 1.5 P1142A 0.17 0.00 0.01 21.58 0.00 PBSC010 61.5 63 1.5 P1142A 0.17 0.00 0.01 21.93 0.00 PBSC010 64.5 66 1.5 <td< td=""><td></td><td></td><td></td><td></td><td></td><td></td><td></td><td></td><td></td><td></td></td<>										
PBSC010 48 49.5 1.5 P1134A 0.24 0.00 0.01 20.44 0.15 PBSC010 51 52.5 1.5 P1135A 0.20 0.00 0.01 21.15 0.10 PBSC010 52.5 54 1.5 P1137A 0.23 0.00 0.01 21.03 0.17 PBSC010 54 55.5 1.5 P1138A 0.19 0.00 0.01 21.03 0.17 PBSC010 55.5 57 1.5 P1138A 0.54 0.58 0.01 21.52 1.18 PBSC010 57 58.5 1.5 P1140A 0.19 0.00 0.01 21.52 0.01 PBSC010 60.5 63 1.5 P1142A 0.17 0.00 0.01 21.58 0.00 PBSC010 63 64.5 1.5 P1142A 0.16 0.00 0.01 22.56 0.00 PBSC010 64.5 66 1.5 <td< td=""><td></td><td></td><td></td><td></td><td></td><td></td><td></td><td></td><td></td><td></td></td<>										
PBSC010 49.5 51 1.5 P1135A 0.20 0.00 0.01 21.15 0.10 PBSC010 51 52.5 1.5 P1136A 0.74 0.00 0.02 20.07 1.33 PBSC010 52.5 54 1.5 P1137A 0.23 0.00 0.01 21.03 0.17 PBSC010 54 55.5 1.5 P1138A 0.19 0.00 0.01 21.52 1.18 PBSC010 57 58.5 1.5 P1140A 0.19 0.00 0.01 21.52 0.01 PBSC010 57 58.5 1.5 P1140A 0.17 0.00 0.01 21.58 0.00 PBSC010 60 61.5 1.5 P1142A 0.17 0.00 0.01 21.83 0.00 PBSC010 63 64.5 1.5 P1143A 0.17 0.00 0.01 21.84 0.01 PBSC010 64.5 66 1.5 <td< td=""><td></td><td></td><td></td><td></td><td></td><td></td><td></td><td></td><td></td><td></td></td<>										
PBSC010 51 52.5 1.5 P1136A 0.74 0.00 0.02 20.07 1.33 PBSC010 52.5 54 1.5 P1137A 0.23 0.00 0.01 21.03 0.17 PBSC010 55.5 57 1.5 P1138A 0.19 0.00 0.01 21.51 0.05 PBSC010 57 58.5 1.5 P1140A 0.19 0.00 0.01 21.52 0.01 PBSC010 58.5 60 1.5 P1144A 0.18 0.00 0.01 21.53 0.00 PBSC010 60 61.5 1.5 P1142A 0.17 0.00 0.01 21.58 0.00 PBSC010 63 64.5 1.5 P1143A 0.17 0.00 0.01 21.84 0.01 PBSC010 64.5 66 1.5 P1145A 0.17 0.00 0.01 22.02 0.00 PBSC010 67.5 69 1.5 <td< td=""><td></td><td></td><td></td><td></td><td></td><td></td><td></td><td></td><td></td><td></td></td<>										
PBSC01052.5541.5P1137A0.230.000.0121.030.17PBSC0105455.51.5P1138A0.190.000.0121.510.05PBSC01055.5571.5P1139A 0.54 0.580.0121.521.18PBSC0105758.51.5P1140A0.190.000.0121.520.01PBSC01058.5601.5P1141A0.180.000.0121.520.01PBSC01061.5631.5P1142A0.170.000.0121.580.00PBSC0106364.51.5P1143A0.170.000.0121.840.01PBSC0106364.51.5P1145A0.170.000.0122.050.00PBSC0106667.51.5P1145A0.170.000.0122.020.00PBSC0106667.51.5P1145A0.170.000.0122.020.00PBSC0106667.51.5P1145A0.160.000.0121.020.02PBSC01070.5721.5P1147A0.160.000.0121.690.00PBSC0107273.51.5P1151A0.550.010.0118.980.14PBSC0107576.51.5P1152A0.350.010.0119.230.14PBSC0107879.5										
PBSC0105455.51.5P1138A0.190.000.0121.510.05PBSC01055.5571.5P1139A 0.54 0.580.0121.521.18PBSC0105758.51.5P1140A0.190.000.0121.520.01PBSC01058.5601.5P1140A0.190.000.0121.520.01PBSC0106061.51.5P1142A0.170.000.0121.580.00PBSC01061631.5P1143A0.170.000.0121.840.01PBSC0106364.51.5P1143A0.170.000.0122.560.00PBSC0106667.51.5P1145A0.170.000.0122.020.00PBSC0106667.51.5P1147A0.160.000.0121.290.02PBSC0106970.51.5P1147A0.160.000.0121.290.02PBSC01070.5721.5P1149A0.510.0220.900.30PBSC01073.5751.5P1152A0.350.010.0119.230.14PBSC0107576.51.5P1152A0.350.010.0119.230.14PBSC0107576.51.5P1152A0.350.0220.551.29PBSC010781.5P115A0.780.										
PBSC01055.5571.5P1139A0.540.580.0121.521.18PBSC0105758.51.5P1140A0.190.000.0121.520.01PBSC01058.5601.5P1141A0.180.000.0121.520.01PBSC0106061.51.5P1142A0.170.000.0121.580.00PBSC01061.5631.5P1142A0.170.000.0121.840.01PBSC0106364.51.5P1143A0.170.000.0121.840.01PBSC01064.5661.5P1145A0.170.000.0122.560.00PBSC0106667.51.5P1145A0.160.000.0122.020.00PBSC0106667.51.5P1147A0.160.000.0121.290.02PBSC0106970.51.5P1147A0.160.000.0121.290.02PBSC0107273.51.5P1149A0.510.020.0220.900.30PBSC01075751.5P1152A0.350.010.0118.980.14PBSC0107576.51.5P1152A0.350.0220.2220.900.30PBSC01076.5781.5P115A0.590.0220.251.29PBSC01076.5781.5P115A										
PBSC0105758.51.5P1140A0.190.000.0121.520.01PBSC01058.5601.5P1141A0.180.000.0121.610.02PBSC0106061.51.5P1142A0.170.000.0121.580.00PBSC01061.5631.5P1143A0.170.000.0121.930.00PBSC0106364.51.5P1144A0.160.000.0121.840.01PBSC0106667.51.5P1145A0.170.000.0122.560.00PBSC0106667.51.5P1145A0.160.000.0122.020.00PBSC0106667.51.5P1147A0.160.000.0121.930.00PBSC0106970.51.5P1147A0.160.000.0121.930.02PBSC01070.5721.5P1147A0.160.000.0121.930.02PBSC01070.5721.5P1147A0.160.000.0121.930.02PBSC01073.5751.5P1152A0.350.010.0118.980.14PBSC01075.76.51.5P1152A0.590.020.0220.551.29PBSC0107879.51.5P115A0.780.030.0220.612.09PBSC01078.78.51										
PBSC01058.5601.5P1141A0.180.000.0121.610.02PBSC0106061.51.5P1142A0.170.000.0121.580.00PBSC01061.5631.5P1143A0.170.000.0121.930.00PBSC0106364.51.5P1144A0.160.000.0121.930.00PBSC01064.5661.5P1144A0.160.000.0122.560.00PBSC0106667.51.5P1146A0.160.000.0122.020.00PBSC0106667.51.5P1147A0.160.000.0121.930.00PBSC0106970.51.5P1147A0.160.000.0121.930.02PBSC01070.5721.5P1147A0.160.000.0121.930.02PBSC01070.5721.5P1147A0.160.000.0121.930.02PBSC01070.5721.5P1147A0.160.000.0121.930.02PBSC01073.5751.5P1152A0.350.010.0118.980.14PBSC01076.5781.5P115A0.780.0220.551.29PBSC0107879.51.5P115A0.780.0220.551.29PBSC01078.5811.5P115A0.78										
PBSC0106061.51.5P1142A0.170.000.0121.580.00PBSC01061.5631.5P1143A0.170.000.0121.930.00PBSC0106364.51.5P114AA0.160.000.0121.840.01PBSC01064.5661.5P1145A0.170.000.0122.560.00PBSC0106667.51.5P1146A0.160.000.0122.020.00PBSC01067.5691.5P1147A0.160.000.0121.290.02PBSC0106970.51.5P1147A0.160.000.0121.290.02PBSC01070.5721.5P1149A0.510.020.0220.900.30PBSC0107273.51.5P115A0.350.010.0118.980.14PBSC01073.5751.5P115A0.350.010.0119.230.14PBSC01076.5781.5P115A0.780.030.0220.751.46PBSC0107776.51.5P115A0.780.030.0220.751.46PBSC0107879.51.5P115A0.780.030.0220.751.46PBSC01078.5841.5P115A0.780.050.0220.412.11PBSC01084.585.51.5 <td></td>										
PBSC01061.5631.5P1143A0.170.000.0121.930.00PBSC0106364.51.5P1144A0.160.000.0121.840.01PBSC01064.5661.5P1145A0.170.000.0122.560.00PBSC0106667.51.5P1146A0.160.000.0122.020.00PBSC01067.5691.5P1147A0.160.000.0121.990.00PBSC0106970.51.5P1147A0.160.000.0121.290.02PBSC01070.5721.5P1148A0.210.000.0121.290.02PBSC01070.5721.5P1149A0.510.020.0220.900.30PBSC0107273.51.5P1151A0.350.010.0118.980.14PBSC0107576.51.5P1152A0.350.010.0119.230.14PBSC01076.5781.5P115A0.780.0220.251.29PBSC01079.5811.5P115A0.780.020.0220.551.29PBSC01079.5811.5P115A0.780.020.0220.551.29PBSC01079.5841.5P115A0.780.050.0220.361.65PBSC01082.5841.5P115A </td <td></td>										
PBSC0106364.51.5P1144A0.160.000.0121.840.01PBSC01064.5661.5P1145A0.170.000.0122.560.00PBSC0106667.51.5P1146A0.160.000.0122.020.00PBSC01067.5691.5P1147A0.160.000.0121.690.00PBSC0106970.51.5P1148A0.210.000.0121.290.02PBSC01070.5721.5P1149A 0.51 0.020.0220.900.30PBSC0107273.51.5P1151A 0.35 0.010.0118.980.14PBSC01073.5751.5P1152A 0.35 0.010.0119.230.14PBSC0107576.51.5P1153A 0.68 0.030.0220.751.46PBSC0107879.51.5P115A 0.78 0.030.0220.551.29PBSC0107879.51.5P115A 0.78 0.030.0220.442.11PBSC0107882.51.5P115A 0.78 0.050.0220.342.11PBSC0108182.51.5P115A 0.78 0.040.0320.841.42PBSC0108485.51.5P115A0.930.040.0320.781.66PBSC0108788.5	PBSC010	60	61.5	1.5	P1142A	0.17	0.00	0.01	21.58	0.00
PBSC01064.5661.5P1145A0.170.000.0122.560.00PBSC0106667.51.5P1146A0.160.000.0122.020.00PBSC01067.5691.5P1147A0.160.000.0121.690.00PBSC0106970.51.5P1148A0.210.000.0121.290.02PBSC01070.5721.5P1149A0.510.020.0220.900.30PBSC0107273.51.5P1151A0.350.010.0118.980.14PBSC01073.5751.5P1152A0.350.010.0119.230.14PBSC0107576.51.5P1153A0.680.030.0220.860.84PBSC01076.5781.5P115A0.780.030.0220.751.46PBSC0107879.51.5P115A0.780.030.0220.551.29PBSC0107879.51.5P115A0.780.030.0220.612.09PBSC0108182.51.5P115A0.780.050.0220.342.11PBSC0108485.51.5P115A0.930.040.0320.781.66PBSC0108788.51.5P116A0.900.040.0220.552.01PBSC0108788.51.5	PBSC010	61.5	63	1.5	P1143A	0.17	0.00	0.01	21.93	0.00
PBSC0106667.51.5P1146A0.160.000.0122.020.00PBSC01067.5691.5P1147A0.160.000.0121.690.00PBSC0106970.51.5P1148A0.210.000.0121.290.02PBSC01070.5721.5P1149A 0.51 0.0220.900.30PBSC0107273.51.5P1151A 0.35 0.010.0118.980.14PBSC0107273.51.5P1152A 0.35 0.010.0119.230.14PBSC0107576.51.5P1152A 0.68 0.030.0220.860.84PBSC01075.781.5P115A 0.68 0.030.0220.751.46PBSC0107879.51.5P115A 0.78 0.0220.551.29PBSC0107879.51.5P115A 0.67 0.030.0220.551.29PBSC0107881.51.5P115A 0.67 0.030.0220.612.09PBSC0108182.51.5P115A 0.78 0.050.0220.342.11PBSC0108485.51.5P115A0.930.040.0320.781.66PBSC0108788.51.5P116A0.900.040.0220.552.01PBSC0108788.51.5P116A<	PBSC010	63	64.5	1.5	P1144A	0.16	0.00	0.01	21.84	0.01
PBSC01067.5691.5P1147A0.160.000.0121.690.00PBSC0106970.51.5P1148A0.210.000.0121.290.02PBSC01070.5721.5P1149A 0.51 0.020.0220.900.30PBSC0107273.51.5P1151A 0.35 0.010.0118.980.14PBSC01073.5751.5P1152A 0.35 0.010.0119.230.14PBSC0107576.51.5P1152A 0.35 0.010.0119.230.14PBSC01075.76.51.5P1152A 0.35 0.010.0119.230.14PBSC01076.5781.5P1153A 0.68 0.030.0220.751.46PBSC0107879.51.5P1155A 0.59 0.020.0220.551.29PBSC01079.5811.5P1157A 0.78 0.030.0220.612.09PBSC0108182.51.5P1157A0.780.050.0220.342.11PBSC0108485.51.5P1159A0.930.040.0320.781.66PBSC0108788.51.5P1160A0.910.040.0320.761.82PBSC0108788.51.5P1162A0.990.050.0320.761.82PBSC01088.5	PBSC010	64.5	66	1.5	P1145A	0.17	0.00	0.01	22.56	0.00
PBSC0106970.51.5P1148A0.210.000.0121.290.02PBSC01070.5721.5P1149A 0.51 0.020.0220.900.30PBSC0107273.51.5P1151A 0.35 0.010.0118.980.14PBSC01073.5751.5P1152A 0.35 0.010.0119.230.14PBSC0107576.51.5P1153A 0.68 0.030.0220.860.84PBSC01076.5781.5P1154A 0.78 0.030.0220.751.46PBSC0107879.51.5P115A 0.59 0.020.0220.551.29PBSC0107879.51.5P115A 0.67 0.030.0220.612.09PBSC0107882.51.5P115A 0.67 0.030.0220.612.09PBSC0108182.51.5P115A 0.67 0.030.0220.342.11PBSC0108485.51.5P115A 0.93 0.040.0320.781.66PBSC0108788.51.5P116A 0.91 0.040.0220.052.01PBSC0108788.51.5P116A0.990.050.0320.761.82PBSC01088.5901.5P1163A1.050.040.0220.511.87PBSC01091	PBSC010	66	67.5	1.5	P1146A	0.16	0.00	0.01	22.02	0.00
PBSC01070.5721.5P1149A0.510.020.0220.900.30PBSC0107273.51.5P1151A0.350.010.0118.980.14PBSC01073.5751.5P1152A0.350.010.0119.230.14PBSC0107576.51.5P1153A0.680.030.0220.860.84PBSC01076.5781.5P1154A0.780.030.0220.751.46PBSC0107879.51.5P1155A0.590.020.0220.551.29PBSC0107879.51.5P1156A0.670.030.0220.612.09PBSC01078.5811.5P1157A0.780.050.0220.342.11PBSC0108182.51.5P1158A0.830.040.0320.841.65PBSC0108485.51.5P1160A0.910.040.0320.781.66PBSC0108788.51.5P1161A0.900.040.0220.052.01PBSC01088.5901.5P1162A0.990.050.0320.761.82PBSC0109091.51.5P1163A1.050.040.0220.511.87PBSC0109394.51.5P1163A0.970.060.0220.352.00PBSC0109394.51.	PBSC010	67.5	69	1.5	P1147A	0.16	0.00	0.01	21.69	0.00
PBSC01070.5721.5P1149A0.510.020.0220.900.30PBSC0107273.51.5P1151A0.350.010.0118.980.14PBSC01073.5751.5P1152A0.350.010.0119.230.14PBSC0107576.51.5P1153A0.680.030.0220.860.84PBSC01076.5781.5P1154A0.780.030.0220.751.46PBSC0107879.51.5P115A0.670.030.0220.551.29PBSC0107879.51.5P115A0.670.030.0220.612.09PBSC01078811.5P115A0.670.030.0220.612.09PBSC0108182.51.5P115A0.780.050.0220.342.11PBSC0108182.51.5P115A0.930.040.0320.841.65PBSC0108485.51.5P116A0.910.040.0320.781.66PBSC0108788.51.5P1162A0.990.050.0320.761.82PBSC01088.5901.5P1162A0.990.050.0320.761.82PBSC0109091.51.5P1163A1.050.040.0220.511.87PBSC01091.5931.5 <t< td=""><td>PBSC010</td><td>69</td><td>70.5</td><td>1.5</td><td>P1148A</td><td>0.21</td><td>0.00</td><td>0.01</td><td>21.29</td><td>0.02</td></t<>	PBSC010	69	70.5	1.5	P1148A	0.21	0.00	0.01	21.29	0.02
PBSC0107273.51.5P1151A0.350.010.0118.980.14PBSC01073.5751.5P1152A0.350.010.0119.230.14PBSC0107576.51.5P1153A0.680.030.0220.860.84PBSC01076.5781.5P1154A0.780.030.0220.751.46PBSC0107879.51.5P115A0.590.020.0220.551.29PBSC0107879.51.5P115A0.670.030.0220.612.09PBSC01078.5811.5P1157A0.780.050.0220.342.11PBSC0108182.51.5P1157A0.780.040.0320.361.65PBSC01082.5841.5P1159A0.930.040.0320.841.42PBSC0108485.51.5P1150A0.910.040.0320.781.66PBSC0108788.51.5P1160A0.910.040.0220.052.01PBSC0108788.51.5P1162A0.990.050.0320.761.82PBSC0109091.51.5P1163A1.050.040.0220.511.87PBSC0109394.51.5P1165A0.970.060.0220.352.00PBSC0109394.51.5<		70.5	72	1.5	P1149A		0.02	0.02		0.30
PBSC01073.5751.5P1152A0.350.010.0119.230.14PBSC0107576.51.5P1153A0.680.030.0220.860.84PBSC01076.5781.5P1154A0.780.030.0220.751.46PBSC0107879.51.5P1155A0.590.020.0220.551.29PBSC0107879.5811.5P1156A0.670.030.0220.612.09PBSC0108182.51.5P1157A0.780.050.0220.342.11PBSC0108182.51.5P1158A0.830.040.0320.361.65PBSC0108485.51.5P1159A0.930.040.0320.781.66PBSC0108788.51.5P1160A0.910.040.0320.781.66PBSC0108788.51.5P1161A0.900.040.0220.052.01PBSC01088.5901.5P1162A0.990.050.0320.761.82PBSC0109091.51.5P1163A1.050.040.0220.511.87PBSC0109394.51.5P1163A1.050.040.0220.511.87PBSC0109394.51.5P1165A0.970.060.0220.352.00										
PBSC0107576.51.5P1153A0.680.030.0220.860.84PBSC01076.5781.5P1154A0.780.030.0220.751.46PBSC0107879.51.5P1155A0.590.020.0220.551.29PBSC01079.5811.5P1156A0.670.030.0220.612.09PBSC0108182.51.5P1157A0.780.050.0220.342.11PBSC0108182.51.5P1157A0.780.040.0320.361.65PBSC01082.5841.5P1159A0.930.040.0320.841.42PBSC0108485.51.5P1160A0.910.040.0320.781.66PBSC0108788.51.5P1161A0.900.040.0220.052.01PBSC01087901.5P1162A0.990.050.0320.761.82PBSC0109091.51.5P1163A1.050.040.0220.511.87PBSC0109394.51.5P1165A0.970.060.0220.352.00PBSC0109394.51.5P1165A0.970.060.0220.352.00		73.5								
PBSC01076.5781.5P1154A0.780.030.0220.751.46PBSC0107879.51.5P1155A0.590.020.0220.551.29PBSC01079.5811.5P1156A0.670.030.0220.612.09PBSC0108182.51.5P1157A0.780.050.0220.342.11PBSC0108182.51.5P1157A0.780.040.0320.361.65PBSC0108485.51.5P1159A0.930.040.0320.841.42PBSC0108485.51.5P1160A0.910.040.0320.781.66PBSC0108788.51.5P1161A0.900.040.0220.052.01PBSC01088.5901.5P1162A0.990.050.0320.761.82PBSC0109091.51.5P1163A1.050.040.0220.511.87PBSC0109394.51.5P1164A1.100.060.0220.352.00PBSC0109394.51.5P1165A0.970.060.0220.361.66										
PBSC0107879.51.5P1155A0.590.020.0220.551.29PBSC01079.5811.5P1156A0.670.030.0220.612.09PBSC0108182.51.5P1157A0.780.050.0220.342.11PBSC01082.5841.5P1158A0.830.040.0320.361.65PBSC0108485.51.5P1159A0.930.040.0320.841.42PBSC01085.5871.5P1160A0.910.040.0320.781.66PBSC0108788.51.5P1161A0.900.040.0220.052.01PBSC01088.5901.5P1162A0.990.050.0320.761.82PBSC0109091.51.5P1163A1.050.040.0220.511.87PBSC0109394.51.5P1165A0.970.060.0220.352.00										
PBSC01079.5811.5P1156A0.670.030.0220.612.09PBSC0108182.51.5P1157A0.780.050.0220.342.11PBSC01082.5841.5P1158A0.830.040.0320.361.65PBSC0108485.51.5P1159A0.930.040.0320.841.42PBSC0108485.51.5P1160A0.910.040.0320.781.66PBSC0108788.51.5P1161A0.900.040.0220.052.01PBSC0108788.51.5P1162A0.990.050.0320.761.82PBSC0109091.51.5P1163A1.050.040.0220.511.87PBSC01091.5931.5P1164A1.100.060.0220.352.00PBSC0109394.51.5P1165A0.970.060.0220.361.66										
PBSC0108182.51.5P1157A0.780.050.0220.342.11PBSC01082.5841.5P1158A0.830.040.0320.361.65PBSC0108485.51.5P1159A0.930.040.0320.841.42PBSC01085.5871.5P1160A0.910.040.0320.781.66PBSC0108788.51.5P1161A0.900.040.0220.052.01PBSC01088.5901.5P1162A0.990.050.0320.761.82PBSC0109091.51.5P1163A1.050.040.0220.511.87PBSC01091.5931.5P1164A1.100.060.0220.352.00PBSC0109394.51.5P1165A0.970.060.0220.361.66										
PBSC01082.5841.5P1158A0.830.040.0320.361.65PBSC0108485.51.5P1159A0.930.040.0320.841.42PBSC01085.5871.5P1160A0.910.040.0320.781.66PBSC0108788.51.5P1161A0.900.040.0220.052.01PBSC0108788.51.5P1161A0.990.050.0320.761.82PBSC01088.5901.5P1163A1.050.040.0220.511.87PBSC0109091.51.5P1164A1.100.060.0220.352.00PBSC0109394.51.5P1165A0.970.060.0220.361.66										
PBSC0108485.51.5P1159A0.930.040.0320.841.42PBSC01085.5871.5P1160A0.910.040.0320.781.66PBSC0108788.51.5P1161A0.900.040.0220.052.01PBSC0108788.51.5P1161A0.990.050.0320.761.82PBSC01088.5901.5P1162A0.990.050.0320.761.82PBSC0109091.51.5P1163A1.050.040.0220.511.87PBSC01091.5931.5P1164A1.100.060.0220.352.00PBSC0109394.51.5P1165A0.970.060.0220.361.66										
PBSC01085.5871.5P1160A0.910.040.0320.781.66PBSC0108788.51.5P1161A0.900.040.0220.052.01PBSC01088.5901.5P1162A0.990.050.0320.761.82PBSC0109091.51.5P1163A1.050.040.0220.511.87PBSC01091.5931.5P1164A1.100.060.0220.352.00PBSC0109394.51.5P1165A0.970.060.0220.361.66										
PBSC010 87 88.5 1.5 P1161A 0.90 0.04 0.02 20.05 2.01 PBSC010 88.5 90 1.5 P1162A 0.99 0.05 0.03 20.76 1.82 PBSC010 90 91.5 1.5 P1163A 1.05 0.04 0.02 20.51 1.87 PBSC010 91.5 93 1.5 P1163A 1.10 0.06 0.02 20.35 2.00 PBSC010 93 94.5 1.5 P1165A 0.97 0.06 0.02 20.36 1.66										
PBSC010 88.5 90 1.5 P1162A 0.99 0.05 0.03 20.76 1.82 PBSC010 90 91.5 1.5 P1163A 1.05 0.04 0.02 20.51 1.87 PBSC010 91.5 93 1.5 P1164A 1.10 0.06 0.02 20.35 2.00 PBSC010 93 94.5 1.5 P1165A 0.97 0.06 0.02 20.36 1.66										
PBSC010 90 91.5 1.5 P1163A 1.05 0.04 0.02 20.51 1.87 PBSC010 91.5 93 1.5 P1164A 1.10 0.06 0.02 20.35 2.00 PBSC010 93 94.5 1.5 P1165A 0.97 0.06 0.02 20.36 1.66										
PBSC010 91.5 93 1.5 P1164A 1.10 0.06 0.02 20.35 2.00 PBSC010 93 94.5 1.5 P1165A 0.97 0.06 0.02 20.36 1.66										
PBSC010 93 94.5 1.5 P1165A 0.97 0.06 0.02 20.36 1.66										
PBSC010 94.5 96 1.5 P1166A 0.88 0.04 0.02 20.67 1.19				1.5		0.97			20.36	1.66
	PBSC010	94.5	96	1.5	P1166A	0.88	0.04	0.02	20.67	1.19

Page	10
i ago	

HoleId	mFrom	mTo	Interval	SampleNo	Ni	Cu	Со	Mg	S
PBSC010	96	97.5	1.5	P1167A	0.69	0.03	0.02	21.04	0.78
PBSC010	97.5	99	1.5	P1168A	0.33	0.02	0.01	21.82	0.34
PBSC010	99	100.5	1.5	P1169A	0.25	0.00	0.01	22.75	0.17
PBSC010	100.5	102	1.5	P1170A	0.23	0.00	0.01	22.02	0.09
PBSC010	102	103.5	1.5	P1171A	0.44	0.03	0.01	21.92	0.44
PBSC010	103.5	105	1.5	P1172A	0.66	0.03	0.02	22.40	0.73
PBSC010	105	106.5	1.5	P1173A	1.25	0.04	0.02	21.72	1.28
PBSC010	106.5	108	1.5	P1174A	1.75	0.06	0.02	20.85	1.83
PBSC010	108	109.5	1.5	P1176A	1.76	0.09	0.02	20.45	1.76
PBSC010	109.5	111	1.5	P1177A	0.85	0.04	0.02	20.98	0.79
PBSC010	111	112.5	1.5	P1178A	0.73	0.03	0.01	21.40	0.60
PBSC010	112.5	114	1.5	P1179A	0.46	0.01	0.01	17.55	1.49
PBSC010	114	115.5	1.5	P1180A	0.25	0.02	0.01	22.01	0.11
PBSC010	115.5	117	1.5	P1181A	0.33	0.02	0.01	21.31	0.19
PBSC010	113.5	118.5	1.5	P1182A	0.28	0.00	0.01	18.16	0.18
PBSC010	118.5	120	1.5	P1183A	0.19	0.00	0.01	17.62	0.09
PBSC010	110.5	121.5	1.5	P1184A	0.23	0.00	0.01	18.83	0.05
PBSC010 PBSC010	120	121.5	1.5	P1184A P1185A	0.25	0.00	0.01	19.05	0.07
PBSC010 PBSC010	121.5	123	1.5	P1185A P1186A	0.32	0.01	0.01	19.05	0.18
				P1186A P1187A					
PBSC010	124.5	126	1.5		0.39	0.02	0.01	19.34	0.24
PBSC010	126	127.5	1.5	P1188A	0.29	0.01	0.01	20.76	0.14
PBSC010	127.5	129	1.5	P1189A	0.31	0.01	0.01	20.89	0.15
PBSC010	129	130.5	1.5	P1190A	0.26	0.02	0.01	20.36	0.12
PBSC010	130.5	132	1.5	P1191A	0.33	0.01	0.01	20.78	0.17
PBSC010	132	133.5	1.5	P1192A	0.81	0.02	0.02	20.81	0.62
PBSC010	133.5	135	1.5	P1193A	0.39	0.02	0.01	18.50	0.26
PBSC010	135	136.5	1.5	P1194A	0.61	0.04	0.01	17.99	0.68
PBSC010	136.5	138	1.5	P1195A	0.58	0.02	0.01	20.95	0.44
PBSC010	138	139.5	1.5	P1196A	0.49	0.02	0.01	21.43	0.38
PBSC010	139.5	141	1.5	P1197A	0.71	0.04	0.02	22.96	0.52
PBSC010	141	142.5	1.5	P1198A	0.93	0.05	0.02	22.25	0.82
PBSC010	142.5	144	1.5	P1199A	0.74	0.04	0.02	20.80	0.72
PBSC010	144	145.5	1.5	P1201A	0.87	0.05	0.02	21.83	0.73
PBSC010	145.5	147	1.5	P1202A	0.24	0.01	0.01	22.52	0.14
PBSC010	147	148.5	1.5	P1203A	0.29	0.01	0.01	22.85	0.19
PBSC010	148.5	150	1.5	P1204A	0.30	0.01	0.01	23.71	0.16
PBSC010	150	151.5	1.5	P1205A	0.93	0.04	0.02	23.22	0.69
PBSC010	151.5	153	1.5	P1206A	0.79	0.04	0.01	23.06	0.64
PBSC010	153	154.5	1.5	P1207A	0.31	0.02	0.01	23.41	0.21
PBSC010	154.5	156	1.5	P1208A	0.60	0.03	0.01	23.65	0.45
PBSC010	154.5	157.5	1.5	P1209A	0.27	0.00	0.01	23.84	0.15
PBSC010 PBSC010	157.5	157.5	1.5	P1209A P1210A	0.27	0.00	0.01	23.31	0.13
	157.5		1.5	P1210A P1211A	0.25	0.00	0.01		0.14
PBSC010 PBSC010		160.5 162	1.5	P1211A P1212A		0.02	0.01	18.61	0.09
PBSC010	160.5				0.27			19.55	
PBSC010	162	163.5	1.5	P1213A	0.24	0.00	0.01	22.52	0.15
PBSC010	163.5	165	1.5	P1214A	0.23	0.00	0.01	21.05	0.13
PBSC010	165	166.5	1.5	P1215A	0.19	0.01	0.01	21.11	0.12
PBSC010	166.5	168	1.5	P1216A	0.62	0.03	0.01	23.05	0.48
PBSC010	168	169.5	1.5	P1217A	0.30	0.00	0.01	22.69	0.19
PBSC010	169.5	171	1.5	P1218A	1.11	0.06	0.01	22.74	0.94
PBSC010	171	172.5	1.5	P1219A	0.32	0.01	0.01	22.13	0.21
PBSC010	172.5	174	1.5	P1220A	0.23	0.01	0.01	22.16	0.12
PBSC010	174	175.5	1.5	P1221A	0.31	0.01	0.01	22.07	0.18
PBSC010	175.5	177	1.5	P1222A	0.24	0.00	0.01	22.74	0.13
PBSC010	177	178.5	1.5	P1223A	0.18	0.00	0.01	20.43	0.09
PBSC010	178.5	180	1.5	P1224A	0.34	0.02	0.01	21.14	0.25
PBSC010	180	181.5	1.5	P1226A	0.61	0.04	0.01	19.67	0.46
PBSC010	181.5	183	1.5	P1227A	0.12	0.06	0.01	17.28	1.12
PBSC010	183	184.5	1.5	P1228A	0.39	0.02	0.01	20.81	0.29
			-						

Page	1	1	
гауе			

	mFrom	mTo			Ma	S			
HoleId		_	Interval	SampleNo	Ni	Cu	Co	Mg	
PBSC010	184.5	186	1.5	P1229A	0.21	0.01	0.01	22.05	0.10
PBSC010	186	187.5	1.5	P1230A	0.28	0.01	0.01	20.91	0.17
PBSC010	187.5	189	1.5	P1231A	0.63	0.04	0.02	21.68	0.47
PBSC010	189	190.5	1.5	P1232A	0.30	0.01	0.01	22.27	0.20
PBSC010	190.5	192	1.5	P1233A	0.64	0.04	0.02	21.94	0.50
PBSC010	192	193.5	1.5	P1234A	0.78	0.04	0.02	20.56	0.62
PBSC010	193.5	195	1.5	P1235A	0.77	0.04	0.02	21.49	0.57
PBSC010	195	196.5	1.5	P1236A	1.78	0.07	0.03	20.79	1.52
PBSC010	196.5	198	1.5	P1237A	0.79	0.03	0.02	18.69	0.62
PBSC010	198	199.5	1.5	P1238A	0.36	0.01	0.01	21.85	0.19
PBSC010	199.5	201	1.5	P1239A	0.23	0.00	0.01	21.96	0.08
PBSC010	201	202.5	1.5	P1240A	0.22	0.00	0.01	21.85	0.08
PBSC010	202.5	204	1.5	P1241A	0.36	0.01	0.01	21.05	0.19
PBSC010	204	205.5	1.5	P1242A	0.39	0.02	0.01	21.09	0.20
PBSC010	205.5	207	1.5	P1243A	0.31	0.00	0.01	22.33	0.13
PBSC010	207	208.5	1.5	P1244A	0.23	0.00	0.01	21.92	0.08
PBSC010	208.5	210	1.5	P1245A	0.25	0.00	0.01	19.54	0.12
PBSC010	210	211.5	1.5	P1246A	0.23	0.00	0.01	21.65	0.09
PBSC010	211.5	211.5	1.5	P1247A	0.24	0.00	0.01	19.97	0.09
PBSC010 PBSC010	211.5	213	1.5	P1247A P1248A	0.24	0.00	0.01	20.93	0.09
PBSC010 PBSC010	213	214.5	1.5	P1248A P1249A	0.24	0.01	0.01	20.95	0.09
PBSC010 PBSC010	214.5	216	1.5	P1249A P1251A	0.22	0.00	0.01	21.39	0.07
PBSC010 PBSC010	210	217.5	1.5	P1251A P1252A	0.22	0.01	0.01	22.51	0.08
PBSC010	219	220.5	1.5	P1253A	0.23	0.00	0.01	22.89	0.09
PBSC010	220.5	222	1.5	P1254A	0.20	0.00	0.01	22.14	0.07
PBSC010	222	223.5	1.5	P1255A	0.17	0.01	0.01	19.06	0.08
PBSC010	223.5	225	1.5	P1256A	0.24	0.01	0.01	21.31	0.12
PBSC010	225	226.5	1.5	P1257A	0.21	0.00	0.01	19.66	0.10
PBSC010	226.5	228	1.5	P1258A	0.17	0.00	0.01	19.69	0.06
PBSC010	228	229.5	1.5	P1259A	0.19	0.00	0.01	20.86	0.07
PBSC010	229.5	231	1.5	P1260A	0.19	0.00	0.01	20.35	0.07
HoleId									
noieiù	mFrom	mTo	Interval	SampleNo	Ni	Cu	Со	Mg	S
PBSC011	mFrom 0	mTo 1.5	Interval			Cu 0.00	Co 0.01	Mg 20.68	
			Interval	SampleNo	Ni				S
PBSC011	0	1.5	Interval	SampleNo P1261A	Ni 0.25	0.00	0.01	20.68	S 0.04
PBSC011 PBSC011	0 1.5	1.5 3	Interval	SampleNo P1261A P1262A	Ni 0.25 0.27	0.00 0.00	0.01 0.01	20.68 20.86	S 0.04 0.03
PBSC011 PBSC011 PBSC011	0 1.5 3	1.5 3 4.5	Interval	SampleNo P1261A P1262A P1263A	Ni 0.25 0.27 0.23	0.00 0.00 0.00	0.01 0.01 0.01	20.68 20.86 20.84	S 0.04 0.03 0.03
PBSC011 PBSC011 PBSC011 PBSC011	0 1.5 3 4.5	1.5 3 4.5 6	Interval	SampleNo P1261A P1262A P1263A P1264A	Ni 0.25 0.27 0.23 0.27	0.00 0.00 0.00 0.00	0.01 0.01 0.01 0.01	20.68 20.86 20.84 21.02	S 0.04 0.03 0.03 0.03
PBSC011 PBSC011 PBSC011 PBSC011 PBSC011	0 1.5 3 4.5 6	1.5 3 4.5 6 7.5	Interval	SampleNo P1261A P1262A P1263A P1264A P1265A	Ni 0.25 0.27 0.23 0.27 0.21	0.00 0.00 0.00 0.00 0.00	0.01 0.01 0.01 0.01 0.01	20.68 20.86 20.84 21.02 13.87	S 0.04 0.03 0.03 0.03 0.06
PBSC011 PBSC011 PBSC011 PBSC011 PBSC011 PBSC011	0 1.5 3 4.5 6 7.5	1.5 3 4.5 6 7.5 9	Interval	SampleNo P1261A P1262A P1263A P1264A P1265A P1266A	Ni 0.25 0.27 0.23 0.27 0.21 0.00	0.00 0.00 0.00 0.00 0.00 0.00	0.01 0.01 0.01 0.01 0.01 0.00	20.68 20.86 20.84 21.02 13.87 1.05	S 0.04 0.03 0.03 0.03 0.06 0.32
PBSC011PBSC011PBSC011PBSC011PBSC011PBSC011PBSC011PBSC011PBSC011PBSC011	0 1.5 3 4.5 6 7.5 9 10.5	1.5 3 4.5 6 7.5 9 10.5 12	Interval	SampleNo P1261A P1262A P1263A P1264A P1265A P1266A P1266A P1267A P1268A	Ni 0.25 0.27 0.23 0.27 0.21 0.00 0.13 0.25	0.00 0.00 0.00 0.00 0.00 0.00 0.00 0.0	0.01 0.01 0.01 0.01 0.01 0.00 0.00 0.00	20.68 20.86 20.84 21.02 13.87 1.05 9.38	S 0.04 0.03 0.03 0.03 0.03 0.103 0.104 0.32 0.14 0.33
PBSC011PBSC011PBSC011PBSC011PBSC011PBSC011PBSC011PBSC011PBSC011PBSC011PBSC011	0 1.5 3 4.5 6 7.5 9	1.5 3 4.5 6 7.5 9 10.5	Interval	SampleNo P1261A P1262A P1263A P1264A P1265A P1266A P1267A P1268A P1269A	Ni 0.25 0.27 0.23 0.27 0.21 0.00 0.13	0.00 0.00 0.00 0.00 0.00 0.00 0.00	0.01 0.01 0.01 0.01 0.01 0.00 0.00	20.68 20.86 21.02 13.87 1.05 9.38 18.82 20.62	S 0.04 0.03 0.03 0.03 0.06 0.32 0.14
PBSC011PBSC011PBSC011PBSC011PBSC011PBSC011PBSC011PBSC011PBSC011PBSC011PBSC011PBSC011PBSC011	0 1.5 3 4.5 6 7.5 9 10.5 12 13.5	1.5 3 4.5 6 7.5 9 10.5 12 13.5 15	Interval	SampleNo P1261A P1262A P1263A P1264A P1265A P1266A P1267A P1267A P1268A P1269A P1270A	Ni 0.25 0.27 0.23 0.27 0.21 0.00 0.13 0.25 0.26 0.40	0.00 0.00 0.00 0.00 0.00 0.00 0.00 0.0	0.01 0.01 0.01 0.01 0.00 0.00 0.00 0.01 0.01	20.68 20.86 21.02 13.87 1.05 9.38 18.82 20.62 20.61	S 0.04 0.03 0.03 0.06 0.32 0.14 0.33 0.39 0.57
PBSC011PBSC011PBSC011PBSC011PBSC011PBSC011PBSC011PBSC011PBSC011PBSC011PBSC011PBSC011PBSC011PBSC011PBSC011	0 1.5 3 4.5 6 7.5 9 10.5 12 13.5 15	$ \begin{array}{r} 1.5\\3\\4.5\\6\\7.5\\9\\10.5\\12\\13.5\\15\\16.5\end{array} $	Interval	SampleNo P1261A P1262A P1263A P1264A P1265A P1266A P1267A P1268A P1269A P1270A P1271A	Ni 0.25 0.27 0.23 0.27 0.21 0.00 0.13 0.25 0.26 0.40 0.65	0.00 0.00 0.00 0.00 0.00 0.00 0.00 0.0	0.01 0.01 0.01 0.01 0.01 0.00 0.00 0.01 0.01 0.01 0.02	20.68 20.86 20.84 21.02 13.87 1.05 9.38 18.82 20.62 20.61 19.70	S 0.04 0.03 0.03 0.03 0.03 0.04 0.32 0.14 0.33 0.39 0.57 1.47
PBSC011PBSC011PBSC011PBSC011PBSC011PBSC011PBSC011PBSC011PBSC011PBSC011PBSC011PBSC011PBSC011PBSC011PBSC011PBSC011PBSC011	$\begin{array}{c} 0 \\ 1.5 \\ 3 \\ 4.5 \\ 6 \\ 7.5 \\ 9 \\ 10.5 \\ 12 \\ 13.5 \\ 15 \\ 16.5 \end{array}$	$ \begin{array}{r} 1.5\\3\\4.5\\6\\7.5\\9\\10.5\\12\\13.5\\15\\16.5\\18\end{array} $	Interval	SampleNo P1261A P1262A P1263A P1264A P1265A P1265A P1266A P1267A P1269A P1269A P1270A P1271A P1272A	Ni 0.25 0.27 0.23 0.27 0.21 0.00 0.13 0.25 0.26 0.40 0.65	0.00 0.00 0.00 0.00 0.00 0.00 0.00 0.0	0.01 0.01 0.01 0.01 0.00 0.00 0.01 0.01	20.68 20.84 21.02 13.87 1.05 9.38 18.82 20.62 20.61 19.70 19.25	s 0.04 0.03 0.03 0.06 0.32 0.14 0.33 0.39 0.57 1.47 1.94
PBSC011	0 1.5 3 4.5 6 7.5 9 10.5 12 13.5 15 16.5 18	$ \begin{array}{r} 1.5\\3\\4.5\\6\\7.5\\9\\10.5\\12\\13.5\\15\\16.5\\18\\19.5\end{array} $	Interval	SampleNo P1261A P1262A P1263A P1264A P1265A P1266A P1267A P1268A P1269A P1270A P1271A P1271A P1272A P1273A	Ni 0.25 0.27 0.23 0.27 0.21 0.00 0.13 0.25 0.26 0.40 0.65 0.90	0.00 0.00 0.00 0.00 0.00 0.00 0.00 0.0	0.01 0.01 0.01 0.01 0.00 0.00 0.01 0.01	20.68 20.84 21.02 13.87 1.05 9.38 18.82 20.62 20.61 19.70 19.25 20.11	S 0.04 0.03 0.03 0.03 0.03 0.04 0.32 0.14 0.33 0.39 0.57 1.47 1.94 1.10
PBSC011	0 1.5 3 4.5 6 7.5 9 10.5 12 13.5 15 16.5 18 19.5	$ \begin{array}{r} 1.5\\3\\4.5\\6\\7.5\\9\\10.5\\12\\13.5\\15\\16.5\\18\\19.5\\21\end{array} $	Interval	SampleNo P1261A P1262A P1263A P1264A P1265A P1266A P1267A P1268A P1269A P1270A P1270A P1271A P1272A P1272A P1273A P1274A	Ni 0.25 0.27 0.23 0.27 0.21 0.00 0.13 0.25 0.26 0.40 0.65 0.90 0.49	0.00 0.00 0.00 0.00 0.00 0.00 0.00 0.0	0.01 0.01 0.01 0.01 0.00 0.00 0.01 0.01	20.68 20.84 21.02 13.87 1.05 9.38 18.82 20.62 20.61 19.70 19.25 20.11 21.07	S 0.04 0.03 0.03 0.03 0.03 0.04 0.32 0.14 0.33 0.39 0.57 1.47 1.94 1.10 0.31
PBSC011	0 1.5 3 4.5 6 7.5 9 10.5 12 13.5 15 16.5 18 19.5 21	$ \begin{array}{r} 1.5\\3\\4.5\\6\\7.5\\9\\10.5\\12\\13.5\\15\\16.5\\18\\19.5\\21\\22.5\\\end{array} $	Interval	SampleNo P1261A P1262A P1263A P1264A P1265A P1266A P1267A P1267A P1269A P1270A P1271A P1272A P1272A P1273A P1274A P1274A P1276A	Ni 0.25 0.27 0.23 0.27 0.21 0.00 0.13 0.25 0.26 0.40 0.65 0.90 0.49 0.79	0.00 0.00 0.00 0.00 0.00 0.00 0.00 0.0	0.01 0.01 0.01 0.01 0.00 0.00 0.01 0.01	20.68 20.84 21.02 13.87 1.05 9.38 18.82 20.62 20.61 19.70 19.25 20.11 21.07 20.01	S 0.04 0.03 0.03 0.03 0.03 0.04 0.32 0.14 0.33 0.39 0.57 1.47 1.94 1.10 0.31 0.56
PBSC011	0 1.5 3 4.5 6 7.5 9 10.5 12 13.5 15 16.5 18 19.5 21 22.5	$ \begin{array}{r} 1.5\\3\\4.5\\6\\7.5\\9\\10.5\\12\\13.5\\15\\16.5\\18\\19.5\\21\\22.5\\24\end{array} $	Interval	SampleNo P1261A P1262A P1263A P1264A P1265A P1266A P1267A P1267A P1269A P1270A P1271A P1272A P1272A P1273A P1274A P1274A P1276A P1277A	Ni 0.25 0.27 0.23 0.27 0.21 0.00 0.13 0.25 0.26 0.40 0.65 0.90 0.49 0.79 0.91	0.00 0.00 0.00 0.00 0.00 0.00 0.00 0.0	0.01 0.01 0.01 0.01 0.00 0.00 0.01 0.01	20.68 20.84 21.02 13.87 1.05 9.38 18.82 20.62 20.61 19.70 19.25 20.11 21.07 20.01 20.15	S 0.04 0.03 0.03 0.03 0.03 0.04 0.32 0.14 0.33 0.57 1.47 1.94 1.10 0.31 0.56 0.54
PBSC011	0 1.5 3 4.5 6 7.5 9 10.5 12 13.5 15 16.5 18 19.5 21 22.5 24	$ \begin{array}{r} 1.5\\3\\4.5\\6\\7.5\\9\\10.5\\12\\13.5\\15\\16.5\\18\\19.5\\21\\22.5\\24\\25.5\end{array} $	Interval	SampleNo P1261A P1262A P1263A P1264A P1265A P1266A P1267A P1267A P1269A P1270A P1271A P1272A P1272A P1273A P1274A P1276A P1276A P1277A P1277A	Ni 0.25 0.27 0.23 0.27 0.21 0.00 0.13 0.25 0.26 0.40 0.65 0.690 0.49 0.79 0.91 0.94	0.00 0.00 0.00 0.00 0.00 0.00 0.00 0.0	0.01 0.01 0.01 0.01 0.00 0.00 0.01 0.01	20.68 20.84 21.02 13.87 1.05 9.38 18.82 20.62 20.61 19.70 19.25 20.11 21.07 20.01 20.01 20.15 19.85	S 0.04 0.03 0.03 0.03 0.03 0.04 0.32 0.14 0.33 0.57 1.47 1.94 1.10 0.31 0.56 0.54
PBSC011	$\begin{array}{c} 0 \\ 1.5 \\ 3 \\ 4.5 \\ 6 \\ 7.5 \\ 9 \\ 10.5 \\ 12 \\ 13.5 \\ 15 \\ 16.5 \\ 18 \\ 19.5 \\ 21 \\ 22.5 \\ 24 \\ 25.5 \\ \end{array}$	$ \begin{array}{r} 1.5\\3\\4.5\\6\\7.5\\9\\10.5\\12\\13.5\\15\\16.5\\18\\19.5\\21\\22.5\\24\\25.5\\27\end{array} $	Interval	SampleNo P1261A P1262A P1263A P1264A P1265A P1265A P1267A P1267A P1269A P1270A P1271A P1273A P1274A P1276A P1277A P1277A P1277A P1277A P1277A P1277A P1278A P1279A	Ni 0.25 0.27 0.23 0.27 0.21 0.00 0.13 0.25 0.26 0.40 0.65 0.690 0.79 0.911 0.944 0.655	0.00 0.00 0.00 0.00 0.00 0.00 0.00 0.0	0.01 0.01 0.01 0.01 0.01 0.01 0.01 0.01 0.00 0.01 0.01 0.01 0.01 0.01 0.01 0.02 0.02 0.02 0.02 0.02 0.02 0.02	20.68 20.84 21.02 13.87 1.05 9.38 18.82 20.62 20.61 19.70 19.25 20.11 21.07 20.01 20.01 20.15 19.85 21.36	S 0.04 0.03 0.03 0.03 0.04 0.32 0.14 0.33 0.57 1.47 1.94 1.10 0.31 0.56 0.54 0.51
PBSC011	0 1.5 3 4.5 6 7.5 9 10.5 12 13.5 15 16.5 18 19.5 21 22.5 24 25.5 27	$ \begin{array}{r} 1.5\\3\\4.5\\6\\7.5\\9\\10.5\\12\\13.5\\15\\16.5\\18\\19.5\\21\\22.5\\24\\25.5\\24\\25.5\\27\\28.5\end{array} $	Interval	SampleNo P1261A P1262A P1263A P1264A P1265A P1266A P1267A P1269A P1269A P1270A P1270A P1271A P1272A P1273A P1274A P1274A P1276A P1277A P1277A P1277A P1277A P1278A P1279A P1280A	Ni 0.25 0.27 0.23 0.27 0.21 0.00 0.13 0.25 0.26 0.49 0.79 0.901 0.949 0.94 0.95	0.00 0.00 0.00 0.00 0.00 0.00 0.00 0.0	0.01 0.01 0.01 0.01 0.01 0.01 0.01 0.01 0.00 0.01 0.01 0.01 0.01 0.01 0.01 0.02 0.02 0.02 0.02 0.02 0.02 0.02 0.02 0.02 0.02	20.68 20.84 21.02 13.87 1.05 9.38 18.82 20.62 20.61 19.70 19.25 20.11 21.07 20.01 20.15 19.85 21.36 20.77	S 0.04 0.03 0.03 0.03 0.04 0.32 0.14 0.33 0.57 1.47 1.94 1.10 0.31 0.56 0.54 0.51 0.32 0.39
PBSC011 PBSC011	0 1.5 3 4.5 6 7.5 9 10.5 12 13.5 15 16.5 18 19.5 21 22.5 24 25.5 27 28.5	$ \begin{array}{r} 1.5\\3\\4.5\\6\\7.5\\9\\10.5\\12\\13.5\\15\\16.5\\18\\19.5\\21\\22.5\\24\\25.5\\27\\28.5\\30\end{array} $	Interval	SampleNo P1261A P1262A P1263A P1264A P1265A P1266A P1266A P1267A P1269A P1270A P1271A P1272A P1272A P1272A P1273A P1274A P1276A P1277A P1277A P1277A P1278A P1279A P1280A P1281A	Ni 0.25 0.27 0.23 0.27 0.21 0.00 0.13 0.25 0.26 0.49 0.79 0.901 0.94 0.95 0.91 0.92 0.93 0.94 0.95 0.95	0.00 0.00 0.00 0.00 0.00 0.00 0.00 0.0	0.01 0.01 0.01 0.01 0.01 0.01 0.01 0.01 0.00 0.01 0.00 0.01 0.01 0.01 0.01 0.02 0.02 0.02 0.02 0.02 0.02 0.02 0.02 0.02 0.02 0.02 0.02 0.02	20.68 20.84 21.02 13.87 1.05 9.38 18.82 20.62 20.61 19.70 19.25 20.11 21.07 20.01 20.15 19.85 21.36 20.77 21.36	S 0.04 0.03 0.03 0.03 0.03 0.04 0.32 0.14 0.33 0.39 0.57 1.47 1.94 1.10 0.31 0.56 0.54 0.51 0.32 0.39 0.32 0.39 0.32 0.39 0.34
PBSC011	0 1.5 3 4.5 6 7.5 9 10.5 12 13.5 15 16.5 18 19.5 21 22.5 24 25.5 27 28.5 30	1.5 3 4.5 6 7.5 9 10.5 12 13.5 15 16.5 18 19.5 21 22.5 24 25.5 27 28.5 30 31.5	Interval	SampleNo P1261A P1262A P1263A P1264A P1265A P1266A P1266A P1267A P1269A P1270A P1270A P1271A P1272A P1272A P1274A P1274A P1276A P1277A P1277A P1277A P1278A P1279A P1279A P1280A P1281A P1282A	Ni 0.25 0.27 0.23 0.27 0.21 0.00 0.13 0.25 0.26 0.49 0.65 0.90 0.49 0.79 0.91 0.94 0.65 0.75 0.65 0.75 0.65 0.75	0.00 0.00 0.00 0.00 0.00 0.00 0.00 0.0	0.01 0.01 0.01 0.01 0.01 0.01 0.00 0.01 0.00 0.01 0.00 0.01 0.01 0.01 0.02 0.02 0.02 0.02 0.02 0.02 0.02 0.02 0.02 0.02 0.02 0.02 0.02 0.02	20.68 20.84 21.02 13.87 1.05 9.38 18.82 20.62 20.61 19.70 19.25 20.11 21.07 20.01 20.15 19.85 21.36 20.77 21.36 20.98	S 0.04 0.03 0.03 0.03 0.04 0.32 0.14 0.33 0.57 1.47 1.94 1.10 0.31 0.56 0.54 0.51 0.32 0.39 0.34 0.30
PBSC011	0 1.5 3 4.5 6 7.5 9 10.5 12 13.5 15 16.5 18 19.5 21 22.5 24 25.5 24 25.5 27 28.5 30 31.5	1.5 3 4.5 6 7.5 9 10.5 12 13.5 15 16.5 18 19.5 21 22.5 24 25.5 27 28.5 30 31.5 33	Interval	SampleNo P1261A P1262A P1263A P1264A P1265A P1266A P1267A P1267A P1269A P1270A P1271A P1272A P1272A P1274A P1274A P1276A P1277A P1277A P1278A P1279A P1279A P1280A P1281A P1282A P1283A	Ni 0.25 0.27 0.23 0.27 0.21 0.00 0.13 0.25 0.26 0.49 0.65 0.90 0.49 0.79 0.91 0.94 0.65 0.75 0.65 0.75 0.65 0.75 0.65 0.75 0.65 0.75 0.65	0.00 0.00 0.00 0.00 0.00 0.00 0.00 0.0	0.01 0.01 0.01 0.01 0.01 0.01 0.01 0.01 0.00 0.01 0.00 0.01 0.01 0.01 0.02 0.02 0.02 0.02 0.02 0.02 0.02 0.02 0.02 0.02 0.02 0.02 0.02 0.02 0.02 0.02	20.68 20.84 21.02 13.87 1.05 9.38 18.82 20.62 20.61 19.70 19.25 20.11 21.07 20.01 20.15 19.85 21.36 20.77 21.36 20.98	S 0.04 0.03 0.03 0.03 0.04 0.03 0.03 0.03 0.14 0.32 0.14 0.33 0.57 1.47 1.94 1.10 0.31 0.56 0.54 0.51 0.32 0.34 0.30 0.35
PBSC011	0 1.5 3 4.5 6 7.5 9 10.5 12 13.5 15 16.5 18 19.5 21 22.5 24 25.5 24 25.5 27 28.5 30 31.5 33	$ \begin{array}{r} 1.5 \\ 3 \\ 4.5 \\ 6 \\ 7.5 \\ 9 \\ 10.5 \\ 12 \\ 13.5 \\ 15 \\ 16.5 \\ 18 \\ 19.5 \\ 21 \\ 22.5 \\ 24 \\ 25.5 \\ 27 \\ 28.5 \\ 30 \\ 31.5 \\ 33 \\ 34.5 \\ \end{array} $	Interval	SampleNo P1261A P1262A P1263A P1264A P1265A P1265A P1266A P1267A P1267A P1269A P1270A P1271A P1272A P1274A P1284A	Ni 0.25 0.27 0.23 0.27 0.23 0.27 0.21 0.00 0.13 0.25 0.26 0.40 0.65 0.90 0.49 0.79 0.91 0.94 0.65 0.75 0.65 0.58 0.67 0.95	0.00 0.00 0.00 0.00 0.00 0.00 0.00 0.0	0.01 0.01 0.01 0.01 0.01 0.01 0.01 0.01 0.00 0.01 0.00 0.01 0.01 0.01 0.02 0.02 0.02 0.02 0.02 0.02 0.02 0.02 0.02 0.02 0.02 0.02 0.02 0.02 0.02 0.02 0.02	20.68 20.84 21.02 13.87 1.05 9.38 18.82 20.62 20.61 19.70 19.25 20.11 21.07 20.01 20.15 19.85 21.36 20.77 21.36 20.98 20.99 20.83	S 0.04 0.03 0.03 0.03 0.04 0.32 0.14 0.33 0.57 1.47 1.94 1.10 0.31 0.56 0.54 0.51 0.32 0.39 0.34 0.30
PBSC011	0 1.5 3 4.5 6 7.5 9 10.5 12 13.5 15 16.5 18 19.5 21 22.5 24 25.5 27 28.5 30 31.5 33 34.5	$ \begin{array}{r} 1.5 \\ 3 \\ 4.5 \\ 6 \\ 7.5 \\ 9 \\ 10.5 \\ 12 \\ 13.5 \\ 15 \\ 16.5 \\ 18 \\ 19.5 \\ 21 \\ 22.5 \\ 24 \\ 25.5 \\ 27 \\ 28.5 \\ 30 \\ 31.5 \\ 33 \\ 34.5 \\ 36 \\ \end{array} $	Interval	SampleNo P1261A P1262A P1263A P1264A P1265A P1266A P1267A P1267A P1269A P1270A P1271A P1272A P1272A P1274A P1274A P1276A P1277A P1277A P1278A P1279A P1279A P1280A P1281A P1282A P1283A	Ni 0.25 0.27 0.23 0.27 0.21 0.00 0.13 0.25 0.26 0.49 0.65 0.90 0.49 0.79 0.91 0.94 0.65 0.75 0.65 0.75 0.65 0.75 0.65 0.75 0.65 0.75 0.65	0.00 0.00 0.00 0.00 0.00 0.00 0.00 0.0	0.01 0.01 0.01 0.01 0.01 0.01 0.01 0.01 0.00 0.01 0.00 0.01 0.01 0.01 0.02 0.02 0.02 0.02 0.02 0.02 0.02 0.02 0.02 0.02 0.02 0.02 0.02 0.02 0.02 0.02 0.02 0.02	20.68 20.84 21.02 13.87 1.05 9.38 18.82 20.62 20.61 19.70 19.25 20.11 21.07 20.01 20.01 20.01 20.01 20.01 20.01 20.01 20.01 20.01 20.01 20.01 20.01 20.01 20.03 20.98 20.99 20.83 21.61	S 0.04 0.03 0.03 0.03 0.04 0.32 0.14 0.33 0.57 1.47 1.94 1.10 0.31 0.56 0.54 0.51 0.32 0.33 0.32 0.34 0.30 0.35 0.54 0.42
PBSC011	0 1.5 3 4.5 6 7.5 9 10.5 12 13.5 15 16.5 18 19.5 21 22.5 24 25.5 24 25.5 27 28.5 30 31.5 33	$ \begin{array}{r} 1.5 \\ 3 \\ 4.5 \\ 6 \\ 7.5 \\ 9 \\ 10.5 \\ 12 \\ 13.5 \\ 15 \\ 16.5 \\ 18 \\ 19.5 \\ 21 \\ 22.5 \\ 24 \\ 25.5 \\ 27 \\ 28.5 \\ 30 \\ 31.5 \\ 33 \\ 34.5 \\ \end{array} $	Interval	SampleNo P1261A P1262A P1263A P1264A P1265A P1265A P1266A P1267A P1267A P1269A P1270A P1271A P1272A P1274A P1284A	Ni 0.25 0.27 0.23 0.27 0.23 0.27 0.21 0.00 0.13 0.25 0.26 0.40 0.65 0.90 0.49 0.79 0.91 0.94 0.65 0.75 0.65 0.58 0.67 0.95	0.00 0.00 0.00 0.00 0.00 0.00 0.00 0.0	0.01 0.01 0.01 0.01 0.01 0.01 0.01 0.01 0.00 0.01 0.00 0.01 0.01 0.01 0.02 0.02 0.02 0.02 0.02 0.02 0.02 0.02 0.02 0.02 0.02 0.02 0.02 0.02 0.02 0.02 0.02	20.68 20.84 21.02 13.87 1.05 9.38 18.82 20.62 20.61 19.70 19.25 20.11 21.07 20.01 20.15 19.85 21.36 20.77 21.36 20.98 20.99 20.83	S 0.04 0.03 0.03 0.03 0.03 0.04 0.32 0.14 0.33 0.57 1.47 1.94 1.10 0.31 0.56 0.54 0.51 0.32 0.33 0.32 0.34 0.30 0.35 0.54
PBSC011	0 1.5 3 4.5 6 7.5 9 10.5 12 13.5 15 16.5 18 19.5 21 22.5 24 25.5 27 28.5 30 31.5 33 34.5	$ \begin{array}{r} 1.5 \\ 3 \\ 4.5 \\ 6 \\ 7.5 \\ 9 \\ 10.5 \\ 12 \\ 13.5 \\ 15 \\ 16.5 \\ 18 \\ 19.5 \\ 21 \\ 22.5 \\ 24 \\ 25.5 \\ 27 \\ 28.5 \\ 30 \\ 31.5 \\ 33 \\ 34.5 \\ 36 \\ \end{array} $	Interval	SampleNo P1261A P1262A P1263A P1264A P1265A P1266A P1267A P1267A P1269A P1270A P1271A P1272A P1272A P1274A P1274A P1276A P1277A P1276A P1277A P1278A P1279A P1278A P128A P1280A P1281A P1282A P1283A	Ni 0.25 0.27 0.23 0.27 0.23 0.27 0.21 0.00 0.13 0.25 0.26 0.40 0.65 0.90 0.49 0.79 0.91 0.94 0.65 0.79 0.91 0.94 0.65 0.75 0.65 0.75 0.65 0.75 0.65 0.75 0.65 0.75	0.00 0.00 0.00 0.00 0.00 0.00 0.00 0.0	0.01 0.01 0.01 0.01 0.01 0.01 0.01 0.01 0.00 0.01 0.00 0.01 0.01 0.01 0.02 0.02 0.02 0.02 0.02 0.02 0.02 0.02 0.02 0.02 0.02 0.02 0.02 0.02 0.02 0.02 0.02 0.02	20.68 20.84 21.02 13.87 1.05 9.38 18.82 20.62 20.61 19.70 19.25 20.11 21.07 20.01 20.01 20.01 20.01 20.01 20.01 20.01 20.01 20.01 20.01 20.01 20.01 20.01 20.03 20.98 20.99 20.83 21.61	S 0.04 0.03 0.03 0.03 0.04 0.32 0.14 0.33 0.57 1.47 1.94 1.10 0.31 0.56 0.54 0.51 0.32 0.33 0.32 0.34 0.30 0.35 0.54 0.42

Page	12
i aye	12

PBSC011 40.5 42 P1290A 0.58 0.02 0.01 21.4 0.25 PBSC011 43.5 45.5 P1291A 0.38 0.02 0.01 21.7 0.16 PBSC011 45.5 46.5 P1292A 0.43 0.02 0.02 0.02 0.02 0.02 0.02 0.02 0.02 0.03 0.02 0.02 0.03 0.02 0.02 0.03 0.01 20.75 0.36 PBSC011 48. 49.5 51 P1295A 0.44 0.03 0.02 0.02 0.02 0.03 0.04 0.03 0.02 0.03 0.04 0.03 0.04 0.03 0.02 0.01 20.85 0.01 20.85 0.01 20.85 0.01 20.85 0.01 20.85 0.01 20.85 0.01 20.85 0.01 20.85 0.01 20.85 0.01 20.85 0.01 20.85 0.01 20.85 0.01 20.85 0.01 2										
PBSC011 42 43.5 45 P1291A 0.38 0.02 0.01 20.28 0.78 PBSC011 45.5 45. P1292A 0.39 0.02 0.01 20.68 0.29 PBSC011 45.5 48 P1293A 0.78 0.02 19.57 0.48 PBSC011 48.5 P1294A 0.78 0.02 10.56 0.81 PBSC011 51.5 52.5 P1296A 0.37 0.01 0.01 20.76 0.83 PBSC011 52.5 54 P129A 0.37 0.02 0.01 20.61 0.33 2.02 0.03 3.3 2.02 0.03 3.3 2.02 0.03 3.52 0.33 2.02 0.04 0.33 3.52 0.01 2.01 0.03 1.02 2.83 0.22 0.44 0.11 1.01 2.02 2.04 1.82 0.47 0.71 1.01 0.01 2.01 1.83 0.01 1.01 1.01	HoleId	mFrom	mTo	Interval	SampleNo	Ni	Cu	Со	Mg	S
PBSC011 43.5 45. P1291A 0.33 0.02 0.01 21.17 0.16 PBSC011 45.5 46.5 P1293A 0.43 0.03 0.02 10.67 0.48 PBSC011 48.5 49.5 P1294A 0.78 0.02 0.02 19.56 0.81 PBSC011 49.5 51 P1295A 0.84 0.02 0.01 0.01 20.16 0.83 PBSC011 51.5 52.5 P1296A 0.37 0.01 0.01 20.75 0.36 PBSC011 55.5 57 P1299A 2.10 0.03 0.04 16.93 3.27 PBSC011 61.5 61.5 P1303A 0.28 0.00 0.01 20.44 0.11 PBSC011 63.5 66 P1306A 0.59 0.00 0.01 20.44 0.11 PBSC011 64.5 P130A 0.66 0.02 0.02 1.88 1.42 PBSC011										
PBSC011 45. 46.5 P1292A 0.43 0.03 0.01 20.68 0.29 PBSC011 46.5 48 P1293A 0.78 0.03 0.02 19.67 0.48 PBSC011 49.5 51 P1295A 0.58 0.03 0.02 0.01 0.03 0.02 0.16 0.83 PBSC011 51. 52.5 54 P1297A 0.30 0.01 0.01 21.07 0.13 PBSC011 55.5 57 P1298A 2.10 0.03 0.04 1.03 2.27 PBSC011 55.5 60 P1303A 0.28 0.00 0.01 20.44 0.47 PBSC011 66 61.5 P1305A 1.59 0.01 0.03 1.54 0.44 PBSC011 66.5 F1305A 1.59 0.01 0.03 1.54 0.47 PBSC011 67.5 69 P1306A 0.58 0.01 0.02 1.02 0.28						0.98				
PBSC011 46.5 48 P1293A 0.59 0.03 0.02 19.67 0.48 PBSC011 49.5 51 P1295A 0.84 0.02 0.02 0.03 0.02 0.05 0.16 0.83 PBSC011 51 52.5 54 P1297A 0.30 0.01 0.01 20.75 0.33 PBSC011 54 55.5 P129A 0.30 0.02 0.02 0.02 0.02 0.02 0.02 0.02 0.02 0.02 0.02 0.02 0.02 0.02 0.03 0.04 16.93 3.27 PBSC011 55.5 57 P130A 0.26 0.00 0.01 0.02 0.04 1.03 1.04 0.051 0.01 0.03 1.04 0.01 0.03 1.04 0.03 1.02 0.02 0.04 1.03 1.04 0.02 0.02 0.03 1.07 1.03 1.05 0.01 0.01 1.02 1.02 0.06	PBSC011					0.33				
PBSC011 48 49.5 P1294A 0.78 0.02 0.02 19.56 0.81 PBSC011 51 51 P1295A 0.30 0.01 0.01 20.75 0.36 PBSC011 52.5 54 P1297A 0.30 0.01 0.01 20.75 0.36 PBSC011 55.5 57 P129A 0.30 0.04 16.93 3.27 PBSC011 55.5 57 P129A 0.26 0.00 0.01 20.82 0.00 0.01 20.82 0.00 0.01 20.82 0.00 0.01 20.82 0.00 0.01 20.82 0.00 0.01 20.81 0.01 0.03 1.04 0.01 1.08 0.01 0.02 1.04 0.01 1.08 0.02 0.02 1.03 0.02 0.02 1.04 0.03 0.01 1.01 0.02 1.03 0.02 0.02 1.03 0.02 0.02 1.03 0.01 0.02 1.03	PBSC011	45	46.5		P1292A	0.43	0.03	0.01	20.68	0.29
PBSC011 49.5 51 P1295A 0.84 0.03 0.02 20.16 0.83 PBSC011 52.5 54 P1297A 0.30 0.01 0.01 2.07 0.36 PBSC011 55.5 57 P1298A 0.37 0.02 0.01 2.062 0.63 3.27 PBSC011 55.5 57 P1299A 2.10 0.03 0.04 6.63 3.27 PBSC011 56.5 60 P1303A 0.28 0.00 0.01 2.014 0.11 PBSC011 60.6 61.5 P1303A 0.28 0.00 0.01 8.27 4.04 PBSC011 66.3 64.5 P1306A 2.89 0.01 0.01 1.824 0.44 PBSC011 67.5 69 P1308A 0.66 0.02 0.02 0.83 0.74 PBSC011 72 73.5 P1313A 0.42 0.00 0.11 4.14 0.28 PBSC011	PBSC011	46.5	48		P1293A	0.59	0.03	0.02	19.67	0.48
PBSC011 51 52.5 P1296A 0.57 0.01 0.01 20.75 0.36 PBSC011 52.5 54 P1297A 0.30 0.01 0.01 20.62 0.18 PBSC011 55.5 57 P1299A 2.10 0.03 0.04 16.93 3.27 PBSC011 58.5 57 P1301A 0.44 0.00 0.01 20.84 0.28 PBSC011 61.5 F1303A 0.28 0.00 0.01 12.07 0.11 PBSC011 61.5 63 P1303A 0.28 0.00 0.01 13.84 0.47 PBSC011 66 67.5 P1307A 1.01 0.02 0.02 1.88 1.44 PBSC011 70.5 72 P1310A 0.37 0.01 0.01 1.8.2 0.28 PBSC011 75.5 76.5 P1313A 0.26 0.00 0.1 2.1.47 0.39 PBSC011 75.5 76.5 </td <td>PBSC011</td> <td>48</td> <td>49.5</td> <td></td> <td>P1294A</td> <td>0.78</td> <td>0.02</td> <td>0.02</td> <td>19.56</td> <td>0.81</td>	PBSC011	48	49.5		P1294A	0.78	0.02	0.02	19.56	0.81
PBSC011 52.5 54 P1297A 0.30 0.01 0.01 21.07 0.13 PBSC011 55.5 57 P1298A 0.37 0.02 0.01 20.62 0.18 PBSC011 55.5 57 S8.5 P1301A 0.44 0.00 0.01 20.84 0.28 PBSC011 660 61.5 P1303A 0.28 0.00 0.01 20.14 0.11 PBSC011 63.5 66 P1306A 0.51 0.00 0.01 18.04 0.47 PBSC011 64.5 66 P1306A 1.59 0.01 0.03 15.08 5.01 PBSC011 67.5 69 P1308A 0.66 0.02 0.02 20.28 3.0.7 PBSC011 75 72 P1310A 0.41 0.01 12.14 0.39 PBSC011 75 76.5 P1313A 0.26 0.00 0.01 21.28 0.02 PBSC011 75.	PBSC011	49.5	51		P1295A	0.84	0.03	0.02	20.16	0.83
PBSC011 54 55.5 P1298A 0.37 0.02 0.01 20.62 0.13 PBSC011 55.5 57 P1294A 2.10 0.04 16.93 3.27 PBSC011 58.5 60 P1302A 0.26 0.00 0.01 20.34 0.28 PBSC011 61.5 61.5 P1303A 0.28 0.00 0.01 20.14 0.11 PBSC011 61.5 61.5 P1304A 0.51 0.00 0.01 1.8.4 0.47 PBSC011 64.5 66 P1306A 0.58 0.02 0.02 1.8.89 1.42 PBSC011 67.5 69 P1308A 0.66 0.02 0.02 1.03 1.03 PBSC011 70.5 72 P131A 0.34 0.01 0.01 2.14 0.27 PBSC011 75.5 76.5 P131A 0.24 0.00 0.01 2.14 0.02 PBSC011 75.5 76.5 <td>PBSC011</td> <td>51</td> <td>52.5</td> <td></td> <td>P1296A</td> <td>0.57</td> <td>0.01</td> <td>0.01</td> <td>20.75</td> <td>0.36</td>	PBSC011	51	52.5		P1296A	0.57	0.01	0.01	20.75	0.36
PBSC011 55.5 57 P1299A 2.10 0.03 0.04 16.93 3.27 PBSC011 57 58.5 P1301A 0.44 0.00 0.01 20.84 0.28 PBSC011 60 61.5 P1303A 0.28 0.00 0.01 20.74 0.11 PBSC011 63 64.5 P1305A 1.59 0.01 0.03 15.08 5.01 PBSC011 66 64.5 P1305A 1.59 0.01 0.01 15.08 5.01 PBSC011 66.5 67.5 P1307A 1.01 0.02 0.02 18.89 1.42 PBSC011 70.5 72 P1310A 0.37 0.01 0.01 21.49 0.27 PBSC011 72 73.5 P1313A 0.26 0.00 0.01 22.24 0.02 PBSC011 75 75 P1313A 0.26 0.00 0.01 22.25 0.02 PBSC011 75	PBSC011	52.5	54		P1297A	0.30	0.01	0.01	21.07	0.13
PBSC011 57 58.5 P1301A 0.44 0.00 0.01 20.84 0.28 PBSC011 60 61.5 P1302A 0.26 0.00 0.01 20.14 0.11 PBSC011 61.5 63 P1304A 0.51 0.00 0.01 18.24 0.47 PBSC011 64.5 66 P1306A 1.58 0.02 0.02 18.89 1.42 PBSC011 65 67.5 P1307A 1.01 0.02 10.2 18.89 1.42 PBSC011 69 70.5 P130AA 0.39 0.01 0.01 121.47 0.39 PBSC011 72 73.5 P1312A 0.32 0.00 0.01 121.47 0.39 PBSC011 75.5 76.5 P1313A 0.26 0.00 0.01 22.25 0.05 PBSC011 75.5 78 P1314A 0.23 0.00 0.01 22.46 0.02 PBSC011 78.5<	PBSC011	54	55.5		P1298A	0.37	0.02	0.01	20.62	0.18
PBSC011 58.5 60 P1302A 0.26 0.00 0.01 20.77 0.11 PBSC011 60 61.5 P1303A 0.28 0.00 0.01 12.4 0.11 PBSC011 63.5 63 P1305A 1.59 0.01 0.03 15.08 5.01 PBSC011 66 67.5 P1307A 1.01 0.02 0.02 18.89 1.42 PBSC011 66 67.5 P1308A 0.66 0.02 0.02 12.83 0.74 PBSC011 70.5 69 P1308A 0.37 0.01 0.01 21.47 0.38 PBSC011 70.5 73 P1313A 0.44 0.01 0.11 21.87 0.39 PBSC011 75.5 78 P1313A 0.28 0.00 0.01 22.28 0.05 PBSC011 78.5 78 P1313A 0.28 0.00 0.01 22.09 0.02 PBSC011 78.5	PBSC011	55.5	57		P1299A	2.10	0.03	0.04	16.93	3.27
PBSC011 58.5 60 P1302A 0.26 0.00 0.01 20.77 0.11 PBSC011 60 61.5 P1303A 0.28 0.00 0.01 10.4 0.11 PBSC011 63 64.5 P1305A 1.59 0.01 0.03 15.08 5.01 PBSC011 66 67.5 P1306A 2.58 0.02 0.02 18.89 1.42 PBSC011 66.5 67.5 P1308A 0.66 0.02 10.28 0.28 0.74 PBSC011 70.5 69 P1308A 0.37 0.01 0.01 21.47 0.38 PBSC011 70.5 73 P1313A 0.44 0.01 0.11 21.78 0.39 PBSC011 75.5 78 P1313A 0.26 0.00 0.01 22.28 0.05 PBSC011 75.5 78 P1313A 0.28 0.00 0.01 21.61 0.02 PBSC011 78.5 <td>PBSC011</td> <td>57</td> <td>58.5</td> <td></td> <td>P1301A</td> <td>0.44</td> <td>0.00</td> <td>0.01</td> <td>20.84</td> <td>0.28</td>	PBSC011	57	58.5		P1301A	0.44	0.00	0.01	20.84	0.28
PBSC011 60 61.5 P1303A 0.28 0.00 0.01 20.14 0.11 PBSC011 63.5 64.5 P1306A 0.59 0.01 0.03 15.08 5.01 PBSC011 64.5 66 P1306A 2.58 0.02 0.04 15.75 4.04 PBSC011 67.5 69 P1308A 0.66 0.02 0.02 1.88 1.42 PBSC011 67.5 69 P1308A 0.37 0.01 0.01 1.14 0.39 0.01 0.01 1.24.07 0.39 PBSC011 72 73.5 P1312A 0.32 0.00 0.01 2.1.47 0.39 PBSC011 75.5 75 P1313A 0.26 0.00 0.01 2.1.60 0.01 2.2.3 0.00 PBSC011 75.5 78 P1313A 0.21 0.01 0.01 2.1.60 0.02 PBSC011 75.5 81 P1316A 0.21 0.0		58.5	60			0.26				
PBSC011 61.5 63 P1304A 0.51 0.00 0.01 18.24 0.47 PBSC011 64.5 66 P1305A 1.59 0.01 0.03 15.85 5.0 PBSC011 66 67.5 P1307A 1.01 0.02 0.02 18.89 1.42 PBSC011 67.5 69 P1308A 0.66 0.02 0.02 2.83 0.74 PBSC011 70.5 72 P1310A 0.39 0.01 0.01 21.47 0.39 PBSC011 72.5 73.5 P1313A 0.44 0.01 0.01 21.47 0.39 PBSC011 75.5 78 P1313A 0.26 0.00 0.01 22.25 0.05 PBSC011 78.5 78 P1313A 0.21 0.01 0.11 21.60 0.22 0.02 PBSC011 78.5 84 P131A 0.23 0.00 0.01 21.68 0.44 PBSC011										
PBSC011 63 64.5 P1305A 1.59 0.01 0.03 15.08 5.01 PBSC011 66 67.5 P1307A 1.01 0.02 0.04 15.75 4.04 PBSC011 67.5 69 P1307A 1.01 0.02 0.02 20.83 0.74 PBSC011 67.5 69 P1308A 0.66 0.02 0.02 20.83 0.74 PBSC011 70.5 72 P1310A 0.39 0.01 0.01 21.47 0.39 PBSC011 75.5 P1312A 0.32 0.00 0.01 22.35 0.08 PBSC011 76.5 78 P1313A 0.26 0.00 0.01 22.22 0.05 PBSC011 78.5 78 P1313A 0.21 0.01 0.1.6 0.02 PBSC011 78.5 81 P1316A 0.23 0.00 0.01 21.68 0.04 PBSC011 81 82.5 P1313A <td></td>										
PBSC011 64.5 66 P1306A 2.58 0.02 0.04 15.75 4.04 PBSC011 66 67.5 P1307A 1.01 0.02 0.02 28.83 1.42 PBSC011 67.5 69 P1309A 0.37 0.01 0.01 19.82 0.28 PBSC011 70.5 72 P1310A 0.39 0.01 0.01 21.47 0.39 PBSC011 73.5 75 P1312A 0.32 0.00 0.01 21.47 0.39 PBSC011 75.5 76.5 P1313A 0.26 0.00 0.01 22.23 0.08 PBSC011 76.5 78 P1314A 0.28 0.00 0.01 21.61 0.02 PBSC011 78.5 81 P1316A 0.18 0.00 0.01 21.68 0.02 PBSC011 82.5 84 P1318A 0.02 0.01 21.68 0.02 PBSC011 82.5 87										
PBSC011 66 67.5 91307A 1.01 0.02 0.02 18.89 1.42 PBSC011 67.5 69 P1308A 0.66 0.02 0.02 0.02 0.03 0.01 PBSC011 70.5 72 P1310A 0.39 0.01 0.01 21.47 0.39 PBSC011 73.5 75 P1312A 0.32 0.00 0.01 21.40 0.27 PBSC011 75.5 P1313A 0.44 0.01 0.01 21.40 0.27 PBSC011 76.5 78 P1313A 0.26 0.00 0.01 22.22 0.05 PBSC011 78 79.5 P1315A 0.21 0.01 0.01 21.68 0.04 PBSC011 81 82.5 P1317A 0.23 0.00 0.01 21.68 0.02 PBSC011 84 85.5 P1320A 0.20 0.00 0.01 21.68 0.02 PBSC011 85.5 <td></td>										
PBSC011 67.5 69 P1308A 0.66 0.02 0.02 20.83 0.74 PBSC011 69 70.5 P1309A 0.37 0.01 0.01 21.47 0.39 PBSC011 72 73.5 P1310A 0.39 0.01 0.01 21.47 0.39 PBSC011 73.5 75 P1312A 0.32 0.00 0.01 21.78 0.09 PBSC011 75 76.5 P1313A 0.26 0.00 0.01 22.35 0.08 PBSC011 76.5 78 P1314A 0.28 0.00 0.01 21.68 0.02 PBSC011 78 79.5 P1317A 0.21 0.01 0.01 21.61 0.02 PBSC011 82.5 84 P1318A 0.20 0.00 0.01 21.60 0.02 PBSC011 85.5 87 P1320A 0.39 0.01 0.00 0.01 21.00 0.02 20.02 1.83 <td></td>										
PBSC011 69 70.5 P1309A 0.37 0.01 0.01 19.82 0.28 PBSC011 70.5 72 P1310A 0.39 0.01 0.01 21.47 0.39 PBSC011 72 73.5 P1311A 0.44 0.01 0.01 21.47 0.39 PBSC011 75.5 75 P1312A 0.32 0.00 0.01 22.78 0.08 PBSC011 76.5 78 P1314A 0.28 0.00 0.01 22.22 0.05 PBSC011 78.5 79.5 P1314A 0.28 0.00 0.01 21.61 0.02 PBSC011 78.1 P1314A 0.23 0.00 0.01 21.61 0.02 PBSC011 81 82.5 P1317A 0.23 0.00 0.01 21.98 0.02 PBSC011 85.5 87 P1320A 0.39 0.01 0.01 21.98 0.02 20.93 1.77 PBSC011										
PBSC011 70.5 72 P1310A 0.39 0.01 0.01 21.47 0.39 PBSC011 72 73.5 P1311A 0.44 0.01 0.01 21.40 0.27 PBSC011 73.5 75 P1312A 0.32 0.00 0.01 22.35 0.08 PBSC011 76.5 78 P1314A 0.28 0.00 0.01 22.22 0.05 PBSC011 78 79.5 P1315A 0.21 0.01 21.68 0.02 PBSC011 81 82.5 P1317A 0.23 0.00 0.01 21.68 0.02 PBSC011 82.5 84 P1318A 0.20 0.00 0.01 21.68 0.02 PBSC011 85.5 87 P1320A 0.39 0.01 0.01 21.08 1.27 PBSC011 85.5 90 P1322A 1.22 0.07 0.02 20.92 1.87 PBSC011 90 91.5						-				
PBSC011 72 73.5 P1311A 0.44 0.01 0.01 21.40 0.27 PBSC011 73.5 75 P1312A 0.32 0.00 0.01 21.78 0.09 PBSC011 75 76.5 P1313A 0.26 0.00 0.01 22.22 0.05 PBSC011 78 79.5 P1315A 0.21 0.01 0.01 21.61 0.02 PBSC011 78 79.5 81 P1316A 0.18 0.00 0.01 21.61 0.02 PBSC011 81 82.5 P1317A 0.23 0.00 0.01 21.61 0.02 PBSC011 84 85.5 P1319A 0.19 0.00 0.01 21.00 0.03 PBSC011 87 88.5 P132A 0.32 0.00 0.01 21.00 0.22 0.22 1.87 PBSC011 88.5 90 P132A 1.22 0.07 0.02 20.93 1.43										
PBSC011 73.5 75 P1312A 0.32 0.00 0.01 21.78 0.09 PBSC011 75 76.5 P1313A 0.26 0.00 0.01 22.35 0.08 PBSC011 76.5 78 P1315A 0.21 0.01 0.01 22.22 0.05 PBSC011 78.5 P1315A 0.21 0.01 0.01 21.95 0.02 PBSC011 79.5 81 P1316A 0.18 0.00 0.01 21.68 0.04 PBSC011 81 82.5 P1317A 0.23 0.00 0.01 21.08 0.02 PBSC011 84 85.5 P1320A 0.39 0.01 0.01 21.08 1.02 PBSC011 87 88.5 P1321A 0.82 0.04 0.02 21.98 1.02 PBSC011 91.5 93 P1322A 1.02 0.04 0.02 20.33 1.53 PBSC011 91.5 93										
PBSC011 75 76.5 P1313A 0.26 0.00 0.01 22.35 0.08 PBSC011 76.5 78 P1314A 0.28 0.00 0.01 22.22 0.05 PBSC011 79.5 81 P1315A 0.21 0.01 21.65 0.02 PBSC011 81 82.5 P1317A 0.23 0.00 0.01 21.68 0.04 PBSC011 81 82.5 P1318A 0.20 0.00 0.01 21.68 0.02 PBSC011 84 85.5 P1319A 0.19 0.00 0.01 21.68 0.22 PBSC011 87 88.5 P132A 0.82 0.04 0.02 20.92 1.87 PBSC011 90 91.5 P132A 1.02 0.04 0.02 20.33 1.49 PBSC011 91.5 93 P132A 0.67 0.02 2.02 1.40 0.74 PBSC011 94.5 96										-
PBSC011 76.5 78 P1314A 0.28 0.00 0.01 22.22 0.05 PBSC011 78 79.5 P1315A 0.21 0.01 0.01 21.95 0.02 PBSC011 81 82.5 P1316A 0.18 0.00 0.01 21.68 0.04 PBSC011 82.5 84 P1318A 0.20 0.00 0.01 21.68 0.02 PBSC011 84.5 87 P1320A 0.39 0.01 0.01 21.08 1.27 PBSC011 87.5 87 P1320A 0.39 0.01 0.02 20.92 1.87 PBSC011 90 91.5 P1323A 1.02 0.04 0.02 20.93 1.53 PBSC011 91.5 93 P1324A 0.36 0.01 21.24 0.74 PBSC011 94.5 P132A 1.02 0.02 20.93 1.49 PBSC011 94.5 96 P132A 0.17										
PBSC011 78 79.5 P1315A 0.21 0.01 21.95 0.02 PBSC011 79.5 81 P1316A 0.18 0.00 0.01 21.61 0.02 PBSC011 81 82.5 P1317A 0.23 0.00 0.01 21.68 0.04 PBSC011 82.5 84 P1318A 0.20 0.00 0.01 21.08 0.02 PBSC011 85.5 87 P1320A 0.39 0.01 0.01 21.08 1.27 PBSC011 87 88.5 P132A 1.22 0.07 0.02 20.92 1.87 PBSC011 90 91.5 P132A 1.22 0.07 0.02 20.93 1.49 PBSC011 91.5 9132A 1.10 0.06 0.02 20.93 1.49 PBSC011 91.5 9132A 1.10 0.06 0.02 21.24 0.74 PBSC011 94.5 96 P132A 0.17										
PBSC011 79.5 81 P1316A 0.18 0.00 0.01 21.61 0.02 PBSC011 81 82.5 P1317A 0.23 0.00 0.01 21.68 0.04 PBSC011 82.5 84 P1318A 0.20 0.00 0.01 21.08 0.02 PBSC011 84 85.5 P1320A 0.39 0.01 0.01 21.98 0.02 PBSC011 87 88.5 P1320A 0.39 0.01 0.02 20.92 1.87 PBSC011 90 91.5 P132A 1.02 0.04 0.02 20.92 1.87 PBSC011 91.5 9132A 1.02 0.04 0.02 20.93 1.49 PBSC011 91.5 9132A 1.02 0.02 21.37 0.73 PBSC011 94.5 96 P1327A 0.67 0.02 21.24 0.74 PBSC011 97.5 99 P1328A 0.17 0.00 <td></td>										
PBSC011 81 82.5 P1317A 0.23 0.00 0.01 21.68 0.04 PBSC011 82.5 84 P1318A 0.20 0.00 0.01 22.00 0.03 PBSC011 84 85.5 P1319A 0.19 0.00 0.01 21.08 0.02 PBSC011 87 88.5 P1321A 0.82 0.04 0.02 21.08 1.27 PBSC011 87 88.5 P1322A 1.22 0.07 0.02 20.92 1.87 PBSC011 90 91.5 P1323A 1.02 0.04 0.02 20.93 1.49 PBSC011 91.5 93 P132A 0.36 0.01 0.01 21.24 0.74 PBSC011 94.5 96 P1327A 0.67 0.02 0.21.37 0.73 PBSC011 96 97.5 P1328A 0.19 0.00 0.01 21.25 0.05 PBSC011 99 100.5										
PBSC011 82.5 84 P1318A 0.20 0.00 0.01 22.00 0.03 PBSC011 84 85.5 P1319A 0.19 0.00 0.01 21.98 0.02 PBSC011 87 88.5 P1320A 0.39 0.01 0.01 21.08 1.27 PBSC011 87 88.5 90 P1322A 1.22 0.07 0.02 20.92 1.87 PBSC011 90 91.5 P132A 1.02 0.04 0.02 20.73 1.53 PBSC011 91.5 93 P132A 0.67 0.02 20.93 1.49 PBSC011 94.5 96 P1327A 0.67 0.02 20.33 1.49 PBSC011 96 97.5 P132BA 0.19 0.00 0.01 21.25 0.05 PBSC011 97.5 99 P132BA 0.17 0.00 0.01 21.07 0.30 PBSC011 100.5 102							0.00	0.01	21.61	
PBSC011 84 85.5 P1319A 0.19 0.00 0.01 21.98 0.02 PBSC011 85.5 87 P1320A 0.39 0.01 0.01 21.08 1.27 PBSC011 87 88.5 P1321A 0.82 0.04 0.02 21.08 1.27 PBSC011 88.5 90 P1322A 1.22 0.07 0.02 20.92 1.87 PBSC011 91.5 93 P132A 1.02 0.04 0.02 20.73 1.53 PBSC011 91.5 93 P132A 0.67 0.02 20.93 1.49 PBSC011 94.5 96 P132A 0.67 0.02 0.02 21.37 0.73 PBSC011 96 97.5 P132BA 0.19 0.00 0.01 21.02 0.5 PBSC011 99 100.5 P133DA 0.17 0.00 0.01 22.07 0.30 PBSC011 100.5 102	PBSC011	81			P1317A	0.23	0.00	0.01	21.68	0.04
PBSC011 85.5 87 P1320A 0.39 0.01 0.01 21.60 0.22 PBSC011 87 88.5 P1321A 0.82 0.04 0.02 21.08 1.27 PBSC011 90 91.5 P1322A 1.22 0.07 0.02 20.92 1.87 PBSC011 90 91.5 P1323A 1.02 0.04 0.02 20.73 1.53 PBSC011 91.5 93 P1324A 0.36 0.01 0.11 21.24 0.74 PBSC011 94.5 96 P1327A 0.67 0.02 20.23 1.49 PBSC011 94.5 96 P1327A 0.67 0.00 0.01 21.25 0.05 PBSC011 97.5 99 P1328A 0.19 0.00 0.01 21.25 0.05 PBSC011 100.5 102 P1331A 1.44 0.04 0.02 21.22 1.58 PBSC011 103.5 105 <td>PBSC011</td> <td>82.5</td> <td>84</td> <td></td> <td>P1318A</td> <td>0.20</td> <td>0.00</td> <td>0.01</td> <td>22.00</td> <td>0.03</td>	PBSC011	82.5	84		P1318A	0.20	0.00	0.01	22.00	0.03
PBSC011 87 88.5 P1321A 0.82 0.04 0.02 21.08 1.27 PBSC011 88.5 90 P1322A 1.22 0.07 0.02 20.92 1.87 PBSC011 90 91.5 P1323A 1.02 0.04 0.02 20.73 1.53 PBSC011 91.5 93 P1324A 0.36 0.01 0.01 21.24 0.74 PBSC011 93 94.5 P1326A 1.00 0.06 0.02 20.93 1.49 PBSC011 94.5 96 P1327A 0.67 0.02 0.02 21.37 0.73 PBSC011 96 97.5 P1328A 0.19 0.00 0.01 21.25 0.05 PBSC011 100.5 102 P1330A 0.17 0.00 0.01 22.07 0.30 PBSC011 102 103.5 P132A 0.49 0.02 0.02 11.22 1.58 PBSC011 105 <td>PBSC011</td> <td>84</td> <td>85.5</td> <td></td> <td>P1319A</td> <td>0.19</td> <td>0.00</td> <td>0.01</td> <td>21.98</td> <td>0.02</td>	PBSC011	84	85.5		P1319A	0.19	0.00	0.01	21.98	0.02
PBSC011 88.5 90 P1322A 1.22 0.07 0.02 20.92 1.87 PBSC011 90 91.5 P1323A 1.02 0.04 0.02 20.73 1.53 PBSC011 91.5 93 P1324A 0.36 0.01 0.01 21.24 0.74 PBSC011 93 94.5 P1326A 1.10 0.06 0.02 20.93 1.49 PBSC011 94.5 96 P1327A 0.67 0.02 21.37 0.73 PBSC011 96 97.5 P1328A 0.19 0.00 0.01 21.25 0.05 PBSC011 99 100.5 P1330A 0.17 0.00 0.01 22.07 0.30 PBSC011 100.5 102 P1331A 1.14 0.04 0.02 21.22 1.58 PBSC011 103.5 105 P1332A 0.49 0.02 10.2 1.24 0.55 PBSC011 105.5 108<	PBSC011	85.5	87		P1320A	0.39	0.01	0.01	21.60	0.22
PBSC0119091.5P1323A1.020.040.0220.731.53PBSC01191.593P1324A0.360.010.0121.240.74PBSC0119394.5P1326A1.100.060.0220.931.49PBSC01194.596P1327A0.670.020.0221.370.73PBSC0119697.5P1328A0.190.000.0121.250.05PBSC01197.599P1329A0.170.000.0121.880.08PBSC01199100.5P1330A0.170.000.0122.070.30PBSC011100.5102P1331A1.140.040.0221.221.58PBSC011102103.5P1332A0.490.020.0221.460.63PBSC011105105P133AA1.210.050.0219.311.41PBSC011105106.5P133AA1.240.040.0216.831.59PBSC011105108P1335A1.240.040.0216.831.59PBSC011109.5111P1337A1.130.050.0221.721.06PBSC011110112.5P134A1.680.660.020.0121.020.58PBSC011111112.5P134A1.640.070.0221.331.20PBSC0111114115.5P134A <td< td=""><td>PBSC011</td><td>87</td><td>88.5</td><td></td><td>P1321A</td><td>0.82</td><td>0.04</td><td>0.02</td><td>21.08</td><td>1.27</td></td<>	PBSC011	87	88.5		P1321A	0.82	0.04	0.02	21.08	1.27
PBSC01191.593P1324A0.360.010.0121.240.74PBSC0119394.5P1326A1.100.060.0220.931.49PBSC01194.596P1327A0.670.020.0221.370.73PBSC0119697.5P1328A0.190.000.0121.250.05PBSC01197.599P1329A0.170.000.0121.250.05PBSC01199100.5P1330A0.170.000.0121.221.58PBSC011100.5102P1331A1.140.040.0221.221.58PBSC011103.5105P1332A0.490.020.0221.460.63PBSC011105106.5P133AA1.210.050.0219.311.41PBSC011105106.5P133AA1.240.040.0216.831.59PBSC011105108P1335A1.240.040.0216.831.59PBSC011109.5111P1337A1.130.050.0221.721.06PBSC0111101112.5P134A1.680.660.020.0121.040.57PBSC011111112.5P134A1.660.070.0221.331.20PBSC011114115.5P134A0.660.020.0121.040.57PBSC011115117P134A <t< td=""><td>PBSC011</td><td>88.5</td><td>90</td><td></td><td>P1322A</td><td>1.22</td><td>0.07</td><td>0.02</td><td>20.92</td><td>1.87</td></t<>	PBSC011	88.5	90		P1322A	1.22	0.07	0.02	20.92	1.87
PBSC0119394.5P1326A1.100.060.0220.931.49PBSC01194.596P1327A0.670.020.0221.370.73PBSC0119697.5P1328A0.190.000.0121.250.05PBSC01197.599P1329A0.170.000.0121.250.03PBSC01199100.5102P1330A0.170.000.0122.070.30PBSC011102.5102P1331A1.140.040.0221.221.58PBSC011102103.5P1332A0.490.020.0221.460.63PBSC011105.5105P133A0.390.030.0121.280.55PBSC011105.5106.5P133A1.240.040.0216.831.59PBSC011105.5108P1336A1.680.060.0219.601.72PBSC011108109.5P133AA1.240.040.0221.221.68PBSC011110111P1337A1.130.050.0221.721.06PBSC011111112.5P134AA1.680.060.0221.721.06PBSC011114115.5P134AA0.690.030.0121.040.57PBSC011115.5117P134AA0.660.020.0221.331.20PBSC011115.5120P134AA<	PBSC011	90	91.5		P1323A	1.02	0.04	0.02	20.73	1.53
PBSC01194.596P1327A0.670.020.0221.370.73PBSC0119697.5P1328A0.190.000.0121.250.05PBSC01197.599P1329A0.170.000.0121.880.08PBSC01199100.5P1330A0.170.000.0122.070.30PBSC011100.5102P1331A1.140.040.0221.221.58PBSC011102103.5P1332A0.490.020.0221.460.63PBSC011105105P1333A0.390.030.0121.280.55PBSC011105106.5P1334A1.210.050.0219.311.41PBSC011106.5108P1335A1.240.040.0216.831.59PBSC011108109.5P1336A1.680.060.0221.721.06PBSC011109.5111P1337A1.130.050.0221.721.06PBSC011111112.5P134A1.680.690.030.0121.020.58PBSC0111114115.5P134A1.660.020.0121.020.58PBSC011114115.5P134A0.660.020.0121.040.57PBSC011114115.5P134A0.660.020.0121.040.58PBSC011117118.5P134A </td <td>PBSC011</td> <td>91.5</td> <td>93</td> <td></td> <td>P1324A</td> <td>0.36</td> <td>0.01</td> <td>0.01</td> <td>21.24</td> <td>0.74</td>	PBSC011	91.5	93		P1324A	0.36	0.01	0.01	21.24	0.74
PBSC0119697.5P1328A0.190.000.0121.250.05PBSC01197.599P1329A0.170.000.0121.880.08PBSC01199100.5P1330A0.170.000.0122.070.30PBSC011100.5102P1331A 1.14 0.040.0221.221.58PBSC011102103.5P1332A 0.49 0.020.0221.460.63PBSC011105106.5P133AA 0.39 0.030.0121.280.55PBSC011105106.5P133AA 1.21 0.050.0219.311.41PBSC011106.5108P1335A 1.24 0.040.0216.831.59PBSC011108109.5P1336A 1.68 0.060.0219.601.72PBSC011109.5111P1337A 1.13 0.050.0221.721.06PBSC011111112.5P1340A 1.37 0.070.0221.331.20PBSC011114115.5P1340A 1.37 0.070.0220.861.01PBSC011117118.5P1342A0.800.020.0220.540.71PBSC011117118.5P134A 1.06 0.070.0220.540.71PBSC011117118.5P134A 0.66 0.020.0118.140.44PBSC011120121.5 </td <td>PBSC011</td> <td>93</td> <td>94.5</td> <td></td> <td>P1326A</td> <td>1.10</td> <td>0.06</td> <td>0.02</td> <td>20.93</td> <td>1.49</td>	PBSC011	93	94.5		P1326A	1.10	0.06	0.02	20.93	1.49
PBSC0119697.5P1328A0.190.000.0121.250.05PBSC01197.599P1329A0.170.000.0121.880.08PBSC01199100.5P1330A0.170.000.0122.070.30PBSC011100.5102P1331A1.140.040.0221.221.58PBSC011102103.5P1332A0.490.020.0221.460.63PBSC011105106.5P133AA0.390.030.0121.280.55PBSC011105106.5P133AA1.210.050.0219.311.41PBSC011106.5108P1335A1.240.040.0216.831.59PBSC011108109.5P1336A1.680.060.0219.601.72PBSC011109.5111P1337A1.130.050.0221.721.06PBSC011111112.5P133AA0.660.020.0121.040.57PBSC0111114115.5P134DA1.370.070.0221.331.20PBSC011114115.5P134DA1.370.070.0220.540.71PBSC011117118.5P134DA1.370.070.0220.540.71PBSC011117118.5P134AA0.660.020.0118.140.44PBSC011112.5123P134AA<	PBSC011	94.5	96		P1327A	0.67	0.02	0.02	21.37	0.73
PBSC01197.599P1329A0.170.000.0121.880.08PBSC01199100.5P1330A0.170.000.0122.070.30PBSC011100.5102P1331A 1.14 0.040.0221.221.58PBSC011102103.5P1332A 0.49 0.020.0221.460.63PBSC011105.5105P133A 0.39 0.030.0121.280.55PBSC011105106.5P133AA 1.21 0.050.0219.311.41PBSC011106.5108P1335A 1.24 0.040.0216.831.59PBSC011108109.5P1336A 1.68 0.060.0219.601.72PBSC011109.5111P1337A 1.13 0.050.0221.721.06PBSC011111112.5P133AA 0.69 0.030.0121.020.58PBSC011114115.5P1340A 1.37 0.070.0221.331.20PBSC011117118.5P1342A0.800.020.0220.540.71PBSC011117118.5P134A 0.66 0.020.0118.110.18PBSC011117118.5P134A 0.66 0.020.0118.140.44PBSC011120121.5P134A 0.66 0.020.0118.140.44PBSC011121.5123	PBSC011	96	97.5					0.01		0.05
PBSC01199100.5P130A0.170.000.0122.070.30PBSC011100.5102P1331A 1.14 0.040.0221.221.58PBSC011102103.5P1332A 0.49 0.020.0221.460.63PBSC011103.5105P1333A 0.39 0.030.0121.280.55PBSC011105106.5P1334A 1.21 0.050.0219.311.41PBSC011106.5108P1335A 1.24 0.040.0216.831.59PBSC011108109.5P1336A 1.68 0.060.0219.601.72PBSC011109.5111P1337A 1.13 0.050.0221.721.06PBSC011111112.5P1338A 0.66 0.020.0121.040.57PBSC011111112.5P1338A 0.66 0.020.0121.020.58PBSC011114115.5P1340A 1.37 0.070.0221.331.20PBSC011114115.5P1340A 1.37 0.070.0220.541.01PBSC011117118.5P1343A 0.33 0.010.0118.110.18PBSC011112.5123P1343A 0.33 0.010.0118.140.44PBSC01112.5123P1346A 0.66 0.020.0118.440.44PBSC01112.5		97.5	99							
PBSC011100.5102P1331A1.140.040.0221.221.58PBSC011102103.5P1332A0.490.020.0221.460.63PBSC011103.5105P1333A0.390.030.0121.280.55PBSC011105106.5P1334A1.210.050.0219.311.41PBSC011106.5108P1335A1.240.040.0216.831.59PBSC011108109.5P1336A1.680.060.0219.601.72PBSC011109.5111P1337A1.130.050.0221.721.06PBSC011111112.5P1338A0.660.020.0121.040.57PBSC011111112.5P1338A0.660.020.0121.020.58PBSC011114115.5P1340A1.370.070.0221.331.20PBSC011115.5117P1341A1.060.070.0220.540.71PBSC011118.5120P1343A0.330.010.0118.110.18PBSC011122.5123P1345A0.720.020.0118.650.48PBSC011121.5123P1345A0.720.020.0118.650.48PBSC011124.5126P1347A1.230.060.0220.791.00PBSC011124.5126P1347A </td <td></td>										
PBSC011102103.5P1332A0.490.020.0221.460.63PBSC011103.5105P1333A0.390.030.0121.280.55PBSC011105106.5P1334A1.210.050.0219.311.41PBSC011106.5108P1335A1.240.040.0216.831.59PBSC011108109.5P1336A1.680.060.0219.601.72PBSC011109.5111P1337A1.130.050.0221.721.06PBSC011111112.5P1338A0.660.020.0121.040.57PBSC011111112.5114P1339A0.690.030.0121.020.58PBSC011114115.5P1340A1.370.070.0221.331.20PBSC011115.5117P1341A1.060.070.0220.540.71PBSC011117118.5P1342A0.800.020.0118.140.44PBSC011112.5123P1345A0.720.020.0118.650.48PBSC011121.5123P1346A0.870.060.0121.840.73PBSC011124.5126P1347A1.230.060.0220.791.00PBSC011124.5126P1347A1.230.060.0220.791.00PBSC011124.5126										
PBSC011103.5105P133AA0.390.030.0121.280.55PBSC011105106.5P1334A1.210.050.0219.311.41PBSC011106.5108P1335A1.240.040.0216.831.59PBSC011108109.5P1336A1.680.060.0219.601.72PBSC011109.5111P1337A1.130.050.0221.721.06PBSC011111112.5P1338A0.660.020.0121.040.57PBSC011111112.5P133AA0.690.030.0121.020.58PBSC011114115.5114P1339A0.690.030.0121.020.58PBSC011114115.5117P1340A1.370.070.0221.331.20PBSC011115.5117P1341A1.060.070.0220.541.01PBSC011117118.5120P1343A0.330.010.0118.110.18PBSC011120121.5P1345A0.720.020.0118.650.48PBSC011123124.5P1346A0.870.060.0121.840.73PBSC011124.5126P1347A1.230.060.0220.791.00PBSC011124.5126P1348A0.220.000.0116.930.12PBSC011 <t< td=""><td></td><td></td><td></td><td></td><td></td><td></td><td></td><td></td><td></td><td></td></t<>										
PBSC011105106.5P1334A1.210.050.0219.311.41PBSC011106.5108P1335A1.240.040.0216.831.59PBSC011108109.5P1336A1.680.060.0219.601.72PBSC011109.5111P1337A1.130.050.0221.721.06PBSC011111112.5P1338A0.660.020.0121.040.57PBSC011112.5114P1339A0.690.030.0121.020.58PBSC011115.5117P1340A1.370.070.0221.331.20PBSC011115.5117P1341A1.060.070.0220.861.01PBSC011117118.5P1342A0.800.020.0220.540.71PBSC0111120121.5P134AA0.660.020.0118.110.18PBSC011120121.5P134AA0.660.020.0118.140.44PBSC011122.5123P1345A0.720.020.0118.650.48PBSC011123124.5P1346A0.870.060.0121.840.73PBSC011124.5126P1347A1.230.060.0220.791.00PBSC011126127.5P1348A0.220.000.0116.930.12										
PBSC011106.5108P1335A1.240.040.0216.831.59PBSC011108109.5P1336A1.680.060.0219.601.72PBSC011109.5111P1337A1.130.050.0221.721.06PBSC011111112.5P1338A0.660.020.0121.040.57PBSC011112.5114P1339A0.690.030.0121.020.58PBSC011114115.5P1340A1.370.070.0221.331.20PBSC011117118.5P1341A1.060.070.0220.861.01PBSC011117118.5P1342A0.800.020.0220.540.71PBSC0111120121.5P134AA0.660.020.0118.110.18PBSC011120121.5P1345A0.720.020.0118.650.48PBSC011123124.5P1346A0.870.060.0121.840.73PBSC011126127.5P1348A0.220.000.0116.930.12										
PBSC011108109.5P1336A1.680.060.0219.601.72PBSC011109.5111P1337A1.130.050.0221.721.06PBSC011111112.5P1338A0.660.020.0121.040.57PBSC011112.5114P1339A0.690.030.0121.020.58PBSC011114115.5P1340A1.370.070.0221.331.20PBSC011114115.5P1340A1.660.070.0220.861.01PBSC011115.5117P1341A1.060.070.0220.540.71PBSC011117118.5P1342A0.800.020.0118.110.18PBSC0111120121.5P134AA0.660.020.0118.140.44PBSC011120121.5P1346A0.670.020.0118.650.48PBSC011123124.5P1346A0.870.060.0121.840.73PBSC011124.5126P1347A1.230.060.0220.791.00PBSC011126127.5P1348A0.220.000.0116.930.12										
PBSC011109.5111P1337A1.130.050.0221.721.06PBSC011111112.5114P1338A0.660.020.0121.040.57PBSC011112.5114P1339A0.690.030.0121.020.58PBSC011114115.5P1340A1.370.070.0221.331.20PBSC011115.5117P1341A1.060.070.0220.861.01PBSC011117118.5P1342A0.800.020.0220.540.71PBSC011118.5120P1343A0.330.010.0118.110.18PBSC011120121.5P1344A0.660.020.0118.140.44PBSC011123124.5P1346A0.870.060.0121.840.73PBSC011126127.5P1348A0.220.000.0116.930.12										
PBSC011111112.5P1338A0.660.020.0121.040.57PBSC011112.5114P1339A0.690.030.0121.020.58PBSC011114115.5P1340A1.370.070.0221.331.20PBSC011115.5117P1341A1.060.070.0220.861.01PBSC011117118.5P1342A0.800.020.0220.540.71PBSC011118.5120P1343A0.330.010.0118.110.18PBSC011120121.5P1344A0.660.020.0118.140.44PBSC011123123P1345A0.720.020.0118.650.48PBSC011123126P1347A1.230.060.0220.791.00PBSC011126127.5P1348A0.220.000.0116.930.12										
PBSC011112.5114P1339A0.690.030.0121.020.58PBSC011114115.5P1340A1.370.070.0221.331.20PBSC011115.5117P1341A1.060.070.0220.861.01PBSC011117118.5P1342A0.800.020.0220.540.71PBSC011117118.5120P1343A0.330.010.0118.110.18PBSC011120121.5P1344A0.660.020.0118.140.44PBSC011120121.5P1345A0.720.020.0118.650.48PBSC011123124.5P1346A0.870.060.0121.840.73PBSC011126127.5P1348A0.220.000.0116.930.12										
PBSC011114115.5P1340A1.370.070.0221.331.20PBSC011115.5117P1341A1.060.070.0220.861.01PBSC011117118.5P1342A0.800.020.0220.540.71PBSC011118.5120P1343A0.330.010.0118.110.18PBSC011120121.5P1344A0.660.020.0118.140.44PBSC011121.5123P1345A0.720.020.0118.650.48PBSC011123124.5P1346A0.870.060.0121.840.73PBSC011126127.5P1348A0.220.000.0116.930.12										
PBSC011115.5117P1341A1.060.070.0220.861.01PBSC011117118.5P1342A0.800.020.0220.540.71PBSC011118.5120P1343A0.330.010.0118.110.18PBSC011120121.5P1344A0.660.020.0118.140.44PBSC011121.5123P1345A0.720.020.0118.650.48PBSC011123124.5P1346A0.870.060.0121.840.73PBSC011124.5126P1347A1.230.060.0220.791.00PBSC011126127.5P1348A0.220.000.0116.930.12										
PBSC011117118.5P1342A0.800.020.0220.540.71PBSC011118.5120P1343A0.330.010.0118.110.18PBSC011120121.5P1344A0.660.020.0118.140.44PBSC011121.5123P1345A0.720.020.0118.650.48PBSC011123124.5P1346A0.870.060.0121.840.73PBSC011124.5126P1347A1.230.060.0220.791.00PBSC011126127.5P1348A0.220.000.0116.930.12										
PBSC011 118.5 120 P1343A 0.33 0.01 0.01 18.11 0.18 PBSC011 120 121.5 P1344A 0.66 0.02 0.01 18.14 0.44 PBSC011 121.5 123 P1345A 0.72 0.02 0.01 18.65 0.48 PBSC011 123 124.5 P1346A 0.87 0.06 0.01 21.84 0.73 PBSC011 124.5 126 P1347A 1.23 0.06 0.02 20.79 1.00 PBSC011 126 127.5 P1348A 0.22 0.00 0.01 16.93 0.12										
PBSC011 120 121.5 P1344A 0.66 0.02 0.01 18.14 0.44 PBSC011 121.5 123 P1345A 0.72 0.02 0.01 18.65 0.48 PBSC011 123 124.5 P1346A 0.87 0.06 0.01 21.84 0.73 PBSC011 124.5 126 P1347A 1.23 0.06 0.02 20.79 1.00 PBSC011 126 127.5 P1348A 0.22 0.00 0.01 16.93 0.12					P1342A					0.71
PBSC011 121.5 123 P1345A 0.72 0.02 0.01 18.65 0.48 PBSC011 123 124.5 P1346A 0.87 0.06 0.01 21.84 0.73 PBSC011 124.5 126 P1347A 1.23 0.06 0.02 20.79 1.00 PBSC011 126 127.5 P1348A 0.22 0.00 0.01 16.93 0.12			120							
PBSC011 123 124.5 P1346A 0.87 0.06 0.01 21.84 0.73 PBSC011 124.5 126 P1347A 1.23 0.06 0.02 20.79 1.00 PBSC011 126 127.5 P1348A 0.22 0.00 0.01 16.93 0.12	PBSC011	120	121.5		P1344A	0.66	0.02	0.01	18.14	0.44
PBSC011 124.5 126 P1347A 1.23 0.06 0.02 20.79 1.00 PBSC011 126 127.5 P1348A 0.22 0.00 0.01 16.93 0.12	PBSC011	121.5	123		P1345A	0.72	0.02	0.01	18.65	0.48
PBSC011 126 127.5 P1348A 0.22 0.00 0.01 16.93 0.12	PBSC011	123	124.5		P1346A	0.87	0.06	0.01	21.84	0.73
	PBSC011	124.5	126		P1347A	1.23	0.06	0.02	20.79	1.00
	PBSC011	126	127.5		P1348A	0.22	0.00	0.01	16.93	0.12
	PBSC011	127.5	129			0.18			17.28	0.06

HoleId	mFrom	mTo	Interval	SampleNo	Ni	Cu	Со	Mg	S
PBSC011	129	130.5	interval	P1351A	0.73	0.04	0.01	17.14	0.47
PBSC011 PBSC011	130.5	130.5		P1352A	0.44	0.04	0.01	16.71	0.47
PBSC011 PBSC011	130.5	133.5		P1352A P1353A	0.30	0.01	0.01	18.28	0.22
PBSC011 PBSC011	133.5	135.5		P1354A	0.30	0.01	0.01	17.21	0.10
PBSC011	135	136.5		P1355A	0.21	0.01	0.01	16.34	0.12
PBSC011	136.5	138		P1356A	0.31	0.01	0.01	15.75	0.21
PBSC011	138	139.5		P1357A	0.30	0.02	0.01	15.25	0.23
PBSC011	139.5	141		P1358A	1.06	0.03	0.01	17.25	0.74
PBSC011	141	142.5		P1359A	0.94	0.05	0.01	19.94	0.66
PBSC011	142.5	144		P1360A	0.65	0.03	0.01	18.07	0.40
PBSC011	144	145.5		P1361A	1.24	0.05	0.02	19.69	0.94
PBSC011	145.5	147		P1362A	0.30	0.01	0.01	18.58	0.16
PBSC011	147	148.5		P1363A	0.13	0.00	0.01	16.82	0.08
PBSC011	148.5	150		P1364A	1.11	0.06	0.02	19.85	0.90
PBSC011	150	151.5		P1365A	1.22	0.04	0.02	19.92	0.93
PBSC011	151.5	153		P1366A	0.99	0.04	0.02	20.70	0.76
PBSC011	153	154.5		P1367A	0.90	0.03	0.02	21.08	0.69
PBSC011	154.5	156		P1368A	1.15	0.05	0.02	22.08	0.95
PBSC011	156	157.5		P1369A	1.29	0.05	0.02	22.56	1.11
PBSC011	157.5	159		P1370A	0.32	0.01	0.01	22.82	0.21
PBSC011	159	160.5		P1371A	0.41	0.01	0.01	22.87	0.28
PBSC011	160.5	162		P1372A	0.23	0.00	0.01	23.72	0.13
PBSC011	162	163.5		P1373A	0.23	0.00	0.01	23.17	0.14
PBSC011	163.5	165		P1374A	0.27	0.00	0.01	23.35	0.19
PBSC011	165	166.5		P1376A	0.24	0.00	0.01	23.10	0.16
PBSC011	166.5	168		P1377A	0.25	0.00	0.01	22.86	0.16
PBSC011 PBSC011	168	169.5		P1378A	0.35	0.00	0.01	21.05	0.30
PBSC011 PBSC011	169.5	109.5		P1379A	0.30	0.00	0.01	21.03	0.30
PBSC011 PBSC011	109.5	172.5		P1379A P1380A	0.30	0.00	0.01	22.59	0.22
PBSC011	172.5	174 175 5		P1381A	1.27	0.05	0.02	21.86	1.05
PBSC011	174	175.5		P1382A	1.92	0.09	0.02	20.84	1.68
PBSC011	175.5	177		P1383A	2.01	0.10	0.02	21.34	1.71
PBSC011	177	178.5		P1384A	1.25	0.05	0.02	21.42	0.94
PBSC011	178.5	180		P1385A	0.63	0.02	0.01	21.94	0.44
PBSC011	180	181.5		P1386A	0.93	0.03	0.01	19.61	0.96
PBSC011	181.5	183		P1387A	0.63	0.02	0.01	21.84	0.51
PBSC011	183	184.5		P1388A	0.92	0.04	0.02	21.78	0.73
PBSC011	184.5	186		P1389A	0.85	0.04	0.01	21.45	0.73
PBSC011	186	187.5		P1390A	0.75	0.03	0.01	20.51	0.56
PBSC011	187.5	189		P1391A	0.90	0.04	0.02	21.60	0.65
PBSC011	189	190.5		P1392A	0.50	0.02	0.01	20.20	0.35
PBSC011	190.5	192		P1393A	0.88	0.04	0.02	21.68	0.63
PBSC011	192	193.5		P1394A	0.27	0.00	0.01	22.30	0.16
PBSC011	193.5	195		P1395A	1.61	0.07	0.02	21.57	1.23
PBSC011	195	196.5		P1396A	1.36	0.06	0.02	20.45	1.06
PBSC011	196.5	198		P1397A	0.91	0.04	0.02	21.34	0.64
PBSC011	198	199.5		P1398A	1.67	0.07	0.02	20.62	1.25
PBSC011	199.5	201		P1399A	1.01	0.04	0.02	21.54	0.72
PBSC011	201	202.5		P1401A	0.38	0.00	0.01	20.58	0.24
PBSC011	202.5	204		P1402A	0.26	0.00	0.01	22.20	0.12
PBSC011	204	205.5		P1403A	0.23	0.01	0.01	22.54	0.09
PBSC011 PBSC011	205.5	205.5		P1404A	0.25	0.00	0.01	22.69	0.05
PBSC011 PBSC011	205.5	208.5		P1405A	0.34	0.00	0.01	21.76	0.11
PBSC011 PBSC011	207	208.5		P1405A P1406A	0.25	0.01	0.01	22.69	0.18
PBSC011 PBSC011	208.5	210		P1400A P1407A	0.25	0.00	0.01	22.09	0.11
PBSC011	211.5	213		P1408A	0.31	0.01	0.01	20.15	0.14
PBSC011	213	214.5		P1409A	0.30	0.01	0.01	20.39	0.14
PBSC011	214.5	216		P1410A	0.25	0.00	0.01	20.62	0.09
PBSC011	216	217.5		P1411A	0.18	0.00	0.01	19.46	0.04

HoleId	mFrom	mTo	Interval	SampleNo	Ni	Cu	Со	Mg	S
PBSC011	217.5	219	interval	P1412A	0.19	0.00	0.01	20.57	0.06
PBSC011	217.5	220.5		P1413A	0.10	0.00	0.01	21.98	0.08
PBSC011	220.5	220.5		P1414A	0.18	0.00	0.01	20.78	0.08
PBSC011	220.5	223.5		P1415A	0.10	0.00	0.01	21.45	0.06
PBSC011	223.5	225		P1416A	0.20	0.00	0.01	21.32	0.00
PBSC011 PBSC011	225.5	226.5		P1410A P1417A	0.20	0.00	0.01	19.82	0.07
PBSC011 PBSC011	226.5	220.5		P1417A P1418A	0.18	0.00	0.01	18.26	0.04
PBSC011 PBSC011	220.5	228		P1418A P1419A	0.17	0.00	0.01	20.33	0.05
PBSC011 PBSC011	229.5	223.5		P1419A P1420A	0.10	0.00	0.01	20.33	0.05
HoleId	mFrom	mTo	Interval	SampleNo	Ni	0.00 Cu	0.01 Co	Mg	0.05 S
PBSC012	0	1.5	Interval	P1421A	0.21	0.00	0.01	20.27	0.02
PBSC012 PBSC012	1.5	3		P1421A	0.21	0.00	0.01	20.27	0.02
PBSC012 PBSC012	3	4.5		P1422A P1423A	0.22	0.00	0.01	20.91	0.01
PBSC012 PBSC012	4.5	6		P1423A P1424A	0.25	0.00	0.01	20.06	0.01
PBSC012 PBSC012	4.5 6	7.5		P1424A P1426A	0.23	0.00	0.01	13.16	0.02
PBSC012 PBSC012	7.5	9		P1420A P1427A	0.23	0.00	0.01	1.09	0.08
	9	-		P1427A P1428A					0.34
PBSC012 PBSC012		10.5 12		P1428A P1429A	0.13	0.00	0.00	5.40 18.58	0.37
PBSC012 PBSC012	10.5 12	12		P1429A P1430A	0.23	0.00	0.01	18.58	0.20
PBSC012 PBSC012	12	13.5		P1430A P1431A	0.21 0.42	0.00	0.01	20.24	1.11
	13.5					0.01	0.01	20.24	
PBSC012 PBSC012	16.5	16.5 18		P1432A P1433A	0.33	0.00	0.01	20.25	0.66 0.37
PBSC012 PBSC012	18	19.5		P1435A P1434A	0.39	0.00	0.01	20.20	0.37
PBSC012 PBSC012	19.5	21		P1434A P1435A	0.48	0.02	0.01	20.17	0.41
	21								
PBSC012 PBSC012	21	22.5 24		P1436A P1437A	0.84	0.02 0.04	0.02	19.73 20.40	0.52 0.34
PBSC012	24	25.5		P1438A	0.72	0.03	0.02	20.71	0.39
PBSC012 PBSC012	25.5 27	27 28.5		P1439A	0.49	0.02	0.02	20.93 20.85	0.20
PBSC012 PBSC012	28.5	30		P1440A P1441A	0.59	0.02	0.02	19.86	0.37 0.80
	30	30		P1441A P1442A	0.58	0.02	0.02		0.80
PBSC012 PBSC012	31.5	33		P1442A P1443A	1.52	0.02	0.02	20.59 20.13	0.27
PBSC012 PBSC012	33	34.5		P1443A P1444A	0.61	0.03	0.02	20.15	0.91
PBSC012 PBSC012	33.5	34.5		P1444A P1445A		0.04	0.02	20.95	0.27
PBSC012 PBSC012	34.5	37.5		P1445A P1446A	0.65	0.04	0.02	20.89	0.25
PBSC012 PBSC012	37.5	37.5		P1440A P1447A	0.62	0.03	0.02	21.25	0.23
PBSC012 PBSC012	37.5	40.5		P1447A P1448A	0.43	0.02	0.02	23.24	0.29
PBSC012 PBSC012	40.5	40.5		P1448A P1449A	0.43	0.00	0.01	22.34	0.10
PBSC012 PBSC012	40.5	42		P1449A P1451A	0.49	0.00	0.01		0.13
-		45.5						21.98	
PBSC012 PBSC012	43.5 45	45		P1452A P1453A	0.25 0.24	0.00	0.01	22.23 22.70	0.03
PBSC012 PBSC012	45	46.5		P1453A P1454A	0.24	0.01	0.01	22.70	0.02
PBSC012 PBSC012	40.5	40		P1454A P1455A	0.22	0.00	0.01	21.90	0.02
PBSC012 PBSC012	40	49.5 51		P1455A P1456A	0.22	0.00	0.01	21.40	0.03
PBSC012 PBSC012	49.5 51	52.5		P1450A P1457A	0.33	0.00	0.01	21.52	0.10
PBSC012 PBSC012	52.5	52.5		P1457A P1458A	0.25	0.00	0.01	22.21	0.13
PBSC012 PBSC012	52.5	55.5		P1458A P1459A	0.23	0.00	0.01	22.03	0.04
PBSC012 PBSC012	55.5	57		P1459A P1460A	0.50	0.00	0.01	22.03	0.55
PBSC012 PBSC012	55.5	58.5		P1460A P1461A	0.25	0.00	0.01	22.70	0.03
PBSC012 PBSC012	58.5	60		P1461A P1462A	0.25	0.00	0.01	22.38	0.04
PBSC012 PBSC012	60	61.5		P1462A P1463A	0.23	0.00	0.01	22.49	0.03
PBSC012 PBSC012	61.5	63		P1463A P1464A	0.24	0.00	0.01	22.31	0.04
PBSC012 PBSC012	63	64.5		P1464A P1465A	0.23	0.00	0.01	21.72	0.02
PBSC012 PBSC012	64.5	66		P1465A P1466A	0.22	0.00	0.01	20.70	0.02
PBSC012 PBSC012	66	67.5		P1460A P1467A	0.31	0.00	0.01	20.70	0.09
PBSC012 PBSC012	67.5	69		P1467A P1468A	0.24	0.00	0.01	20.93	0.02
PBSC012 PBSC012	69	70.5		P1468A P1469A	0.32	0.00	0.01	21.90	0.01
PBSC012 PBSC012	70.5	70.5		P1469A P1470A	0.29	0.00	0.01	21.79	0.08
PBSC012	72	73.5		P1471A	0.62	0.03	0.01	21.79	0.33

HoleId	mFrom	mTo	Interval	SampleNo	Ni	Cu	Со	Mg	S
PBSC012	73.5	75	interval	P1472A	0.34	0.01	0.01	22.58	0.09
PBSC012	75	76.5		P1473A	1.04	0.01	0.01	21.57	0.98
PBSC012	76.5	78		P1474A	0.34	0.02	0.02	21.37	0.22
PBSC012 PBSC012	78	79.5		P1476A	0.26	0.02	0.01	22.55	0.22
	78	81							
PBSC012		82.5		P1477A	0.20	0.01	0.01	22.69	0.02
PBSC012	81			P1478A	0.21	0.01	0.01	22.78	0.04
PBSC012	82.5	84		P1479A	0.35	0.01	0.01	22.41	0.11
PBSC012	84	85.5		P1480A	0.46	0.01	0.02	22.45	0.18
PBSC012	85.5	87		P1481A	0.48	0.03	0.02	21.60	0.24
PBSC012	87	88.5		P1482A	0.39	0.02	0.02	22.37	0.17
PBSC012	88.5	90		P1483A	0.41	0.03	0.02	22.45	0.22
PBSC012	90	91.5		P1484A	0.40	0.02	0.02	22.39	0.24
PBSC012	91.5	93		P1485A	0.52	0.03	0.02	22.06	0.46
PBSC012	93	94.5		P1486A	0.39	0.02	0.02	21.11	0.32
PBSC012	94.5	96		P1487A	0.45	0.02	0.02	21.15	0.56
PBSC012	96	97.5		P1488A	0.84	0.04	0.03	20.77	1.27
PBSC012	97.5	99		P1489A	0.86	0.04	0.02	21.02	1.28
PBSC012	99	100.5		P1490A	0.42	0.01	0.02	21.91	0.46
PBSC012	100.5	102		P1491A	0.20	0.01	0.01	22.47	0.11
PBSC012	102	103.5		P1492A	0.17	0.00	0.01	21.80	0.07
PBSC012	103.5	105		P1493A	0.52	0.03	0.02	20.53	1.19
PBSC012	105	106.5		P1494A	1.10	0.06	0.03	20.62	1.92
PBSC012	106.5	108		P1495A	0.79	0.05	0.02	21.39	1.22
PBSC012	108	109.5		P1496A	0.87	0.06	0.03	20.48	1.45
PBSC012	109.5	111		P1497A	0.77	0.04	0.02	21.49	0.76
PBSC012	111	112.5		P1498A	1.32	0.06	0.02	20.60	1.45
PBSC012	112.5	114		P1499A	1.54	0.08	0.02	20.23	1.76
PBSC012	114	115.5		P1501A	1.00	0.03	0.02	20.35	1.01
PBSC012	115.5	117		P1502A	0.87	0.04	0.02	21.44	0.84
PBSC012	117	118.5		P1503A	1.25	0.04	0.02	21.56	1.15
PBSC012	118.5	120		P1504A	0.96	0.05	0.01	21.49	0.74
PBSC012	120	121.5		P1505A	1.29	0.05	0.02	20.07	1.30
PBSC012	121.5	123		P1506A	1.25	0.06	0.01	16.38	1.56
PBSC012	123	124.5		P1507A	1.99	0.10	0.02	16.46	1.90
PBSC012	124.5	126		P1508A	0.13	0.00	0.01	16.32	0.07
PBSC012	126	127.5		P1509A	0.15	0.00	0.01	17.00	0.04
PBSC012	127.5	129		P1510A	0.30	0.01	0.01	17.17	0.25
PBSC012	129	130.5		P1511A	0.57	0.02	0.01	20.61	0.27
PBSC012	130.5	132		P1512A	0.28	0.02	0.01	18.68	0.10
PBSC012	132	133.5		P1513A	0.25	0.01	0.01	17.57	0.10
PBSC012	133.5	135		P1514A	0.55	0.03	0.01	16.90	0.41
PBSC012	135	136.5		P1515A	0.52	0.02	0.01	19.80	0.39
PBSC012	136.5	138		P1516A	0.62	0.03	0.01	17.23	0.60
PBSC012	138	139.5		P1517A	1.34	0.06	0.02	17.01	1.10
PBSC012	139.5	141		P1518A	1.03	0.05	0.02	19.88	0.80
PBSC012	141	142.5		P1519A	0.90	0.05	0.02	21.19	0.68
PBSC012	142.5	144		P1520A	1.30	0.07	0.02	21.09	1.04
PBSC012	144	145.5		P1521A	0.24	0.01	0.00	16.67	0.19
PBSC012	145.5	143.5		P1522A	2.30	0.01	0.03	15.47	2.03
PBSC012	145.5	148.5		P1523A	1.24	0.04	0.02	20.51	0.98
PBSC012	148.5	140.5		P1524A	0.99	0.04	0.02	23.06	0.84
PBSC012 PBSC012	148.5	151.5		P1524A P1526A	1.37	0.00	0.02	23.00	1.09
PBSC012 PBSC012	151.5	151.5		P1520A	1.24	0.08	0.02	23.28	0.96
PBSC012 PBSC012	151.5	154.5		P1527A P1528A	1.24	0.07	0.02	23.51	1.00
PBSC012 PBSC012	154.5	154.5		P1528A P1529A	1.20	0.08	0.02	22.24	0.96
PBSC012	156	157.5		P1530A	0.30	0.01	0.01	22.31	0.12
PBSC012	157.5	159		P1531A	0.28	0.02	0.01	22.48	0.12
PBSC012	159	160.5		P1532A	0.96	0.04	0.02	22.01	0.65
PBSC012	160.5	162		P1533A	1.36	0.07	0.02	21.81	1.00

HoleId	mFrom	mTo	Interval	SampleNo	Ni	Сц	Cu Co Mg		S
PBSC012	162	163.5	interval	P1534A	1.41	0.06	0.02	21.92	1.03
PBSC012 PBSC012	163.5	165		P1535A	0.53	0.00	0.02	21.32	0.29
PBSC012	165	166.5		P1536A	0.26	0.02	0.01	19.99	0.12
PBSC012 PBSC012	166.5	168		P1530A P1537A	0.20	0.01	0.01	21.17	0.12
			Internel						
HoleId	mFrom	mTo	Interval	SampleNo	Ni	Cu	Co	Mg	S
PBSC013	0	1.5		P1538A	0.27	0.00	0.01	21.77	0.02
PBSC013	1.5	3		P1539A	0.22	0.00	0.01	22.01	0.00
PBSC013	3	4.5		P1540A	0.24	0.00	0.01	21.53	0.02
PBSC013	4.5	6		P1541A	0.28	0.00	0.01	21.18	0.01
PBSC013	6	7.5		P1542A	0.38	0.00	0.01	20.89	0.03
PBSC013	7.5	9		P1543A	0.34	0.00	0.01	18.87	0.05
PBSC013	9	10.5		P1544A	0.12	0.00	0.00	5.20	0.12
PBSC013	10.5	12		P1545A	0.00	0.00	0.00	1.08	0.22
PBSC013	12	13.5		P1546A	0.03	0.00	0.00	6.81	0.03
PBSC013	13.5	15		P1547A	0.18	0.00	0.01	15.29	0.49
PBSC013	15	16.5		P1548A	0.48	0.02	0.01	19.55	0.63
PBSC013	16.5	18		P1549A	0.54	0.04	0.02	20.57	1.18
PBSC013	18	19.5		P1551A	0.53	0.04	0.02	20.68	0.77
PBSC013	19.5	21		P1552A	0.46	0.02	0.01	20.98	0.37
PBSC013	21	22.5		P1553A	0.39	0.00	0.01	20.07	0.31
PBSC013	22.5	24		P1554A	0.39	0.01	0.02	20.03	0.35
PBSC013	24	25.5		P1555A	0.57	0.03	0.02	19.85	0.63
PBSC013	25.5	27		P1556A	0.87	0.03	0.02	20.00	0.55
PBSC013	27	28.5		P1557A	0.50	0.02	0.02	20.86	0.25
PBSC013	28.5	30		P1558A	0.47	0.01	0.02	21.04	0.20
PBSC013	30	31.5		P1559A	0.92	0.03	0.02	20.31	0.54
PBSC013	31.5	33		P1560A	0.71	0.03	0.02	21.16	0.40
PBSC013	33	34.5		P1561A	0.78	0.03	0.02	21.28	0.42
PBSC013	34.5	36		P1562A	0.89	0.04	0.02	20.19	0.46
PBSC013	36	37.5		P1563A	0.65	0.04	0.02	20.00	0.31
PBSC013	37.5	39		P1564A	0.44	0.02	0.02	21.52	0.18
PBSC013	39	40.5		P1565A	0.79	0.03	0.02	19.65	0.47
PBSC013	40.5	42		P1566A	0.78	0.03	0.02	19.95	0.38
PBSC013	40.5	43.5		P1567A	1.02	0.03	0.02	19.17	0.60
PBSC013	43.5	45		P1568A	0.80	0.01	0.02	19.46	0.00
PBSC013	45	46.5		P1569A	0.51	0.01	0.02	20.85	0.41
PBSC013	46.5	48		P1570A	0.30	0.01	0.02	20.85	0.18
PBSC013 PBSC013	40.5	48		P1571A	0.30	0.00	0.01	20.58	0.03
	40	49.5 51		P1571A P1572A	0.40	0.00	0.02	20.58	0.07
PBSC013									
PBSC013	51	52.5		P1573A	0.30	0.00	0.01	20.86	0.03
PBSC013	52.5	54		P1574A	0.29	0.00	0.01	20.78	0.03
PBSC013	54	55.5		P1576A	0.29	0.00	0.01	20.23	0.04
PBSC013	55.5	57		P1577A	0.25	0.00	0.01	20.46	0.01
PBSC013	57	58.5		P1578A	0.24	0.00	0.01	20.79	0.01
PBSC013	58.5	60		P1579A	0.23	0.00	0.01	20.82	0.01
PBSC013	60	61.5		P1580A	0.22	0.00	0.01	20.13	0.00
PBSC013	61.5	63		P1581A	0.29	0.00	0.01	20.87	0.02
PBSC013	63	64.5		P1582A	0.24	0.00	0.01	20.87	0.02
PBSC013	64.5	66		P1583A	0.23	0.00	0.01	20.75	0.01
PBSC013	66	67.5		P1584A	0.23	0.00	0.01	20.82	0.01
PBSC013	67.5	69		P1585A	0.18	0.00	0.01	19.86	0.00
PBSC013	69	70.5		P1586A	0.21	0.00	0.01	20.14	0.01
PBSC013	70.5	72		P1587A	0.37	0.00	0.01	20.96	0.01
PBSC013	72	73.5		P1588A	0.17	0.00	0.01	20.87	0.00
PBSC013	73.5	75		P1589A	0.43	0.02	0.01	21.40	0.11
					0.40	0.02	0.01	20.83	0.10
PBSC013	75	76.5		P1590A	0.48	0.02	0.01	20.65	0.10
PBSC013 PBSC013	75 76.5	76.5 78		P1590A P1591A	0.48	0.02	0.01	20.85	0.10

HoleId	mFrom	mTo	Interval	val SampleNo <mark>Ni</mark> Cu Co M		Mg	S		
PBSC013	81	82.5	interval	P1594A	0.18	0.00	0.01	22.31	0.02
PBSC013 PBSC013	82.5	84		P1595A	0.18	0.00	0.01	22.31	0.02
PBSC013 PBSC013	84	85.5		P1596A	0.10	0.00	0.01	21.90	0.18
PBSC013 PBSC013	85.5	87		P1590A P1597A	0.35	0.00	0.01	21.90	0.18
PBSC013	87	88.5		P1598A	0.47	0.02	0.01	21.71	0.25
PBSC013	88.5	90		P1599A	0.75	0.02	0.02	21.19	0.52
PBSC013	90	91.5		P1601A	0.27	0.00	0.01	22.26	0.06
PBSC013	91.5	93		P1602A	0.43	0.01	0.01	21.55	0.47
PBSC013	93	94.5		P1603A	0.11	0.00	0.01	15.94	0.06
PBSC013	94.5	96		P1604A	0.71	0.03	0.02	18.73	0.62
PBSC013	96	97.5		P1605A	0.74	0.03	0.02	20.76	0.77
PBSC013	97.5	99		P1606A	0.70	0.02	0.02	21.23	0.58
PBSC013	99	100.5		P1607A	0.58	0.03	0.01	21.21	0.38
PBSC013	100.5	102		P1608A	0.83	0.03	0.02	20.92	0.75
PBSC013	102	103.5		P1609A	0.96	0.03	0.02	21.74	0.93
PBSC013	103.5	105		P1610A	0.55	0.02	0.01	22.00	0.31
PBSC013	105	106.5		P1611A	0.49	0.02	0.02	21.27	0.31
PBSC013	106.5	108		P1612A	0.23	0.00	0.01	22.67	0.06
PBSC013	108	109.5		P1613A	0.25	0.00	0.01	22.20	0.10
PBSC013	109.5	111		P1614A	0.39	0.02	0.02	22.22	0.22
PBSC013	111	112.5		P1615A	0.80	0.03	0.02	21.27	0.67
PBSC013	112.5	114		P1616A	0.46	0.03	0.02	21.69	0.30
PBSC013	114	115.5		P1617A	0.28	0.02	0.01	22.35	0.16
PBSC013	115.5	117		P1618A	0.44	0.02	0.02	21.96	0.38
PBSC013	115.5	118.5		P1619A	0.19	0.02	0.02	22.08	0.15
PBSC013	118.5	110.5		P1620A	0.13	0.00	0.01	22.32	0.13
PBSC013	110.5	121.5		P1621A	0.22	0.01	0.01	21.78	0.00
PBSC013 PBSC013	120	121.5		P1621A	0.41	0.02	0.02	20.74	0.94
PBSC013 PBSC013	121.5	125		P1622A P1623A	0.85	0.05	0.02	20.74	0.87
PBSC013	124.5	126		P1624A	0.35	0.02	0.02	21.34	0.30
PBSC013	126	127.5		P1626A	0.42	0.02	0.02	20.80	0.38
PBSC013	127.5	129		P1627A	0.20	0.00	0.01	22.03	0.10
PBSC013	129	130.5		P1628A	0.16	0.00	0.01	22.23	0.07
PBSC013	130.5	132		P1629A	0.33	0.01	0.01	21.92	0.22
PBSC013	132	133.5		P1630A	1.07	0.04	0.02	20.33	1.08
PBSC013	133.5	135		P1631A	1.09	0.03	0.02	20.69	1.18
PBSC013	135	136.5		P1632A	1.70	0.06	0.02	20.40	2.05
PBSC013	136.5	138		P1633A	1.43	0.06	0.02	21.38	1.58
PBSC013	138	139.5		P1634A	0.86	0.02	0.01	22.83	0.82
PBSC013	139.5	141		P1635A	0.29	0.00	0.01	23.15	0.21
PBSC013	141	142.5		P1636A	0.34	0.00	0.01	23.15	0.32
PBSC013	142.5	144		P1637A	0.64	0.03	0.01	22.99	0.50
PBSC013	144	145.5		P1638A	0.76	0.03	0.01	21.87	0.80
PBSC013	145.5	147		P1639A	1.04	0.05	0.02	21.49	1.01
PBSC013	147	148.5		P1640A	1.12	0.06	0.02	21.90	1.06
PBSC013	148.5	150		P1641A	1.12	0.05	0.02	22.70	1.05
PBSC013	150	151.5		P1642A	1.06	0.06	0.02	21.70	1.04
HoleId	mFrom	mTo	Interval	SampleNo	Ni	Cu	Со	Mg	S
PBSC014	0	1.5		P1643A	0.34	0.00	0.01	21.69	0.11
PBSC014	1.5	3		P1644A	0.23	0.00	0.01	21.74	0.00
PBSC014	3	4.5		P1645A	0.23	0.00	0.01	21.34	0.01
PBSC014 PBSC014	4.5	6		P1646A	0.25	0.00	0.01	21.04	0.01
PBSC014 PBSC014	6	7.5		P1647A	0.36	0.00	0.01	21.05	0.01
PBSC014 PBSC014	7.5	9		P1647A P1648A	0.30	0.00	0.01	21.18	0.00
PBSC014 PBSC014	9			P1649A	0.27	0.01		18.80	0.01
		10.5					0.01		
PBSC014	10.5	12		P1651A	0.04	0.00	0.00	4.94	0.06
PBSC014	12	13.5		P1652A	0.00	0.00	0.00	1.00	0.26
PBSC014	13.5 15	15 16.5		P1653A P1654A	0.09	0.00	0.00	6.71 16.52	0.14 0.25
PBSC014								16 57	11.75

HoleId	mFrom	mTo	Interval	SampleNo	leNo Ni Cu Co Ma		Mg	S	
PBSC014	16.5	18	interval	P1655A	0.22	0.00	0.01	20.66	0.23
PBSC014 PBSC014	10.5	19.5		P1656A	0.22	0.00	0.01	20.63	0.23
PBSC014 PBSC014	19.5	21		P1657A	0.20	0.01	0.01	19.74	0.38
PBSC014 PBSC014	21	22.5		P1658A	0.53	0.03	0.02	20.39	0.79
PBSC014	22.5	24		P1659A	0.53	0.03	0.02	19.70	0.63
PBSC014	24	25.5		P1660A	0.46	0.02	0.02	20.64	0.63
PBSC014	25.5	27		P1661A	0.49	0.02	0.02	19.62	0.68
PBSC014	27	28.5		P1662A	0.57	0.02	0.02	19.51	0.78
PBSC014	28.5	30		P1663A	0.79	0.02	0.02	18.44	1.17
PBSC014	30	31.5		P1664A	0.66	0.03	0.02	19.30	0.91
PBSC014	31.5	33		P1665A	0.73	0.03	0.02	19.34	1.00
PBSC014	33	34.5		P1666A	0.53	0.02	0.02	19.37	0.68
PBSC014	34.5	36		P1667A	0.48	0.02	0.02	19.91	0.53
PBSC014	36	37.5		P1668A	0.81	0.03	0.02	18.91	0.66
PBSC014	37.5	39		P1669A	0.63	0.03	0.02	18.73	0.42
PBSC014	39	40.5		P1670A	1.02	0.04	0.02	19.42	0.88
PBSC014	40.5	42		P1671A	0.41	0.02	0.02	20.49	0.23
PBSC014	42	43.5		P1672A	0.39	0.02	0.01	21.26	0.14
PBSC014	43.5	45		P1673A	0.58	0.02	0.02	20.36	0.31
PBSC014	45	46.5		P1674A	0.54	0.03	0.02	21.04	0.28
PBSC014	46.5	48		P1676A	0.66	0.03	0.02	20.26	0.36
PBSC014	48	49.5		P1677A	0.60	0.03	0.02	20.71	0.32
PBSC014	49.5	51		P1678A	0.61	0.03	0.02	19.84	0.64
PBSC014	51	52.5		P1679A	0.60	0.03	0.02	20.51	0.94
PBSC014	52.5	54		P1680A	0.58	0.04	0.02	20.67	0.38
PBSC014 PBSC014	54	55.5		P1681A	0.69	0.04	0.02	20.89	0.48
PBSC014	55.5	57		P1682A	0.53	0.04	0.02	21.49	0.22
PBSC014 PBSC014	57	58.5		P1683A	0.35	0.02	0.01	21.49	0.22
PBSC014 PBSC014	58.5	60		P1684A	0.45	0.01	0.01	20.93	0.20
PBSC014	60	61.5		P1685A	0.34	0.00	0.01	19.11	0.10
PBSC014	61.5	63		P1686A	1.51	0.08	0.03	15.76	1.26
PBSC014	63	64.5		P1687A	0.47	0.04	0.02	20.45	0.25
PBSC014	64.5	66		P1688A	0.43	0.02	0.01	21.84	0.17
PBSC014	66	67.5		P1689A	0.34	0.00	0.01	21.71	0.08
PBSC014	67.5	69		P1690A	0.21	0.00	0.01	21.55	0.02
PBSC014	69	70.5		P1691A	0.21	0.00	0.01	22.06	0.01
PBSC014	70.5	72		P1692A	0.22	0.00	0.01	21.69	0.00
PBSC014	72	73.5		P1693A	0.23	0.00	0.01	21.62	0.02
PBSC014	73.5	75		P1694A	0.26	0.00	0.01	21.27	0.00
PBSC014	75	76.5		P1695A	0.19	0.00	0.01	20.83	0.01
PBSC014	76.5	78		P1696A	0.50	0.00	0.02	20.53	0.17
PBSC014	78	79.5		P1697A	0.39	0.00	0.01	21.16	0.18
PBSC014	79.5	81		P1698A	0.42	0.00	0.01	21.26	0.21
PBSC014	81	82.5		P1699A	0.56	0.01	0.01	21.18	0.23
PBSC014	82.5	84		P1701A	0.25	0.00	0.01	21.92	0.04
PBSC014	84	85.5		P1702A	0.17	0.00	0.01	22.05	0.01
PBSC014	85.5	87		P1703A	0.18	0.00	0.01	22.76	0.01
PBSC014	87	88.5		P1704A	0.25	0.00	0.01	21.08	0.05
PBSC014	88.5	90		P1705A	0.16	0.00	0.01	22.04	0.03
PBSC014	90	91.5		P1706A	0.16	0.00	0.01	22.21	0.01
PBSC014	91.5	93		P1707A	0.17	0.00	0.01	22.14	0.02
PBSC014	93	94.5		P1708A	0.17	0.00	0.01	22.74	0.02
PBSC014	94.5	96		P1709A	0.18	0.00	0.01	23.05	0.00
PBSC014 PBSC014	96	97.5		P1709A P1710A	0.18	0.00	0.01	22.06	0.01
PBSC014 PBSC014	97.5	97.5		P1710A P1711A		0.00	0.01	22.60	0.02
					0.20				
PBSC014	99 100 F	100.5		P1712A	0.18	0.00	0.01	22.66	0.01
PBSC014	100.5	102		P1713A	0.20	0.00	0.01	22.39	0.02
PBSC014	102	103.5		P1714A	0.19	0.00	0.01	22.75	0.02
PBSC014	103.5	105		P1715A	0.26	0.01	0.01	22.24	0.02

HoleId	mFrom	mTo	Interval	SampleNo	Ni	Cu	Со	Mg	S
PBSC014	105	106.5		P1716A	0.19	0.00	0.01	22.22	0.01
PBSC014	106.5	108		P1717A	0.19	0.01	0.01	22.25	0.02
PBSC014	108	109.5		P1718A	0.18	0.00	0.01	22.60	0.02
PBSC014	109.5	111		P1719A	0.17	0.00	0.01	22.50	0.02
PBSC014	111	112.5		P1720A	0.46	0.00	0.01	22.43	0.19
PBSC014	112.5	114		P1721A	1.03	0.02	0.02	21.45	0.69
PBSC014	114	115.5		P1722A	0.80	0.02	0.02	21.65	0.48
PBSC014	115.5	117		P1723A	0.80	0.03	0.02	21.46	0.51
PBSC014	117	118.5		P1724A	0.81	0.03	0.02	20.95	0.55
PBSC014	118.5	120		P1726A	0.83	0.02	0.02	21.35	0.57
PBSC014	120	121.5		P1727A	0.66	0.02	0.01	21.69	0.37
PBSC014	121.5	123		P1728A	0.60	0.01	0.02	21.61	0.36
PBSC014	123	124.5		P1729A	0.39	0.00	0.01	22.41	0.19
PBSC014	124.5	126		P1730A	0.53	0.01	0.01	22.56	0.29
PBSC014	126	127.5		P1731A	0.33	0.00	0.01	22.33	0.12
PBSC014	127.5	129		P1732A	0.22	0.00	0.01	22.17	0.05
PBSC014	129	130.5		P1733A	0.19	0.00	0.01	22.49	0.04
PBSC014	130.5	132		P1734A	0.25	0.00	0.01	22.54	0.10
PBSC014	132	133.5		P1735A	0.41	0.00	0.02	22.31	0.26
PBSC014	133.5	135		P1736A	0.25	0.00	0.01	22.06	0.16
PBSC014	135	136.5		P1737A	0.35	0.01	0.02	21.51	0.23

About Poseidon Nickel Limited

Poseidon Nickel Limited (ASX: POS, "Poseidon"), is a West Australian focussed nickel company that owns three previously operating Nickel Sulphide mines: Windarra, Black Swan/Silver Swan and Lake Johnston. These 100% owned assets collectively had an operating capacity of 3.6mtpa (Lake Johnston 1.5mtpa; Black Swan 2.1mta). The processing facilities at Lake Johnston and Black Swan have been maintained through company managed, care and maintenance programs.

Poseidon released an upgrade to the resource at the Silver Swan deposit on 5th August 2019.

Poseidon is currently undertaking a number of de-risking and restart safety works and similar initiatives at and around Black Swan.

Poseidon has continued to explore at Lake Johnston, with recent diamond drilling at the Abi Rose prospect. These exploration results were released to ASX on 22 October 2018 and 21 November 2018.

Windarra has a number of near mine exploration projects including the extension of the original Windarra deposit, Cerberus, South Windarra and Woodline Well.

The current Resource Statement below shows a combined Nickel resource of 395,530 tonnes of Nickel (which should be read with the Competent Person statements below).

MINERAL RESOURCE STATEMENT

Table 1: Nickel Projects Mineral Resource Statement

				MINERAL RESOURCE CATEGORY											
Nickel Sulphide Resources	JORC Compliance	Cut Off Grade	I	INDICAT	ED		INFERRI	D			-	TOTAL			
			Tonnes (Kt)	Ni% Grade	Ni Metal (t)	Tonnes (Kt)	Ni% Grade	Ni Metal (t)	Tonnes (Kt)	Ni% Grade	Ni Metal (t)	Co% Grade	Co Metal (t)	Cu% Grade	Cu Metal (t)
BLACK SWAN PROJECT															
Black Swan	2012	0.40%	9,600	0.68	65,000	21,100	0.54	114,000	30,700	0.58	179,000	0.01	4,200	NA	-
Silver Swan	2012	4.50%	108	9.4	10,130	61	9.7	5,900	168	9.5	16,030	0.19	316	0.4	679
LAKE	JOHNSTON PR	OJECT										-			
Maggie Hays	2012	0.80%	2,600	1.60	41,900	900	1.17	10,100	3,500	1.49	52,000	0.05	1,800	0.10	3,400
WIND	ARRA PROJEC	т													
Mt Windarra	2012	0.90%	922	1.56	14,000	3,436	1.66	57,500	4,358	1.64	71,500	0.03	1,200	0.13	5,700
South Windarra	2004	0.80%	772	0.98	8,000	-	-	-	772	0.98	8,000	NA	-	NA	-
Cerberus	2004	0.75%	2,773	1.25	35,000	1,778	1.91	34,000	4,551	1.51	69,000	NA	-	0.08	3,600
τοτα	L														
Total Ni, Co, Cu Resources	2004 & 2012		16,775	1.04	174,030	27,275	0.81	221,500	44,049	0.90	395,530	0.02	7,516	0.03	13,379

Note: totals may not sum exactly due to rounding. NA = information Not Available from reported resource model. The Indicated Mineral Resources are inclusive of those Mineral Resources modified to produce the Ore Reserves.

Black Swan Resource as at 22 July 2014 (see ASX announcement "Poseidon Announces Black Swan Mineral Resource" released 4th August 2014) Silver Swan Resource as at 5 August 2019 (see ASX announcement "Silver Swan Resource Upgrade..." released 5th August 2019)

Maggie Hays Resource as at 17 March 2015 (see ASC announcement "50% Increase in Indicated Resources at Lake Johnston" released 17th March 2015)

Mt Windarra Resource as at t November 2014 (see ASX announcement "Poseidon Announces Revised Mt Windarra Resource" released 7^{th} November 2014)

South Windarra and Cerberus Resource as at 30 April 2013 (see ASX announcement "Resource Increase of 25% at Windarra Nickel Project" released 1st December 2011)

The Company is not aware of any new information or data that materially affects the information in the relevant market announcements. All material assumptions and technical parameters underpinning the estimates in the relevant market announcements continue to apply and have not materially changed.

Table 2: Gold Tailings Project Mineral Resource Statement

			MINERAL RESOURCE CATEGORY								
	JORC Compliance	Cut Off Grade	INDICATED		INFERRED		TOTAL				
	Compliance Chate		Tonnes (Kt)	Grade (g/t)	Au (oz)	Tonnes (Kt)	Grade (g/t)	Au (oz)	Tonnes (Kt)	Grade (g/t)	Au (oz)
WIND	WINDARRA GOLD TAILINGS PROJECT										
Gold Tailings	2004	NA	11,000	0.52	183,000	-	-	-	11,000	0.52	183,000
τοτα	TOTAL										
Total Au Resources	2004		11,000	0.52	183,000	-	-	-	11,000	0.52	183,000

Note: totals may not sum exactly due to rounding.

Windarra Gold Tailings Resource as at 30 April 2013 (see ASX announcement "Windarra Definitive Feasibility Study Supports Low Cost, Long Life Nickel Operation" released 30th April 2013).

The Company is not aware of any new information or data that materially affects the information in the relevant market announcements. All material assumptions and technical parameters underpinning the estimates in the relevant market announcements continue to apply and have not materially changed.

ORE RESERVE STATEMENT

Table 3: Nickel Projects Ore Reserve Statement

		ORE RESERVE CATEGORY						
Nickel Sulphide Reserves	JORC Compliance	PROBABLE						
		Tonnes (Kt)	Ni% Grade	Ni Metal (t)	Co% Grade	Co Metal (t)	Cu% Grade	Cu Metal (t)
SILVER SWAN PROJECT								
Silver Swan Underground	2012	57	5.79	3,300	0.11	60	0.26	150
Black Swan Open pit	2012	3,370	0.63	21,500	NA	NA	NA	NA
TOTAL								
Total Ni Reserves	2012	3,427	0.72	24,800	0.11	60	0.26	150

Note: Calculations have been rounded to the nearest 10,000 t of ore, 0.01 % Ni grade 100 t Ni metal and 10t of cobalt metal.

Co & Cu grades and metal content for Black Swan require additional modelling prior to estimation.

Silver Swan Underground Reserve as at 26 May 2017 (see ASX announcement "Silver Swan Definitive Feasibility Study" released 26th May 2017) Black Swan Open Pit Reserve as at 5 November 2014 (see ASX announcement "Poseidon Announces Black Swan Ore Reserve" dated 5th November 2014).

The Company is aware that the 2019 upgrade to the Silver Swan Indicated Resource will materially affect the Silver Swan Reserve above which was based upon the 2015 Silver Swan Resource Estimate (refer to Table 1 above for the new Silver Swan Resource estimate). Such information is based on the information complied by the Company's Geologists and the Competent Persons as listed below in the Competent Person Statements.

The Company is not aware of any new information or data that materially affects the information in the relevant market announcements for the Black Swan Open Pit Reserve. All material assumptions and technical parameters underpinning the estimates in the relevant market announcements continue to apply and have not materially changed.

COMPETENT PERSON STATEMENTS:

The information in this report that relates to Exploration Results is based on, and fairly represents, information compiled and reviewed by Mr Steve Warriner, Chief Geologist, who is a full-time employee at Poseidon Nickel, and is a Member of The Australian Institute of Geoscientists.

The information in this report which relates to the Black Swan Mineral Resource is based on, and fairly represents, information compiled by Mr Andrew Weeks who is a full-time employee of Golder Associates Pty Ltd. The information in this report which relates to the Black Swan Ore Reserve is based on, and fairly represents, information compiled by Mr Andrew Weeks who is a full-time employee of Golder Associates Pty Ltd and who is a Members of the Australasian Institute of Mining and Metallurgy.

The information in this report which relates to the Silver Swan Mineral Resource is based on, and fairly represents, information compiled by Mr Steve Warriner, Chief Geologist, who is a full-time employee at Poseidon Nickel, and is a Member of The Australian Institute of Geoscientists and Mr Kahan Cervoj who is a full time employee of Optiro Pty Ltd and is a Fellow of the Australasian Institute of Mining and Metallurgy. The information in this report which relates to the Silver Swan Ore Reserve is based on, and fairly represents, information compiled by Mr Matthew Keenan who is a full-time employee of Entech Pty Ltd and is a Member of the Australasian Institute of Mining and Metallurgy.

The information in this report which relates to the Lake Johnston Mineral Resource is based on, and fairly represents, information compiled by Mr Steve Warriner, Chief Geologist, who is a full-time employee at Poseidon Nickel, and is a Member of The Australian Institute of Geoscientists and Mr Andrew Weeks who is a full-time employee of Golder Associates Pty Ltd and is a Member of the Australasian Institute of Mining and Metallurgy. The information in this report which relates to the Lake Johnston Ore Reserves Project is based on, and fairly represents, information compiled by Mr Matthew Keenan who is a full time employee of Entech Pty Ltd and is a Member of the Australasian Institute of Mining and Metallurgy.

The information in this report that relates to Mineral Resources at the Windarra Nickel Project and Gold Tailings Project is based on, and fairly represents, information compiled by Mr Steve Warriner, Chief Geologist, who is a full-time employee at Poseidon Nickel, and is a Member of The Australian Institute of Geoscientists and Mr Ian Glacken who is a full time employee of Optiro Pty Ltd and is a Fellow of the Australasian Institute of Mining and Metallurgy. The Windarra Project contains Mineral Resources which are reported under JORC 2004 Guidelines as there has been no Material Change or Re-estimation of the Mineral Resource since the introduction of the JORC 2012 Codes. Future estimations will be completed to JORC 2012 Guidelines.

Mr Warriner, Mr Cervoj, Mr Weeks, Mr Glacken and Mr Keenan all have sufficient experience which is relevant to the style of mineralisation and type of deposits under consideration and to the activity which they are undertaking to qualify as a Competent Person as defined in the 2012 Edition of the 'Australasian Code for Reporting of Exploration Results, Mineral Resources and Ore Reserves' (the JORC Code 2012). Mr Warriner, Mr Cervoj, Mr Weeks, Mr Glacken and Mr Keenan have consented to the inclusion in the report of the matters based on his information in the form and context in which it appears.

The Australian Securities Exchange has not reviewed and does not accept responsibility for the accuracy or adequacy of this release.

FORWARD LOOKING STATEMENT - INFERRED RESOURCE STATEMENTS:

The Company notes that an Inferred Resource has a lower level of confidence than an Indicated Resource and that the JORC Codes, 2012 advises that to be an Inferred Resource it is reasonable to expect that the majority of the Inferred Resource would be upgraded to an Indicated Resource with continued exploration. Based on advice from relevant competent Persons, the Company has a high degree of confidence that the Inferred Resource for the Silver Swan deposit will upgrade to an Indicated Resource with further exploration work.

The Company believes it has a reasonable basis for making the forward looking statement in this announcement, including with respect to any production targets, based on the information contained in this announcement and in particular, the JORC Code, 2012 Mineral Resource for Silver Swan as of May 2016, together with independent geotechnical studies, determination of production targets, mine design and scheduling, metallurgical testwork, external commodity price and exchange rate forecasts and worldwide operating cost data.

FORWARD LOOKING STATEMENTS:

This release contains certain forward looking statements including nickel production targets. Often, but not always, forward looking statements can generally be identified by the use of forward looking words such as "may", "will", "except", "intend", "plan", "estimate", "anticipate", "continue", and "guidance", or other similar words and may include, without limitation, statements regarding plans, strategies and objectives of management, anticipated production and expected costs. Indications of, and guidance on future earnings, cash flows, costs, financial position and performance are also forward looking statements

Forward looking statements, opinions and estimates included in this announcement are based on assumptions and contingencies which are subject to change, without notice, as are statements about market and industry trends, which are based on interpretation of current market conditions. Forward looking statements are provided as a general guide only and should not be relied on as a guarantee of future performance.

Forward looking statements may be affected by a range of variables that could cause actual results or trends to differ materially. These variations, if materially adverse, may affect the timing or the feasibility and potential development of the Silver Swan underground mine.

ATTACHMENT A JORC (2012) Table 1 BLACK SWAN EXPLORATION AND RESERVE ESTIMATE

BLACK SWAN EXPLORATION AND RESERVE ESTIMATE SECTION 1 Sampling Techniques and Data (Criteria in this section apply to all succeeding sections.)

JORC Code explanation	Commentary
Sampling techniques	1
Nature and quality of sampling (e.g. cut channels, random chips, or specific specialised industry standard measurement tools appropriate to the minerals under investigation, such as down hole gamma sondes, or handheld XRF instruments, etc.). These examples should not be taken as limiting the broad meaning of sampling.	Reverse circulation and diamond drilling have been used to obtain samples. Sampling is a mixture of full core, half core, quarter core and chip sampling. Generally, 1 m samples or smaller have been used for exploration drilling, whilst grade control drilling in the Black Swan pit is of 2 m sample lengths.
Include reference to measures taken to ensure sample representivity and the appropriate calibration of any measurement tools or systems used.	Samples have been obtained from drilling carried out on the tenements since 1968, incorporating several lease owners. Sampling protocols from drilling between 1968 and 1991 have not been well documented.
Aspects of the determination of mineralisation that are Material to the Public Report. In cases where 'industry standard' work has been done this would be relatively simple (e.g. 'reverse circulation drilling was used to obtain 1 m samples from which 3 kg was pulverised to produce a 30 g charge for fire assay'). In other cases more explanation may be required, such as where there is coarse gold that has inherent sampling problems. Unusual commodities or mineralisation types	Diamond drilling sampling protocol since 1995 has followed accepted industry practice for the time, with all mineralised core sampled and intervals selected by geologists to ensure samples did not cross geologica or lithological contacts. Core was halved, with a half quartered, with one quarter core sent for assay, half core kept for metallurgical testing, and the remaining quarter core retained for geological reference.
(e.g. submarine nodules) may warrant disclosure of detailed information.	Samples from reverse circulation drilling were collected using cone splitters, with field splits taken every 20 samples.
	The underground RC technique utilises air with water injection to flush sample material from the rods and send it through a rotary cone splitter. Three duplicate samples are collected and 1 in 10 duplicates are submitted for analysis as a check and balance to sample representivity.
Drilling techniques	
Drill type (e.g. core, reverse circulation, open-hole hammer, rotary air blast, auger, Bangka, sonic, etc.) and details (e.g. core diameter, triple or standard tube, depth of diamond tails, face-sampling bit or	Diamond and reverse circulation drilling are the primary methods by which drilling has been conducted.
other type, whether core is oriented and if so, by what method, etc.).	The majority of diamond core is NQ, the rest being HQ size. Core orientation was carried out using either spear marks or the Ezimark system.
	Surface RC drilling is limited to the extent of the Black Swan open pit.
	The underground RC system being trialled by Poseidon uses a combination of technologies to perform a wet RC function utilising an underground long-hole drill rig. The system has been trialled in gold mine with large nugget effect. This is the first application of this technique to nickel.
Drill sample recovery	
Method of recording and assessing core and chip sample recoveries and results assessed. Measures taken to maximise sample recovery and ensure representative nature of the samples. Whether a relationship exists between sample recovery and grade	Core recovery and presentation has been documented as being good to excellent, with the exception of one hole used in the estimation, BSD189, which suffered significant core rotation, but little loss, within the oxide zone.
and whether sample bias may have occurred due to preferential loss/gain of fine/coarse material.	Due to the good to excellent core recovery, Golder has no reason to believe that there is bias due to either sample recovery or loss/gain of fines.
	Recovery from the underground RC methos is 100%. The rods are flushed clean on every sample before sample bags are removed. Sample weights are taken to ensure representivity.
Logging	
Whether core and chip samples have been geologically and geotechnically logged to a level of detail to support appropriate Mineral Resource estimation, mining studies and metallurgical studies.	Much of the drill core has been oriented prior to the core being logged. Recent data was electronically captured and uploaded in to the site Acquire [®] geology SQL database.
Whether logging is qualitative or quantitative in nature. Core (or costean, channel, etc.) photography. The total length and percentage of the relevant intersections	Golder has been provided with no record of core photography, nor the extent to which drilling was logged geologically.
logged.	All underground RC samples are logged prior to shipment to the lab.

JORC Code explanation	Commentary
Sub-sampling techniques and sample preparation	
If core, whether cut or sawn and whether quarter, half or all core taken.	Early diamond core is assumed to have been chisel cut, whilst most core was cut using a core saw, with either half or quarter core used for sampling.
If non-core, whether riffled, tube sampled, rotary split, etc. and whether sampled wet or dry. For all sample types, the nature, quality and appropriateness of the	
sample preparation technique. Quality control procedures adopted for all sub-sampling stages to	RC samples were collected by use of a cone splitter, with duplicates collected every 20 samples.
maximise representivity of samples. Measures taken to ensure that the sampling is representative of the in situ material collected, including for instance results for field duplicate/second-half sampling.	Later resource and grade control drilling was crushed to <3 mm and ther split to 3 kg lots, then pulverised. This is appropriate given the sample interval and mass.
Whether sample sizes are appropriate to the grain size of the material being sampled.	Underground RC samples samples are taken in triplicate and 1 in 10 duplicates are sent to the lab. Samples are roll-crushed to 2mm prior to splitting for assay.
Quality of assay data and laboratory tests	
The nature, quality and appropriateness of the assaying and laboratory procedures used and whether the technique is considered partial or total.	Pulps were prepared by acid digest and analysed by ICP-OES using standard laboratory practices. Both independent and laboratory interna QAQC were used.
For geophysical tools, spectrometers, handheld XRF instruments, etc., the parameters used in determining the analysis including instrument make and model, reading times, calibrations factors applied and their derivation, etc.	Site specific standards were derived from two RC drill holes specifically designed for the purpose and prepared by ORE Pty Ltd in Melbourne. Analysis for these standards was for Ni, As, Fe and Mg.
Nature of quality control procedures adopted (e.g. standards, blanks, duplicates, external laboratory checks) and whether acceptable levels of accuracy (i.e. lack of bias) and precision have been established.	For RC grade control drilling, blank samples were inserted 1 in 50 and 1 i 19 samples as standard.
	Standard samples have a well-defined margin of error suitable for the deposit.
	No external laboratory checks were conducted for drill samples.
Verification of sampling and assaying	
The verification of significant intersections by either independent or alternative company personnel. The use of twinned holes. Documentation of primary data, data entry procedures, data verification, data storage (physical and electronic) protocols.	Logging and assay data is electronically captured and up loaded in to the site Acquire [®] geology SQL database.
Discuss any adjustment to assay data.	
Location of data points	
Accuracy and quality of surveys used to locate drill holes (collar and down-hole surveys), trenches, mine workings and other locations used in Mineral Resource estimation. Specification of the grid system used. Quality and adequacy of topographic control.	All collar surveys were completed to an accuracy of ±10 mm. A local grid based on seven known AMG references was created. The Department of Land Information (formerly the Department of Land Administration) benchmark UO51 on the Yarri Road opposite 14 Mile Dam was used to t the survey control stations to the Australian Height Datum (AHD). A height datum of AHD + 1000 m was adopted for the Black Swan project. All Black Swan diamond drill holes have been routinely surveyed— generally every 30 m or less. In the case of the some early drill holes, however, only the hole dip component was measured, using the acid via method. All subsequent diamond drill holes have been surveyed using Eastman single shot down hole survey instruments.
	Underground RC holes are gyro surveyed upon completion.
Data spacing and distribution	Surface drilling used a spacing of 20 m to 50 m assess strike and
Data spacing for reporting of Exploration Results. Whether the data spacing and distribution is sufficient to establish the degree of geological and grade continuity appropriate for the Mineral Resource and Ore Reserve estimation procedure(s) and classifications applied. Whether sample compositing has been applied.	Surface drilling used a spacing of 20 m to 50 m across strike and approximately 50 m along strike. In pit drilling is on a 10 m by 10 m staggered pattern. Underground drill data was also used in the estimate. Sample data was composited to 2 m.
Orientation of data in relation to geological structure	
Whether the orientation of sampling achieves unbiased sampling of possible structures and the extent to which this is known, considering the deposit type. If the relationship between the drilling orientation and the orientation of key mineralised structures is considered to have	Drill hole orientation was dominantly perpendicular to geological continuity and befits the requirements of resource estimation.

JORC Code explanation	Commentary
introduced a sampling bias, this should be assessed and reported if material.	
Sample security	
The measures taken to ensure sample security.	There are no documented details available for historical sample security.
Audits or reviews	
The results of any audits or reviews of sampling techniques and data.	Examination of duplicate, blank and standard data does not highlight any material bias or systematic error.

Section 2 Reporting of Exploration Results (Criteria listed in the preceding section also apply to this section.)

Mineral Tenement and Land Tenure Status	
Type, reference name/number, location and ownership including agreements or material issues with third parties such as joint ventures, partnerships, overriding royalties, native title interests, historical sites, wilderness or national park and environmental settings.	Black Swan open-pit is centred on M27/39 and extends into M27/200. Silver Swan is wholly located on M27/200. They are located 42.5km NE of Kalgoorlie. They are registered to Poseidon Nickel Atlantis Operations Pty Ltd, a wholly owned subsidiary of Poseidon Nickel Ltd, following the purchase of the assets.
The security of the tenure held at the time of reporting along with any known impediments to obtaining a licence to operate in the area.	Historical royalties of 3% NSR exist over the minerals produced.
Exploration Done by Other Parties	
Acknowledgment and appraisal of exploration by other parties.	Refer to Section 1 (above)
	The Black Swan Disseminated Resource has been explored by both MPI and Norilsk Nickel. Both companies followed best practise and Poseidon has validated all data handed over as a part of the purchase. Only minor errors have been found and corrected.
Geology	
Deposit type, geological setting and style of mineralisation.	Refer to Section 3 (below)
Drill Hole Information	
A summary of all information material to the understanding of the exploration results including a tabulation of the following information for all Material drill holes:	Refer to the body of the announcement and Section 1 above.
easting and northing of the drill hole collar elevation or RL (Reduced Level – elevation above sea level in metres) of the drill hole collar	
dip and azimuth of the hole down hole length and interception depth	
hole length.	
If the exclusion of this information is justified on the basis that the information is not Material and this exclusion does not detract from the understanding of the report, the Competent Person should clearly explain why this is the case.	
Data Aggregation Methods	
In reporting Exploration Results, weighting averaging techniques, maximum and/or minimum grade truncations (eg cutting of high grades) and cut-off grades are usually Material and should be stated.	Grades have been aggregated using the length x SG weighted average. See body of text for individual sample grades.
Where aggregate intercepts incorporate short lengths of high grade results and longer lengths of low grade results, the procedure used for such aggregation should be stated and some typical examples of such aggregations should be shown in detail.	See body of text for manyadal sample grades.
The assumptions used for any reporting of metal equivalent values should be clearly stated.	
Relationship Between Mineralisation Widths and Intercept Lengths	
These relationships are particularly important in the reporting of Exploration Results.	True widths are stated where necessary.
If the geometry of the mineralisation with respect to the drill hole angle is known, its nature should be reported.	
If it is not known and only the down hole lengths are reported, there should be a clear statement to this effect (eg 'down hole length, true width not known').	
Diagrams	
Appropriate maps and sections (with scales) and tabulations of intercepts should be included for any significant discovery being reported These should include, but not be limited to a plan view of drill hole collar locations and appropriate sectional views	Refer to the body of text above.
Balanced Reporting	
Where comprehensive reporting of all Exploration Results is not practicable, representative reporting of both low and high grades and/or widths should be practiced to avoid misleading reporting of Exploration	Not applicable.

Results.	
Other Substantive Exploration Data	¢
Other exploration data, if meaningful and material, should be reported including (but not limited to): geological observations; geophysical survey results; geochemical survey results; bulk samples – size and method of treatment; metallurgical test results; bulk density, groundwater, geotechnical and rock characteristics; potential deleterious or contaminating substances.	Refer to body of text above. Metallurgical recoveries for the stockpiled ore from the Black Swan Open Pit have been determined by stockpile as follows, based on historical processing data; - Yellow Stockpile: 73-78%% - HG Talc Stockpile: 49-61%% Where possible exploration results and geological logging will reflect the Yellow Stockpile (Serpentinite Mineralisation > 0.5% Ni) or the HG Talc Stockpile (Talc Mineralisation > 0.5% Ni). The other stockpiles and associated recoveries come from blends of the above or low grade and not applicable to exploration results.
Further work	
The nature and scale of planned further work (eg tests for lateral extensions or depth extensions or large-scale step-out drilling).	Poseidon expects to undertake further resource definition and grade control drilling at Black Swan.
Diagrams clearly highlighting the areas of possible extensions, including the main geological interpretations and future drilling areas, provided this information is not commercially sensitive.	Mineralogical and metallurgical recovery studies will be conducted on the drill samples.

Section 3 Estimation and Reporting of Mineral Resources (Criteria listed in section 1, and where relevant in section 2, also apply to this section.)

JORC Code explanation	Commentary
Database integrity	
Measures taken to ensure that data has not been corrupted by, for example, transcription or keying errors, between its initial collection and its use for Mineral Resource estimation purposes. Data validation procedures used.	Logging and assay data has been electronically captured and uploaded in to the site Acquire [®] geology SQL database. The database gas been previously reviewed by Golder and was found to be in excellent condition. It is very clean and contains few errors, but does not contain sample and assay quality control information. Golder conducted visual validation checks on the drill hole data, with holes not relevant to the estimation removed from the dataset.
Site visits	
Comment on any site visits undertaken by the Competent Person and the outcome of those visits. If no site visits have been undertaken indicate why this is the case.	Golder has previously visited the Black Swan site, with several visits conducted within the last five years. A further visit was not made for this resource estimate. Black Swan has a long history of exploration and has been an operating mine, with both open pit and underground mining operations taking place.
Geological interpretation	
Confidence in (or conversely, the uncertainty of) the geological interpretation of the mineral deposit. Nature of the data used and of any assumptions made. The effect, if any, of alternative interpretations on Mineral Resource estimation. The use of geology in guiding and controlling Mineral Resource estimation. The factors affecting continuity both of grade and geology.	The geological interpretation is validated by drill and mining activity, as well as in-pit mapping by previous owners. Where possible, estimation has been restricted to lithologies controlling and surrounding mineralisation. The geological domaining is based on data from previous resource estimates completed by Norilsk Nickel Pty Ltd and Gipronickel that have been reviewed by Golder previously, and for this resource estimate. The interpretation for this Mineral Resource estimate relies solely upon data from drilling, and not on mapping or surface sampling.
Dimensions	
The extent and variability of the Mineral Resource expressed as length (along strike or otherwise), plan width, and depth below surface to the upper and lower limits of the Mineral Resource.	The mineralisation associated with the Black Swan deposit runs along a strike length of approximately 250 m north-south and approximately 100 m east-west. Drilling has intercepted Ni mineralisation at up to 600 m below surface.
Estimation and modelling techniques	
The nature and appropriateness of the estimation technique(s) applied and key assumptions, including treatment of extreme grade values, domaining, interpolation parameters and maximum distance of extrapolation from data points. If a computer assisted estimation method was chosen include a description of computer software and parameters used.	Mineralisation was estimated within domains defined by lithological information and statistical analysis of sample data in the composite file was used for estimation purposes. The block size is 12.5 m (X) by 25 m (Y) by 5 m (Z). The sub-block size is

JORC Code explanation	Commentary
The availability of check estimates, previous estimates and/or mine production records and whether the Mineral Resource estimate takes	3.125 m (X) by 12.5 m (Y) by 2.5 m (Z).
appropriate account of such data. The assumptions made regarding recovery of by-products. Estimation of deleterious elements or other non-grade variables of economic significance (e.g. sulphur for acid mine drainage	High-grade restraining was applied to Ni in one domain, based on data analysis of assayed samples. The high-grade samples were used only in the estimation of blocks within a 25 m radius of the high grade sample.
characterisation). In the case of block model interpolation, the block size in relation to the average sample spacing and the search employed.	Using parameters derived from the modelled variograms, Ordinary Kriging (OK) was used to estimate average block grades for Ni, As, MgO, Fe, and S.
Any assumptions behind modelling of selective mining units. Any assumptions about correlation between variables. Description of how the geological interpretation was used to control the resource estimates. Discussion of basis for using or not using grade cutting or capping. The process of validation, the checking process used, the comparison of model data to drill hole data, and use of reconciliation data if	The estimation was conducted in three passes with the search size increasing for each pass. In some domains, where blocks had not been filled after three passes, a fourth pass was used, with samples from outside the domain of interest used to fill the remaining blocks. The model was validated visually and statistically using swath plots and comparison to sample statistics.
available.	··· p···· ··· p······
Moisture	
Whether the tonnages are estimated on a dry basis or with natural moisture, and the method of determination of the moisture content.	Density measurements were performed using the immersion technique. The density was calculated as a wet density even though core was often left to dry for some time. In some sampling programmes a representative section of core was used for measurements, rather than the entire core. Therefore a 5% moisture factor was applied to the Specific Gravity (SG) values used in the resource estimate.
Cut-off parameters	
The basis of the adopted cut-off grade(s) or quality parameters applied.	The resource model is constrained by assumptions about economic cut-off grades. The Mineral Resources were reported using a cut-off grade of 0.4% Ni which was applied on a block by block basis.
Mining factors or assumptions	
Assumptions made regarding possible mining methods, minimum mining dimensions and internal (or, if applicable, external) mining dilution. It is always necessary as part of the process of determining reasonable prospects for eventual economic extraction to consider potential mining methods, but the assumptions made regarding mining methods and parameters when estimating Mineral Resources may not always be rigorous. Where this is the case, this should be reported with an explanation of the basis of the mining assumptions made.	The block model uses a parent cell size of 12.5 m (X) by 25 m (Y) by 5 m (Z), primarily determined by data availability and the dimensions of the mineralisation.
Metallurgical factors or assumptions	
The basis for assumptions or predictions regarding metallurgical amenability. It is always necessary as part of the process of determining reasonable prospects for eventual economic extraction to consider potential metallurgical methods, but the assumptions regarding metallurgical treatment processes and parameters made when reporting Mineral Resources may not always be rigorous. Where this is the case, this should be reported with an explanation of the basis of the metallurgical assumptions made.	Metallurgical recovery of nickel was assigned based on data calculated by the Black Swan mill whilst mining operations were in progress.
Environmental factors or assumptions	
Assumptions made regarding possible waste and process residue disposal options. It is always necessary as part of the process of determining reasonable prospects for eventual economic extraction to consider the potential environmental impacts of the mining and processing operation. While at this stage the determination of potential environmental impacts, particularly for a greenfields project, may not always be well advanced, the status of early consideration of these potential environmental impacts should be reported. Where these aspects have not been considered this should be reported with an explanation of the environmental assumptions made.	As the project has previously been mined, there are existing waste storage facilities and environmental considerations are not expected to pose any issues to the resumption of mining activity.
Bulk density	
Whether assumed or determined. If assumed, the basis for the assumptions. If determined, the method used, whether wet or dry, the frequency of the measurements, the nature, size and representativeness of the samples. The bulk density for bulk material must have been measured by methods that adequately account for void spaces (vugs, porosity, etc.), moisture and differences between rock and alteration zones	Bulk density estimates were calculated from core obtained from drilling programmes. Golder applied a moisture factor of 5% to account for the bulk density measurements being based on wet core, and that in some drilling programmes, selected portions of core being used to represent the whole, rather than all core being measured for bulk density.

JORC Code explanation	Commentary
within the deposit. Discuss assumptions for bulk density estimates used in the evaluation process of the different materials.	
Classification	•
The basis for the classification of the Mineral Resources into varying confidence categories. Whether appropriate account has been taken of all relevant factors (i.e. relative confidence in tonnage/grade estimations, reliability of input data, confidence in continuity of geology and metal values, quality, quantity and distribution of the data). Whether the result appropriately reflects the Competent Person's view of the deposit.	 Resources were classified in accordance with the Australasian Code for the Reporting of Exploration Results, Mineral Resources and Ore Reserves (JOR Code, 2012 Edition). The classification of Mineral Resources was completed by Golder based on geological confidence, drill hole spacing and grade continuity. The Competent Person is satisfied that the result appropriately reflects his view of the deposit. Continuous zones meeting the following criteria were used to define the resource class: Indicated Resource Blocks that were estimated with samples with an average of less than 30 m distance from blocks. Number of drill holes confirming grade continuity. Inferred Resource Blocks that were estimated with samples with an average of less than 50 m distance from blocks. Limited number of drill holes. Mineral Resource classification was restricted to a Lerch-Grossman pit shell using a potential future nickel price. This was combined with the accuracy of the estimate ascertained by geological confidence, drill hole spacing and grade continuity from available drilling data.
Audits or reviews	
The results of any audits or reviews of Mineral Resource estimates.	This Mineral Resource estimate is based on data from previous resource estimates completed by Norilsk Nickel Pty Ltd and Gipronickel that have been reviewed by Golder.
Discussion of relative accuracy/confidence	·
Where appropriate a statement of the relative accuracy and confidence level in the Mineral Resource estimate using an approach or procedure deemed appropriate by the Competent Person. For example, the application of statistical or geostatistical procedures to quantify the relative accuracy of the resource within stated confidence limits, or, if such an approach is not deemed appropriate, a qualitative discussion of the factors that could affect the relative accuracy and confidence of the estimate. The statement should specify whether it relates to global or local estimates, and, if local, state the relevant tonnages, which should be relevant to technical and economic evaluation. Documentation should include assumptions made and the procedures used. These statements of relative accuracy and confidence of the estimate should be compared with production data, where available.	The relative accuracy is reflected in the resource classification discussed above that is in line with industry acceptable standards. This is a Mineral Resource estimate that includes knowledge gained from mining and milling recovery data during production.

Section 4 Estimation and Reporting of Ore Reserves

JORC Code explanation	Commentary
Mineral Resource estimate for conversion to Ore Reserves	
Description of the Mineral Resource estimate used as a basis for the conversion to an Ore Reserve. Clear statement as to whether the Mineral Resources are reported additional to, or inclusive of, the Ore Reserves.	The Black Swan open pit and surface stockpile Ni Mineral Resources used as the basis of this Ore Reserve were estimated by Golder Resources Pty Ltd and announced to market with the previous Ore Reserve estimate in November 2014. This Resource contains both in-situ material and previously mined material in surveyed ex-pit stockpiles. The Co Resource used as the basis of this Ore Reserve was estimated by Entech Pty Ltd in April 2017 and has been announced concurrently with this Reserve. Mineral Resources are reported inclusive of the Ore Reserves.
Site visits	•
Comment on any site visits undertaken by the Competent Person and	The Competent Person (Mr Matthew Keenan) visited the BSNO site on 7 th

	JORC Code explanation	Commentary
the outcome of those visits. If no site visits have been undertaken indicate why this is the case.		June 2016. The visit included inspection of the Black Swan open pit and surface stockpiles. The site visits did not give the Competent Person any reason to believe that any portion of the Reserve Estimate will not be mineable.
Study status	5	<u> </u>
The type and level of study undertaken to enable Mineral Resources to be converted to Ore Reserves. The Code requires that a study to at least Pre-Feasibility Study level has been undertaken to convert Mineral Resources to Ore Reserves. Such studies will have been carried out and will have determined a mine plan that is technically achievable and economically viable, and that material Modifying Factors have been considered.		The Black Swan and surface stockpile material being converted from Mineral Resource to Ore Reserve is based on a Preliminary Feasibility Study undertaken in 2014. Modifying factors accurate to the study level have been applied based on detailed selective mining unit (SMU) analysis. Modelling indicates that the resulting mine plan is technically achievable and economically viable.
Cut-off para	meters	
Cut-off parameters The basis of the cut-off grade(s) or quality parameters applied.		For the Black Swan open pit, a recovered nickel cut-off grade of 0.21% Ni was used to define ore and waste. This is approximately equivalent to an insitu cut-off grade of 0.46% Ni for the serpentinite ore and 0.56% for the talc carbonate ore.
		A nickel price of \$US6.50/lb and a USD:AUD exchange rate of 0.76 was used to determine the cut-off grades.
		Detailed mine designs were carried out on the Black Swan open pit, and
 Mining factors or assumptions The method and assumptions used as reported in the Pre-Feasibility or Feasibility Study to convert the Mineral Resource to an Ore Reserve (i.e. either by application of appropriate factors by optimisation or by preliminary or detailed design). The choice, nature and appropriateness of the selected mining method(s) and other mining parameters including associated design issues such as pre-strip, access, etc. The assumptions made regarding geotechnical parameters (e.g. pit slopes, stope sizes, etc.), grade control and pre-production drilling. The major assumptions made and Mineral Resource model used for pit and stope optimisation (if appropriate). The mining dilution factors used. The mining recovery factors used. Any minimum mining widths used. The manner in which Inferred Mineral Resources ar utilised in mining studies and the sensitivity of the outcome to their inclusion. The infrastructure requirements of the selected mining methods. 		 these were used as the basis of the Reserve estimate. The Black Swan open pit Ore Reserves are based on a conventional open pit mining method using hydraulic excavators and off-road trucks to haul the ore and waste from the pit and stockpiles. The pit has already been developed. The current pit floor is approximately 120 m below the original surface. The strip ratio of the Reserve pit design is approximately 0.3:1 (waste:ore). Open pit wall angles were determined based on independent geotechnical analysis and historical pit wall designs. A slip in the SE corner of the pit has been reviewed by independent geotechnical consultants and considered in the Reserve design. Open pit grade control will be carried out by 25 m deep RC holes ahead of production. Open pit mining dilution was estimated locally by modelling a selective mining unit of 12.5m x 12.5m x 5m. This was achieved by regularising the block model to conform to this block size. A 95% open pit mining recovery factor was applied to the ore tonnage to account for mining related losses. Surface stockpile tonnages are based on detailed site surveys carried out at cessation of previous mining operations. Stockpiles grades are based on site grade control models.
		 additional allowance has been made for reclaim load and haul. The mining method chosen is well-known and widely used in the local mining industry and production rates and costing can be predicted with a suitable degree of accuracy. Suitable access exists for all ore sources. Allowance has been made for dewatering of the Black Swan open pit. Independent geotechnical consultants MineGeotech Pty Ltd and Snowden Mining Industry Consultants Pty Ltd (2008) contributed appropriate geotechnical analyses to a suitable level of detail. These form the basis of mine design for the open pit Reserve estimate. Only the Indicated portion of the Mineral Resource was used to estimate the Ore Reserve. All Inferred material has had grade set to waste for the purposes of evaluation. The Ore Reserve is technically and economically viable without the inclusion of Inferred Mineral Resource material. Most of the infrastructure required for the operations is already in place and has been under care and maintenance for approximately 8 years, including a processing plant and associated infrastructure, access roads,

JORC Code explanation	Commentary
	offices and ablutions, connections to the Western Power grid, power reticulation, and borefields. Allowance has been made for refurbishment of this infrastructure where required based on quotes provided by reputable independent vendors to an appropriate standard of detail.
Metallurgical factors or assumptions	
The metallurgical process proposed and the appropriateness of that process to the style of mineralisation. Whether the metallurgical process is well-tested technology or novel in nature. The nature, amount and representativeness of metallurgical test work undertaken, the nature of the metallurgical domaining applied and the corresponding metallurgical recovery factors applied. Any assumptions or allowances made for deleterious elements. The existence of any bulk sample or pilot scale test work and the	The Black Swan concentrator was successfully operated at throughput rates up to 2.2Mtpa on the Reserve deposits during previous operations. All Reserve ore is expected to be processed through this concentrator at a rate of 1.1Mtpa. Suitable associated infrastructure is in place including water supply and storage, reagents storage, and tailings disposal and storage systems. Extensive historical data exists on metallurgical characteristics of the Reserve orebodies.
degree to which such samples are considered representative of the orebody as a whole. For minerals that are defined by a specification, has the ore reserve	The cost of plant refurbishment has been determined to a PFS standard of accuracy.
estimation been based on the appropriate mineralogy to meet the specifications?	The metallurgical process is conventional, well understood and has many years of operational data to support the flotation responses of the Black Swan and Silver Swan ores.
	The Black Swan Talc Carbonate ore has not, historically, been processed in large quantities at the Black Swan plant although it has been incorporated as a minor part of the feed blend at times. The majority mined has been stockpiled.
	The metallurgical recovery of Black Swan Talc Carbonate ore has been tested and assessed by various groups in 2008 (Norilsk, AMEC and Ammtec) and 2010 (Gipronickel). The results from this testwork demonstrate that the recovery from Talc Carbonate ore is lower than Serpentinite ore but that flotation is technically feasible. Based on this work, the metallurgical recovery for the Black Swan open pit ore has been assumed at 65% for this Ore Reserve estimate.
	Cobalt has been included as a by-product in the Ore Reserve estimate.
	Metallurgical recoveries for the stockpiled ore have been determined by stockpile as follows, based on historical processing data;
	- Crushed Stockpile: 64%
	- Yellow Stockpile: 73%
	- Lime Stockpile: 69%
	- HG Talc Stockpile: 49%
	- Blue Indicated Stockpile: 52%
Environmental	
The status of studies of potential environmental impacts of the mining and processing operation. Details of waste rock characterisation and the consideration of potential sites, status of design options considered and, where applicable, the status of approvals for process residue storage and waste dumps should be reported.	Geochemical characterisation studies have been conducted that indicate that the rock mass is non-acid forming.
	An additional geochemical study was conducted by MBS Environmental to assess the potential implications of storing tailings from the proposed ore blend on top of existing material in the tailings storage facility (TSF).
	Works for the Stage 5 lift of the TSF commenced prior to the project being placed in care and maintenance. These works were incomplete and, as such, certification of the works by the Department of Environmental Regulation (DER) could not be obtained. The Works Approval authorising construction of the new embankment raise has since lapsed. A new Works
	Approval will be required prior to completing the lift. Under current approvals tailings cannot be deposited above RL11378.5 m.
	Based on current approvals, it is estimated that there is currently 4 years of storage capacity in the TSF. This is sufficient to cover storage of tailings generated by processing the estimated Reserve ore.

	Commentary
	POS has advised that most required approvals already issued under the <i>Mining Act</i> and <i>Environmental Protection Act</i> from previous operations remain current.
	At this point in time the Competent Person sees no reason permitting will not be granted within a reasonable time frame.
Infrastructure	
The existence of appropriate infrastructure: availability of land for plant development, power, water, transportation (particularly for bulk commodities), labour, accommodation; or the ease with which	The project site is already developed and on care and maintenance. All required surface infrastructure is already in place and requires only
the infrastructure can be provided, or accessed.	minor refurbishment to the concentrator, TSF, workshops and haul roads. As the site is 53 km from Kalgoorlie, a residential workforce will commute
	to site daily. The mine is connected to the Western Power grid through two lines, one feeding the concentrator and one feeding the other surface infrastructure
	and underground workings. The existing water supplies from the Black Swan borefield, Silver Swan
	underground dewatering system, Black Swan pit dewatering and the Federal pit are sufficient to operate the plant at a throughput of 1.1Mtpa.
Costs The derivation of, or assumptions made, regarding projected capital costs in the study. The methodology used to estimate operating costs.	The project capital cost has been estimate to an accuracy of +/-25% based on detailed cost modelling and design work carried out in the Black Swan PFS.
Allowances made for the content of deleterious elements. The source of exchange rates used in the study. Derivation of transportation charges.	More detailed costs have been sourced for refurbishment of site infrastructure.
Derivation of transportation charges. The basis for forecasting or source of treatment and refining charges, penalties for failure to meet specification, etc. The allowances made for royalties payable, both Government and private.	Operating costs for the open pit and processing plant were estimated from a combination of first principles, 2008/2009 historic operating costs and recent contractor quotations. They were also benchmarked against simila sized concentrators.
	The USD:AUD exchange rate assumed for the cost modelling was 0.76.
	Road transport charges for concentrate transport are based on factored quotes.
	WA state royalties of 2.5 % and a third-party royalty of 1% have been applied to gross concentrate nickel revenues.
Revenue factors	
The derivation of, or assumptions made regarding revenue factors including head grade, metal or commodity price(s) exchange rates,	Forecasts for head grade delivered to the plant are based on detailed mine plans and mining factors.
transportation and treatment charges, penalties, net smelter returns, etc. The derivation of assumptions made of metal or commodity price(s), for the principal metals, minerals and co-products.	A global payable 68% of contained nickel metal has been applied to factor downstream treatment and refining charges. Payabilities are based on information provided by POS following discussions with potential offtake partners.
	A flat USD:AUD exchange rate of 0.76 was used in the financial model.
	Co by-products have currently been modelled in the Black Swan open pit. No by-products have been modelled from the surface stockpiles.
	A flat nickel price of US\$6.50/lb has been assumed for the financial analys based on forecasts provided by POS.
	Deleterious elements (As and MgO) and associated penalties have been applied to the Black Swan pit concentrate pricing. These penalties are based on the historical concentrate grades generated by processing the Black Swan ore, and applying a penalty of US\$3/dmt of concentrate for every 0.01% As grade over 0.2%, and a penalty of \$40/dmt of concentrate for every unit of Fe:MgO ratio under 5. The penalties were advised by POS based on the 2014 study work and discussions with potential offtake
	partners. The total deleterious element penalty assumed for the Black Swa Reserve estimate works out to \$151.32 per dmt of concentrate.
Market assessment	

JORC Code explanation	Commentary
and demand into the future. A customer and competitor analysis along with the identification of likely market windows for the product. Price and volume forecasts and the basis for these forecasts. For industrial minerals the customer specification, testing and acceptance requirements prior to a supply contract.	The volume of concentrate produced by processing the estimated Reserve will be too small to have an impact on the global market of nickel sulphide concentrate.
Economic	
The inputs to the economic analysis to produce the net present value (NPV) in the study, the source and confidence of these economic inputs including estimated inflation, discount rate, etc. NPV ranges and sensitivity to variations in the significant assumptions and inputs.	The Black Swan pit and surface stockpiles Ore Reserves have been assessed both as combined and stand-alone projects in detailed financial models. All cases are economically viable and have a positive NPV at a 10% discount rate at the stated commodity price and exchange rate. Sensitivity analysis shows that the project is most sensitive to commodity price/exchange rate movements. The project is still economically viable at unfavourable commodity price/exchange rate adjustments of 10%.
Social	•
The status of agreements with key stakeholders and matters leading to social licence to operate.	A compensation agreement exists between the Black Swan Nickel Operations and Mt Vetters Pastoral Station. This has been updated periodically as the operation has changed. Compensation previously paid under this agreement has been adequate to address all impacts of the project. No further compensation is required under the terms of this agreement. However, previous practice may have resulted in an expectation of additional compensation if significant additional land clearance is proposed. Significant land clearance is not required under the current Reserve estimate plan.
	POS will continue to communicate and negotiate in good faith with key stakeholders
Other To the extent relevant, the impact of the following on the project	A formal process to assess and mitigate naturally occurring risks will be
and/or on the estimation and classification of the Ore Reserves: Any identified material naturally occurring risks. The status of material legal agreements and marketing arrangements. The status of governmental agreements and approvals critical to the viability of the project, such as mineral tenement status, and government and statutory approvals. There must be reasonable grounds to expect that all necessary Government approvals will be received within the timeframes anticipated in the Pre-Feasibility or Feasibility study. Highlight and discuss the materiality of any unresolved matter that is dependent on a third party on which extraction of the reserve is contingent.	undertaken prior to execution. Currently, all naturally occurring risks are assumed to have adequate prospects for control and mitigation. No marketing agreement has yet been signed but the Competent Person considers that such an agreement is reasonably likely. Interest has been expressed by various potential offtake partners for the concentrate and it was successfully marketed during previous operations. Based on the information provided, the Competent Person sees no reason all required approvals will not be successfully granted within the anticipated timeframe.
Classification	
The basis for the classification of the Ore Reserves into varying confidence categories. Whether the result appropriately reflects the Competent Person's view of the deposit. The proportion of Probable Ore Reserves that have been derived from Measured Mineral Resources (if any).	The Probable Ore Reserve is based on that portion of the Indicated Mineral Resource within the mine designs that may be economically extracted and includes an allowance for dilution and ore loss. None of the Probable Ore Reserves have been derived from Measured Mineral Resources. The result appropriately reflects the Competent Person's view of the deposit.
Audits or reviews	1
The results of any audits or reviews of Ore Reserve estimates.	The Ore Reserve estimate, along with the mine design and life of mine plan has been peer-reviewed by Entech internally.
Discussion of relative accuracy/confidence	
Where appropriate a statement of the relative accuracy and confidence level in the Ore Reserve estimate using an approach or procedure deemed appropriate by the Competent Person. For example, the application of statistical or geostatistical procedures to quantify the relative accuracy of the reserve within stated confidence limits, or, if such an approach is not deemed appropriate, a qualitative discussion of the factors which could affect the relative accuracy and confidence of the estimate. The statement should specify whether it relates to global or local estimates, and, if local, state the relevant tonnages, which should be relevant to technical and economic evaluation. Documentation should include assumptions made and the procedures used.	 The Black Swan pit and stockpile design, schedule, and financial model on which the Ore Reserve is based has been completed to a Pre-Feasibility study standard, with a corresponding level of confidence. Considerations in favour of a high confidence in the Ore Reserves include: Approximately 17% of nickel metal tonnes are contained within ex-pit already mined surface stockpiles. The mining process is simple, small scale and utilises proven technology The Black Swan mill has a long operating history processing the

JORC Code explanation	Commentary
Accuracy and confidence discussions should extend to specific discussions of any applied Modifying Factors that may have a material impact on Ore Reserve viability, or for which there are remaining areas of uncertainty at the current study stage. It is recognised that this may not be possible or appropriate in all circumstances. These statements of relative accuracy and confidence of the estimate should be compared with production data, where available.	Reserve material - The project, as previously operated, is fully permitted. Additional approvals will be required for some tailings dam and road construction works. Considerations in favour of a lower confidence in Ore Reserves include; - Deleterious element penalties still need to be confirmed based on marketing agreements and metallurgical testwork on the proposed processing blend. Since the Black Swan concentrate was successfully sold during previous operations, it is not expected that such penalties will render the Reserve estimate unsaleable. - Future nickel price and exchange rate forecasts carry an inherent level of risk - There is a degree of uncertainty associated with geological estimates. The Reserve classifications reflect the levels of geological confidence in the estimates. - There is a degree of uncertainty regarding estimates of impacts of natural phenomena including geotechnical assumptions, hydrological assumptions, and the modifying mining factors, commensurate with the level of study. - A binding offtake agreement for the product has not yet been signed. The Ore Reserve is based on a global estimate. Modifying factors have been applied at a local scale.
	Further, i.e. quantitative, analysis of risk is not warranted or appropriate at the current level of technical and financial study.

ATTACHMENT B JORC (2012) Table 1 SILVER SWAN EXPLORATION RESULTS AND RESERVE ESTIMATE

SILVER SWAN EXPLORATION RESULTS AND RESERVE ESTIMATE SECTION 1 Sampling Techniques and Data

(Criteria in this section apply to all succeeding sections.)

JORC Code explanation	Commentary
Sampling techniques	-
Nature and quality of sampling (e.g. cut channels, random chips, or specific specialised industry standard measurement tools appropriate to the minerals under investigation, such as downhole gamma sondes, or handheld XRF instruments, etc.). These examples should not be taken as limiting the broad meaning of sampling.	Underground diamond drilling has been used to obtain core samples. Sampling is a mixture of full core, and half core sampling. In general, 1 m samples or smaller have been used for exploration and grade control drilling.
Include reference to measures taken to ensure sample representivity and the appropriate calibration of any measurement tools or systems used. Aspects of the determination of mineralisation that are Material to the Public Report. In cases where 'industry standard' work has been done this would be relatively simple (e.g. 'reverse circulation drilling was used to obtain 1 m samples from which 3 kg was pulverised to produce a 30 g charge for	Samples have been obtained from drilling carried out from underground drilling by LionOre and Norilsk Nickel Australia below the 10100mRL level. The drilling database and block model above this RL have been cut from the resource estimate data set as these have been mined out and are not reported in this document. Only drilling completed between 2006 and 2008 are included in the resource estimate.
fire assay'). In other cases more explanation may be required, such as where there is coarse gold that has inherent sampling problems. Unusual commodities or mineralisation types (e.g. submarine nodules) may warrant disclosure of detailed information.	Diamond drilling sampling protocol has followed accepted industry practice, with all mineralised core sampled and intervals selected by geologists to ensure samples did not cross geological or lithological contacts. Core was halved, with a half sent for assay and the remaining core retained for geological reference.
Drilling techniques	
Drill type (e.g. core, reverse circulation, open-hole hammer, rotary air blast, auger, Bangka, sonic, etc.) and details (e.g. core diameter, triple or standard tube, depth of diamond tails, face-sampling bit or other type, whether core is oriented and if so, by what method, etc.).	Underground diamond drilling is the method by which drilling has been conducted into the ore zones below the 10100mRL level of the mine.
	All of the diamond core below the reported 10100mRL is of NQ size. Core orientation was carried out using the EzyMark system.
	All core trays are digitally photographed to maintain a permanent record of core prior to any sampling operations. Hard copy photographs exist for core photographed before the advent of digital photography.
Drill sample recovery	
Method of recording and assessing core and chip sample recoveries and results assessed. Measures taken to maximise sample recovery and ensure representative nature of the samples.	Core recovery and presentation has been documented as being good to excellent and inspection of core trays by Poseidon geologists has confirmed the quality of core recovery.
Whether a relationship exists between sample recovery and grade and whether sample bias may have occurred due to preferential loss/gain of fine/coarse material.	Due to the good to excellent core recovery, Poseidon has no reason to believe that there is bias due to either sample recovery or loss/gair of core.
Logging	
Whether core and chip samples have been geologically and geotechnically logged to a level of detail to support appropriate Mineral Resource estimation, mining studies and metallurgical studies. Whether logging is qualitative or quantitative in nature. Core (or costean, channel, etc.) photography. The total length and percentage of the relevant intersections logged.	Much of the drill core has been oriented prior to the core being logged. Drilling data and geological logging was electronically captured and uploaded in to the site Acquire® geology SQL database. This has been exported to an Access database which has been converted to Surpac format for modelling. The entire length of the drillholes have been logged geologically and
	entered into the digital database.
Sub-sampling techniques and sample preparation	All of the deeper drill core used in this estimation use either full and
If core, whether cut or sawn and whether quarter, half or all core taken. If non-core, whether riffled, tube sampled, rotary split, etc. and whether sampled wet or dry.	All of the deeper drill core used in this estimation was either full core or cut using a core saw, with half core used for sampling.
For all sample types, the nature, quality and appropriateness of the sample preparation technique. Quality control procedures adopted for all sub-sampling stages to maximise representivity of samples.	Resource and grade control drilling was crushed to <3 mm and then split to 3 kg lots, then pulverised. This is appropriate given the sample interval and mass.
Measures taken to ensure that the sampling is representative of the in situ material collected, including for instance results for field duplicate/second-half sampling. Whether sample sizes are appropriate to the grain size of the material being sampled.	

JORC Code explanation	Commentary
Quality of assay data and laboratory tests	
The nature, quality and appropriateness of the assaying and laboratory procedures used and whether the technique is considered partial or total. For geophysical tools, spectrometers, handheld XRF instruments, etc., the parameters used in determining the analysis including instrument make and model, reading times, calibrations factors applied and their derivation, etc. Nature of quality control procedures adopted (e.g. standards, blanks, duplicates, external laboratory checks) and whether acceptable levels of accuracy (i.e. lack of bias) and precision have been established.	 All assaying since March 2004 has been carried out by Kalgoorlie Assay Laboratories (Kalassay, now Bureau Veritas) using ICP-OES on a 4 acid digest using standard laboratory practices. Both independent and laboratory internal QAQC were used. Site specific standards were derived from two RC drillholes specifically designed for the purpose and prepared by ORE Pty Ltd in Melbourne. Analysis for these standards was for Ni, As, Fe and Mg. The following QA/QC measures were adopted during the sampling and assaying of underground diamond drill core and include: Blank inserted in 1:25 samples Certified standards inserted in 1:25 samples Sizing analysis of 1:20 samples Duplicate analysis of quarter core for 1:25 holes Analysis of laboratory QAQC. Repeat analysis completed by laboratory on 5% of samples Monthly reporting of QAQC Six monthly temporal and spatial analysis of the erroneou standards and blanks. The quality of the data received from the laboratory appears to be good, with no major issues being highlighted. Standard samples have a well-defined margin of error suitable for the deposit.
	No external laboratory checks were conducted on the drill samples.
Verification of sampling and assaying	6
The verification of significant intersections by either independent or alternative company personnel. The use of twinned holes. Documentation of primary data, data entry procedures, data verification, data storage (physical and electronic) protocols. Discuss any adjustment to assay data.	Logging and assay data is electronically captured and up loaded in to the site Acquire [®] geology SQL database which was handed over to Poseidon following the sale transaction. This has been exported to an Access database which has been converted to Surpac format for modelling.
Location of data points	¢
Accuracy and quality of surveys used to locate drillholes (collar and down-hole surveys), trenches, mine workings and other locations used in Mineral Resource estimation. Specification of the grid system used. Quality and adequacy of topographic control.	 All collar surveys were completed to an accuracy of ±10 mm and recorded by the underground surveyor. A local grid based on seven known AMG_84 references was created. The Department of Land Information (formerly the Department of Land Administration) benchmark UO51 on the Yarri Road opposite 14 Mile Dam was used to tie the survey control stations to the Australian Height Datum (AHD). A height datum of AHD + 1000 m was adopted for the Black Swan project. A local mine grid was established and used throughout the operation Poseidon has also converted surveys to the current MGA_94 grid format. All Silver Swan diamond drillholes have been routinely surveyed downhole. All underground diamond drillholes have been survey instruments or Defendence.
Data spacing and distribution	Reflex Gyro instruments.
Data spacing and distribution Data spacing for reporting of Exploration Results.	Underground drilling used a maximum spacing of 10 m x 10 m for
Whether the data spacing and distribution is sufficient to establish the degree of geological and grade continuity appropriate for the Mineral Resource and Ore Reserve estimation procedure(s) and classifications applied. Whether sample compositing has been applied.	Indicated category resources and approximately 10m x 20m and 20 r x 40m for Inferred resources. Sample data was composited to 1 m.
Orientation of data in relation to geological structure	<u>I</u>
Whether the orientation of sampling achieves unbiased sampling of possible structures and the extent to which this is known, considering the deposit type. If the relationship between the drilling orientation and the orientation of key mineralised structures is considered to have introduced a sampling bias, this should be assessed and reported if material.	Drillhole orientation was dominantly between 20°-60° to geological continuity as the mineralisation is drilled form underground workings in the footwall of the deposit which dips 80° to grid east. The angle contensection is factored into the resource shape interpretations and i well understood as it is verified by mining and reconciliation of the ore zones to a depth of 1300m below surface. The sampling and interpretations meets the requirements of the resource estimation.

JORC Code explanation	Commentary
Sample security	
The measures taken to ensure sample security.	There are no documented details available regarding sample security As the mine is not precious metals and the drilling consists of visually observable massive nickel sulphide mineralisation, security is not considered to have been compromised.
Audits or reviews	
The results of any audits or reviews of sampling techniques and data.	Examination of duplicate, blank and standard data does not highlight any material bias or systematic error. The drillhole intersections correlate well with the block model results.

Section 2 Reporting of Exploration Results

(Criteria listed in the preceding section also apply to this section.)

Section 2: Reporting of Exploration Results			
Mineral Tenement and Land Tenure Status			
Type, reference name/number, location and ownership including agreements or material issues with third parties such as joint ventures, partnerships, overriding royalties, native title interests, historical sites, wilderness or national park and environmental settings.	Silver Swan underground mine is located in the Kalgoorlie District within M27/200. Silver Swan mine is part of the Black Swan Operation which is located 42.5km NE of Kalgoorlie. M27/200 is registered to MPI Nickel PTY Ltd which is a 100% subsidiary of OJSC MMC Norilsk Nickel. Following the purchase of the assets from Norilsk, the tenement is currently in the process of being transferred to Poseidon Nickel Limited.		
The security of the tenure held at the time of reporting along with any known impediments to obtaining a licence to operate in the area.	All operating licences are in place and are currently being renewed and transferred to Poseidon Nickel.		
	Historical royalties of 3% NSR exist over the minerals produced.		
Exploration Done by Other Parties			
Acknowledgment and appraisal of exploration by other parties.	The Silver Swan Mine was discovered by MPI Mines Ltd, then was acquired by LionOre in 2004. Much of the exploration drilling and development was completed by these 2 companies. In turn LionOre was taken over by Norilsk in 2007 and continued mining and developing the underground mine at Silver Swan. Poseidon Nickel purchased the operation from Norilsk in late 2014.		
Geology			
Deposit type, geological setting and style of mineralisation.	The Silver Swan deposit is a Kambalda style komatiite hosted nickel deposit.		
Drillhole Information			
	Refer to body of text above		
Data Aggregation Methods			
Aggregation of grades utilised length weighting of assay results			
Relationship Between Mineralisation Widths and Intercept Leng	ths		
	True widths have been stated with intercept lengths		
Diagrams			
	Refer to body of text above		
Balance Reporting			
	All relevant information has been reorted		
Other Substantive Exploration Data			
	Refer to body of text above		
Further work			
	Poseidon expects to undertake further resource definition and grade control drilling at Silver Swan to convert Inferred resources to Indicated resources.		

Section 3 Estimation and Reporting of Mineral Resources

(Criteria listed in section 1, and where relevant in section 2, also apply to this section.)

JORC Code explanation	Commentary
Database integrity	
Measures taken to ensure that data has not been corrupted by, for example, transcription or keying errors, between its initial collection and its use for Mineral Resource estimation purposes.	Logging and assay data has been electronically captured and uploaded in to the site Acquire [®] geology SQL database. Data was exported to csv and imported into Datamine Studio 3 for the resource estimation.
Data validation procedures used.	The database has been previously reviewed by Golder Associates and was found to be in excellent condition. It is very clean and contains few errors, but does not

JORC Code explanation	Commentary
	contain sample and assay quality control information. Both Golder & Poseidon have conducted visual validation checks on the drillhole data, with holes not relevant to the estimation (above the 10100mRL) removed from the dataset.
Site visits	
Comment on any site visits undertaken by the Competent Person and the outcome of those visits. If no site visits have been undertaken indicate why this is the case.	Mr Neil Hutchison, the General Manger-Geology and Competent Person for Poseidon, has visited the Black Swan site and Silver Swan underground mine on numerous occasions within the last 18 months. Underground inspections of access and ore development drives relevant to this resource estimate have been verified by Mr Hutchison on several visits. Black Swan has a long history of exploration and has been an operating mine, with both open pit and underground mining operations taking place.
Geological interpretation	
Confidence in (or conversely, the uncertainty of) the geological interpretation of the mineral deposit. Nature of the data used and of any assumptions made. The effect, if any, of alternative interpretations on Mineral Resource estimation. The use of geology in guiding and controlling Mineral Resource estimation. The factors affecting continuity both of grade and geology.	The geological interpretation is validated by drill and mining activity, as well as face mapping by the previous owners. Estimation has been restricted to lithologies controlling and surrounding mineralisation. The geological domaining is based on 3D wireframes created from sectional interpretation in Surpac. A grade threshold of between 1.2 and 1.4% Ni was used to model the mineralisation. Grade proximal to these wireframes has been modelled using a 1 m dilution skin model which is unclassified and not reported. A total of 14 mineralised domains were interpreted and include the Goose, Fledgling-Canard, Peking Duck and Tundra-Mute ore bodies. The interpretation for this Mineral Resource estimate relies solely upon data from drilling below the 10250mRL, and not on mapping or face sampling. The Tundra-Mute has previously been modelled as two individual ore bodies, plunging at opposite directions. Re-evaluation of the drill information and geology, including the addition of assay information acquired through reconnaissance of data collection in progress at the time of the mine being put under care and maintenance (circa 2008).
Dimensions	
length (along strike or otherwise), plan width, and depth below surface to the upper and lower limits of the Mineral Resource.	approximately 375 m striking grid north-south and has been defined to a down dip length of 1550 m plunging towards the east. Individual sulphide lenses are typically 3-5 m in thickness. Drilling has intercepted Ni mineralisation down to a depth of 1600 m below surface and is still open down plunge.
Estimation and modelling techniques	
The nature and appropriateness of the estimation technique(s) applied and key assumptions, including treatment of extreme grade values, domaining, interpolation parameters and maximum distance of extrapolation from data points. If a computer assisted estimation method was chosen include a description of computer software and parameters used. The availability of check estimates, previous estimates and/or mine production records and whether the Mineral Resource estimate takes appropriate account of such data. The assumptions made regarding recovery of by-products. Estimation of deleterious elements or other non-grade variables of economic significance (e.g. sulphur for acid mine drainage characterisation). In the case of block model interpolation, the block size in relation to the average sample spacing and the search employed. Any assumptions about correlation between variables. Description of how the geological interpretation was used to control the resource estimates. Discussion of basis for using or not using grade cutting or capping. The process of validation, the checking process used, the comparison of model data to drillhole data, and use of reconciliation data if available.	Mineralisation within the 14 modelled domains was selected and composited to 1 m composites using s best fit approach. Top cuts were applied to Ni (21%), As (25,000), Co (5,000 ppm) and Cu (20,000 ppm) after population disintegration analysis and consideration of the domain statistics. Traditional variograms were used to model the variography of all grade variables with the exception of copper where a normal scores transformation was used. Variogram analysis was completed in Supervisor using the combined 1 m composited data due to the small domain populations. Variogram ranges for each variable ranged from 15 to 79 in the Major direction, 18 to 47 in the Semi- Major direction and 4 to 10 in the Minor direction. The nugget values were derived from the downhole variograms and were generally low (<5%), with the exception of As and Co, which were 35%. As expected, the variogram orientations approximated the orientation of the mineralisation (~NNE strike, E 70° dip). A 3D block model was generated in Datamine Studio 3 using a block size of 2 m (X) by 5 m (Y) by 10 m (Z). The variable sub-block size was set to 0.25 m (X) by 0. m (Y) by 0.5 m (Z). This degree of sub-blocking is used because of the narrow an variable shoot geometry. Prior to estimation the block model was coded using domain wireframes (ore, dilution and waste domains). Mined out volumes and resource categories were also coded into the block model post estimation. Ordinary Kriging was used to estimate block grades for the following variables; N (%),As (ppm), Co (ppm), Cu (ppm), Fe (%), MgO (%) and S (%). Three estimation passes were used for each domain and hard estimation boundaries were used. Search parameters based on the results of the nickel variogram analysis and kriging neighbourhood analaysis (KNA) were used. The orientations of search ellipses were set to mirror the orientation of each orebody lens. The first search pass was 25m E by 25 m N by 4 m RL using a minimum of 10 samples and a maximum of 24. The second pass was multiplied by a factor o

JORC Code explanation	Commentary
	A dilution skin model estimating Ni and As only was created by expanding the mineralised wireframe by 1 m. Drillholes were selected and composited as being outside the main ore zone, and within the 1 m dilution skin. A hard estimation boundary between the mineralisation and the dilution skin was used. Three estimation passes were used. The first search was restricted to 15m by 15m by 2m, the second to 22.5m by 22.5m by 3m and the final search was expanded to 75m by 75m by 10 m to estimate any remaining blocks. All searches used a minimum of 6 and a maximum of 24 samples.
Moisture	•
Whether the tonnages are estimated on a dry basis or with natural moisture, and the method of determination of the moisture content.	Density measurements were performed using the immersion technique. The density was calculated as a wet density. The core from underground is fresh, dense and non-porous therefore moisture content is not considered to be an issue.
Cut-off parameters	
The basis of the adopted cut-off grade(s) or quality parameters applied.	The resource model is constrained by assumptions about economic cut-off grades. The Mineral Resource was modelled using a 1.2-1.4% Ni wireframe threshold and reported using a cut-off grade of 4.5% Ni which was applied on a block by block basis.
Mining factors or assumptions	
Assumptions made regarding possible mining methods, minimum mining dimensions and internal (or, if applicable, external) mining dilution. It is always necessary as part of the process of determining reasonable prospects for eventual economic extraction to consider potential mining methods, but the assumptions made regarding mining methods and parameters when estimating Mineral Resources may not always be rigorous. Where this is the case, this should be reported with an explanation of the basis of the mining assumptions made.	 The following assumptions have been factored regarding possible mining methods; A mining dilution of 25% has been applied to stopes. 50% dilution has been applied to the 3.5m x 3.5m development ore drives. Single boom jumbos are used for development ore drives. Airleg flatback mining using 2m x 2.5m ore stoping is applied. A mining recovery of 91% ore extraction has been used due to pillars. Stopes are backfilled with development waste.
Metallurgical factors or assumptions	
The basis for assumptions or predictions regarding metallurgical amenability. It is always necessary as part of the process of determining reasonable prospects for eventual economic extraction to consider potential metallurgical methods, but the assumptions regarding metallurgical treatment processes and parameters made when reporting Mineral Resources may not always be rigorous. Where this is the case, this should be reported with an explanation of the basis of the metallurgical assumptions made.	Metallurgical recovery of nickel was assigned based on data calculated by the Black Swan mill whilst mining operations were in progress.
Environmental factors or assumptions	
Assumptions made regarding possible waste and process residue disposal options. It is always necessary as part of the process of determining reasonable prospects for eventual economic extraction to consider the potential environmental impacts of the mining and processing operation. While at this stage the determination of potential environmental impacts, particularly for a greenfields project, may not always be well advanced, the status of early consideration of these potential environmental impacts should be reported. Where these aspects have not been considered this should be reported with an explanation of the environmental assumptions made.	As the project has previously been mined, there are existing waste storage facilities and environmental considerations are not expected to pose any issues to the resumption of mining activity.
Bulk density	
Whether assumed or determined. If assumed, the basis for the assumptions. If determined, the method used, whether wet or dry, the frequency of the measurements, the nature, size and representativeness of the samples. The bulk density for bulk material must have been measured by methods that adequately account for void spaces (vugs, porosity, etc.), moisture and differences between rock and alteration zones within the deposit. Discuss assumptions for bulk density estimates used in the evaluation process of the different materials.	Bulk density measurements were routinely collected for all underground drill core submitted for analysis. The majority of measurements have been made using the water immersion method where the weight of selected pieces of core is measured in both air and water. All weights were measured using an electronic balance. The bulk density measurements were used to determine a regression calculation that was used with the estimated nickel values to determine the SG. SGs above a value of 5 were top cut.

JORC Code explanation	Commentary
Classification	
The basis for the classification of the Mineral Resources into varying confidence categories. Whether appropriate account has been taken of all relevant factors (i.e. relative confidence in tonnage/grade estimations, reliability of input data, confidence in continuity of geology and match values, quality, quantity and distribution of the data)	Resources were classified in accordance with the Australasian Code for the Reporting of Exploration Results, Mineral Resources and Ore Reserves (JORC Code, 2012 Edition). The classification of Mineral Resources was completed by Optiro and Poseidon based on geological confidence, drillhole spacing, data density and grade
metal values, quality, quantity and distribution of the data). Whether the result appropriately reflects the Competent Person's view of the deposit.	continuity. The Competent Person is satisfied that the result appropriately reflects his view of the deposit.
	Continuous zones meeting the following criteria were used to define the resource class:
	Measured Resource • Measured Mineral Resources consist of the high confidence material which has been grade control drilled (15x15m) and sill development has been completed both above and below.
	No material is categorised as Measured in this resource estimation
	Indicated Resource The Indicated Mineral Resources reflects moderate confidence material with good data despite
	 material with good data density. Consistent strike and dip orientation and geological and grade continuity between drill intercepts.
	 Reflects a nominal drill spacing of less than 25m x 25m resource definition drilling, through to grade control drilling (10 x 15m spacing but not intersected by ore drive development.
	Inferred Resource
	 The Inferred Mineral Resource reflects uncertainty in continuity of the massive sulphides confirmed by drill intersection with poor data density or drilled at a high angle to the mineralisation. Uncertainty in geological and grade continuity between drill intercepts.
Audits or reviews	
The results of any audits or reviews of Mineral Resource estimates.	This Mineral Resource estimate has been compared with previous non-JORC resource estimates completed by Poseidon and Norilsk Nickel Pty Ltd. Previous estimates used an accumulation model estimating Ni x "T", As x "T" and SG x "T" (where "T" is true thickness). Little correlation exists between true thickness an nickel grade at depth and consequently an OK modelling approach was adopted The 2016 model also used a higher nominal grade threshold for interpretation of the mineralisation (1.2-1.4% compared to the previous 0.4%). The Tundra-Mute areas has also been significantly remodelled. The May 2016 is reporting the Mineral Resource is reporting more tonnes at a lower grade, for approximately the same amount of metal. No other audits or reviews have been completed.
Discussion of relative accuracy/confidence	
Where appropriate a statement of the relative accuracy and confidence level in the Mineral Resource estimate using an approach or procedure deemed appropriate by the Competent Person. For example, the application of statistical or	The relative accuracy is reflected in the resource classification discussed above that is in line with industry acceptable standards.
geostatistical procedures to quantify the relative accuracy of the resource within stated confidence limits, or, if such an approach is not deemed appropriate, a qualitative discussion of the factors that could affect the relative accuracy and confidence of the estimate.	This is a Mineral Resource estimate that includes knowledge gained from mining and milling recovery data during production.
The statement should specify whether it relates to global or local estimates, and, if local, state the relevant tonnages, which should be relevant to technical and economic evaluation. Documentation should include assumptions made and the procedures used.	
These statements of relative accuracy and confidence of the estimate should be compared with production data, where available.	

Section 4 Estimation and Reporting of Ore Reserves

JORC Code explanation Commentary

JORC Code explanation	Commentary
Mineral Resource estimate for conversion to Ore Res	erves
Description of the Mineral Resource estimate used as a basis for the conversion to an Ore Reserve. Clear statement as to whether the Mineral Resources are reported additional to, or inclusive of, the Ore Reserves.	The Silver Swan Ni Mineral Resource used as the basis of this Ore Reserve were estimated by Poseidon Nickel Ltd and Optiro Pty Ltd and was announced to market in June 2016. Cu and Co Mineral Resources have been announced to the market concurrently with this Ore Reserve.
Chandra	Mineral Resources are reported inclusive of the Ore Reserves.
Site visits Comment on any site visits undertaken by the Competent Person and the outcome of those visits. If no site visits have been undertaken indicate why this is the case.	The Competent Person (Mr Matthew Keenan) visited the site on 7 th June 2016. The visit included inspection of the Silver Swan underground workings and surface infrastructure.
	The site visits did not give the Competent Person any reason to believe that any portion of the Reserve Estimate will not be mineable.
Study status	
The type and level of study undertaken to enable Mineral Resources to be converted to Ore Reserves. The Code requires that a study to at least Pre-Feasibility Study level has been undertaken to convert Mineral Resources to Ore Reserves. Such studies will have been carried out and will have	A Pre- Feasibility Study has been completed for the Silver Swan material being converted from Mineral Resource to Ore Reserve. Modifying factors accurate to the study level have been applied based on detailed stope design analysis. Modelling indicates that the resulting mine plan is technically achievable and economically viable.
determined a mine plan that is technically achievable and economically viable, and that material Modifying Factors have	
been considered.	
Cut-off parameters The basis of the cut-off grade(s) or quality parameters applied.	Cut-off grade parameters for the underground ore were determined based on the 2017 financial analysis, assuming toll treatment of ore by a third party. The fully costed stoping cut-off grade applied for the Silver Swan underground was 3.0% Ni, and the incremental stoping cut-off grade was 2.1% Ni.
	A nickel price of \$US6.50/lb and a USD:AUD exchange rate of 0.76 was used to determine the cut-off grades.
Mining factors or assumptions	
The method and assumptions used as reported in the Pre- Feasibility or Feasibility Study to convert the Mineral Resource to an Ore Reserve (i.e. either by application of appropriate factors by optimisation or by preliminary or detailed design). The choice, nature and appropriateness of the selected mining method(s) and other mining parameters including associated design issues such as pre-strip, access, etc. The assumptions made regarding geotechnical parameters (e.g.	Detailed mine designs were carried out on the Silver Swan underground, and these were used as the basis of the Reserve estimate. The Silver Swan Ore Reserve is planned to be mined using a bottom-up modified Avoca method with unconsolidated backfill. This mining method is based on detailed dynamic geotechnical modelling. Diesel powered trucks and loaders will be used for materials handling. Diesel-electric jumbo drill rigs will be used for development and ground support installation, and diesel-electric longhole rigs used for production drilling.
pit slopes, stope sizes, etc.), grade control and pre-production drilling. The major assumptions made and Mineral Resource model used for pit and stope optimisation (if appropriate). The mining dilution factors used.	The mining methods chosen are well-known and widely used in the local mining industry and production rates and costing can be predicted with a suitable degree of accuracy. Suitable access is available through the existing workings, which have been kept pumped dry during care and maintenance.
The mining recovery factors used. Any minimum mining widths used.	Re-entry and refurbishment of capital development was costed in the Silver Swan mine plan based on detailed independent expert inspection.
The manner in which Inferred Mineral Resources are utilised in mining studies and the sensitivity of the outcome to their inclusion.	Independent geotechnical consultants MineGeotech Pty Ltd and Beck Engineering Pty Ltd contributed appropriate geotechnical analyses to a suitable level of detail. These form the basis of mine design, ground support and mining method selection for the Reserve estimate.
The infrastructure requirements of the selected mining methods.	Only the Indicated portion of the Mineral Resource was used to estimate the Ore Reserve. All Inferred material has had grade set to waste for the purposes of evaluation. The Ore Reserve is technically and economically viable without the inclusion of Inferred Mineral Resource material.
	Underground stopes were designed inclusive of minimum mining width of 2.5 m plus dilution volumes determined by independent geotechnical analysis and dynamic modelling. Global planned waste dilution is 35%, and unplanned waste dilution is 7%. An extra 2% of waste dilution was applied to allow for overbog of fill. Non-fill dilution was assumed to carry a grade of 0.35% Ni, based on Mineral Resource information provided by POS. Sub-level intervals are 25 m based on geotechnical advice. Maximum stope spans opened prior to filling are 5 m along

JORC Code explanation	Commentary
	strike. A mining recovery of 95% has been applied to all stopes. Ore development had an assumed 100% mining recovery, based on historical experience and industry standards.
	Most of the infrastructure required for the operations is already in place and has been under care and maintenance for approximately 8 years, including a processing plant and associated infrastructure, access roads, offices and ablutions, connections to the Western Power grid, power reticulation, and borefields. Allowance has been made for refurbishment of this infrastructure where required based on quotes provided by reputable independent vendors to an appropriate standard of detail.
Metallurgical factors or assumptions	
The metallurgical process proposed and the appropriateness of that process to the style of mineralisation. Whether the metallurgical process is well-tested technology or novel in nature.	The Silver Swan Reserve estimate has been determined based on a sale of DSO to a customer in China. The payability of the ore has been provided by POS based on discussions with this potential offtake partner.
The nature, amount and representativeness of metallurgical test work undertaken, the nature of the metallurgical domaining applied and the corresponding metallurgical recovery factors applied. Any assumptions or allowances made for deleterious elements. The existence of any bulk sample or pilot scale test work and	The DSO sale is based on payability of 67% of the contained nickel only. Based on information provided by POS, this payability is assumed to cover any contained by-products, metallurgical recovery, and deleterious elements.
the degree to which such samples are considered representative of the orebody as a whole. For minerals that are defined by a specification, has the ore reserve estimation been based on the appropriate mineralogy to meet the specifications?	
Environmental	
The status of studies of potential environmental impacts of the mining and processing operation. Details of waste rock characterisation and the consideration of potential sites, status of design options considered and, where applicable, the status of approvals for process residue storage and waste dumps should be reported.	Geochemical characterisation studies have been conducted that indicate that the rock mass is non-acid forming.
	POS has advised that most required approvals already issued under the <i>Mining Act</i> and <i>Environmental Protection Act</i> from previous operations remain current.
	At this point in time the Competent Person sees no reason permitting will not be granted within a reasonable time frame.
Infrastructure	
The existence of appropriate infrastructure: availability of land for plant development, power, water, transportation (particularly for bulk commodities), labour, accommodation; or the ease with which the infrastructure can be provided, or	The project site is already developed and on care and maintenance. The underground workings are powered and kept dry through the installed pumping system.
accessed.	All required surface infrastructure is already in place and requires only minor refurbishment.
	All required underground infrastructure is in place to commence mining including primary ventilation fans, escapeways, high voltage power reticulation, service water and compressed air. Allowance has been made for refurbishment and recommissioning of this infrastructure based on inspections and detailed quotes.
	As the site is 53 km from Kalgoorlie, a residential workforce will commute to site daily.
	The mine is connected to the Western Power grid through two lines, one feeding the concentrator and one feeding the other surface infrastructure and underground workings. Allowance has been made for additional diesel generated power to supplement this underground feed.
Costs	
The derivation of, or assumptions made, regarding projected capital costs in the study. The methodology used to estimate operating costs. Allowances made for the content of deleterious elements. The source of exchange rates used in the study. Derivation of transportation charges.	The Silver Swan PFS mining costs are based on detailed quotes from suppliers and mining contractors gathered as part of a Request for Quotation process involving three reputable and experienced underground contractor firms. These were also benchmarked against similar operations in the WA Goldfields and historical data from previous operations at Silver Swan.
The basis for forecasting or source of treatment and refining charges, penalties for failure to meet specification, etc. The allowances made for royalties payable, both Government	The USD:AUD exchange rate assumed for the cost modelling was 0.76.

JORC Code explanation	Commentary
and private.	
	Road and sea transport charges for DSO are based on factored quotes provided by POS.
	WA state royalties of 2.5 % and a third-party royalty of 1% have been applied to gross concentrate nickel revenues.
Revenue factors	
The derivation of, or assumptions made regarding revenue factors including head grade, metal or commodity price(s) exchange rates, transportation and treatment charges, penalties, net smelter returns, etc. The derivation of assumptions made of metal or commodity price(s), for the principal metals, minerals and co-products.	Forecasts for head grade delivered to the plant are based on detailed mine plant and mining factors.
	A global payability of 67% contained nickel metal has been applied to the DSO.
	Any by-product credits from contained Cu and co have been assumed to be incorporated into the payability, based on advice from POs following discussions with potential offtake partners.
	A flat USD:AUD exchange rate of 0.76 was used in the financial model.
	A flat nickel price of US\$6.50/lb has been assumed for the financial analysis, based on forecasts provided by POS.
Market assessment	R
The demand, supply and stock situation for the particular commodity, consumption trends and factors likely to affect supply and demand into the future. A customer and competitor analysis along with the identification of likely market windows for the product. Price and volume forecasts and the basis for these forecasts.	POS is currently discussing offtake agreements with several potential offtake partners, including the partner offering the DSO sale option used to determine the Reserve estimate. The volume of concentrate produced by processing the estimated Reserve will be too small to have an impact on the global market of nickel sulphide concentrate.
For industrial minerals the customer specification, testing and acceptance requirements prior to a supply contract.	concentrate.
Economic	
The inputs to the economic analysis to produce the net present value (NPV) in the study, the source and confidence of these economic inputs including estimated inflation, discount rate, etc.	The Silver Swan underground Ore Reserve has been assessed in a detailed financial model.
NPV ranges and sensitivity to variations in the significant assumptions and inputs.	The Reserve plan is economically viable and has a positive NPV at a 10% discoun rate at the stated commodity price and exchange rate.
	Sensitivity analysis shows that the project is most sensitive to commodity price/exchange rate movements. The project is still economically viable at unfavourable commodity price/exchange rate adjustments of 10%.
Social	
The status of agreements with key stakeholders and matters leading to social licence to operate.	A compensation agreement exists between the Black Swan Nickel Operations and Mt Vetters Pastoral Station. This has been updated periodically as the operation has changed. Compensation previously paid under this agreement has been adequate to address all impacts of the project. No further compensation is required under the terms of this agreement. However, previous practice may have resulted in an expectation of additional compensation if significant additional land clearance is proposed. Significant land clearance is not required under the current Reserve estimate plan.
	POS will continue to communicate and negotiate in good faith with key stakeholders
Other	
To the extent relevant, the impact of the following on the project and/or on the estimation and classification of the Ore Reserves:	A formal process to assess and mitigate naturally occurring risks will be undertaken prior to execution. Currently, all naturally occurring risks are assumed to have adequate prospects for control and mitigation.

JORC Code explanation	Commentary
Any identified material naturally occurring risks. The status of material legal agreements and marketing arrangements. The status of governmental agreements and approvals critical to the viability of the project, such as mineral tenement status, and government and statutory approvals. There must be reasonable grounds to expect that all necessary Government approvals will be received within the timeframes anticipated in the Pre-Feasibility or Feasibility study. Highlight and discuss the materiality of any unresolved matter that is dependent on a third party on which extraction of the reserve is contingent.	No marketing agreement has been signed but it is expected that such an agreement is likely to be arrived upon. Interest has been expressed by various potential offtake partners for the concentrate and it was successfully marketed during previous operations. Based on the information provided, the Competent Person sees no reason all required approvals will not be successfully granted within the anticipated timeframe.
Classification	
The basis for the classification of the Ore Reserves into varying confidence categories. Whether the result appropriately reflects the Competent Person's view of the deposit.	The Probable Ore Reserve is based on that portion of the Indicated Mineral Resource within the mine designs that may be economically extracted and includes an allowance for dilution and ore loss.
The proportion of Probable Ore Reserves that have been derived from Measured Mineral Resources (if any).	None of the Probable Ore Reserves have been derived from Measured Mineral Resources.
	The result appropriately reflects the Competent Person's view of the deposit.
Audits or reviews	6.
The results of any audits or reviews of Ore Reserve estimates.	The Ore Reserve estimate, along with the mine design and life of mine plan, has been peer-reviewed by Entech internally.
Discussion of relative accuracy/confidence	
Where appropriate a statement of the relative accuracy and confidence level in the Ore Reserve estimate using an approach or procedure deemed appropriate by the Competent Person. For example, the application of statistical or geostatistical procedures to quantify the relative accuracy of the reserve within stated confidence limits, or, if such an approach is not deemed appropriate, a qualitative discussion of the factors which could affect the relative accuracy and confidence of the estimate. The statement should specify whether it relates to global or local estimates, and, if local, state the relevant tonnages, which should be relevant to technical and economic evaluation. Documentation should include assumptions made and the procedures used. Accuracy and confidence discussions should extend to specific discussions of any applied Modifying Factors that may have a material impact on Ore Reserve viability, or for which there are remaining areas of uncertainty at the current study stage. It is recognised that this may not be possible or appropriate in all circumstances. These statements of relative accuracy and confidence of the estimate should be compared with production data, where available.	 The Silver Swan design, schedule, and financial model on which the Ore Reserve is based has been completed to a Pre- Feasibility study standard, with a corresponding level of confidence. Considerations in favour of a high confidence in the Ore Reserves include: The mining process is well-known, small scale and utilises proven technology The revenue is derived from a simple DSO model which disregards metallurgical factors The project, as previously operated, is fully permitted. Considerations in favour of a lower confidence in Ore Reserves include; Future nickel price and exchange rate forecasts carry an inherent level of risk There is a degree of uncertainty associated with geological estimates. The Reserve classifications reflect the levels of geological confidence in the estimates. There is a degree of uncertainty regarding estimates of impacts of natural phenomena including geotechnical assumptions, hydrological assumptions, and the modifying mining factors, commensurate with the level of study. A binding offtake agreement for the product has not yet been signed. The Ore Reserve is based on a global estimate. Modifying factors have been applied at a local scale. Further, i.e. quantitative, analysis of risk is not warranted or appropriate at the current level of technical and financial study.