

ASX: UVA 28 OCTOBER 2022

# QUARTERLY ACTIVITES & CASH FLOW REPORT SEPT 2022

## **Highlights**

- Maiden Phase 1 diamond core/rotary drill program commenced at East Canyon Project
- 11 holes (~550m) drilled at None Such Prospect with 5 holes intersecting visible uranium and vanadium mineralisation
- Down hole wireline geophysics logged for 10 holes at None Such confirming significant uranium intercepts
- Diamond drill core samples prepared and dispatched to laboratory for geochemical analysis
- Site works and preparation for drilling at Bonanza prospect commenced
- Local US based drilling, exploration and project generation team engaged
- Management site visit to East Canyon, Utah
- Cash balance of \$5.12 million at 30 September 2022

Uvre Limited (**Uvre** or **Company**) (**ASX: UVA**) is pleased to provide a summary of its Quarterly Activities and Cash Flow Report for the quarter ended 30 Sept 2022.

#### **Operational Overview**

#### **East Canyon Project**

The East Canyon Project (100% ownership) is strategically located in south-eastern Utah, USA, which is in close proximity to established mining operations and infrastructure within the extended Uravan Belt, a well-known uranium and vanadium district.

During the quarter the Company began its proposed exploration activities at East Canyon, with the commencement of the maiden Phase 1 drill program.

Drilling commenced on site at East Canyon, beginning at the None Such prospect where the Company is permitted to drill up to 25 holes. 11 holes had been drilled by quarter end.

Five out the eleven holes drilled intersected visible uranium and vanadium mineralisation as logged by the site geologist. Corresponding elevated gamma radiation across the mineralised zones was recorded with a handheld scintillometer, which have now also been supported with pXRF readings indicating uranium and vanadium subsequent to quarter end (refer ASX announcement 13 October 2022). Core samples across the uranium and vanadium mineralised zones have been prepared and dispatched to a laboratory for geochemical analysis to determine the extent of any uranium and vanadium mineralisation.







A newly identified Rare Earth Elements (REE) potential at East Canyon has also been detected via pXRF from core recovered from drilling at None Such subsequent to quarter end.

Significant rare earth elements converted to total rare earth oxide (TREO) readings collected from the pXRF are:

#### ECDD30

- 364ppm TREO at 11.58m
- 204ppm TREO at 21.9m

#### ECDD35

- 313ppm TREO at 30.48m
- 816ppm TREO at 41.15m

#### ECDD36

• 4,274ppm TREO at 32m

#### ECDD41

181ppm TREO at 45.11m

#### ECDD42

- 693ppm TREO at 33.83m
- 225ppm TREO at 42.92m

#### ECDD48 (Non visually mineralised hole)

• 665ppm TREO at 42.92m

pXRF analysis was completed with a Thermo Fisher Scientific Niton XL5 handheld machine, calibrated to industry standards. The XRF analyses represent the nature of mineralisation but does not represent a formal assay and have not been verified by an independent laboratory. Results from pXRF analysis can vary significantly from laboratory assay. Total Rare Earth calculations are based on the sum of Cerium, Lanthanum, Neodymium, Praseodymium, Scandium and Yttrium, the REE which are included in the pXRF analysis suite (whereby Scandium and Yttrium are not technically rare earths but are commonly reported with rare earths due to their common co-occurrence and similarities). Total Rare Earth Oxide calculations are based on the sum of the above mentioned elements after being converted via stoichiometric oxide conversion factors.

During the quarter, downhole wireline geophysical probe data collection was carried out on site by Jet West Geophysical Services LLC on 10 out of the 11 holes drilled at None Such, using recently calibrated gamma ray sonde for measurement of naturally occurring radioactivity (total gamma). According to the probe data, 5 out of the 11 holes drilled at None Such showed significant uranium intercepts.

- 0.91m (3ft) @ 0.058 %eU3O8 from 37.04m in drill hole ECDD35;
- 0.91m @ 0.013 %eU3O8 from 36.26m in drill hole ECDD36;
- 0.91m @ 0.018 %eU3O8 from 34.63m in drill hole ECDD41;
- 1.68m @ 0.053 %eU3O8 from 32.67m in drill hole ECDD42;
- 0.91m @ 0.033 %eU3O8 from 34.62m in drill hole ECDD46;







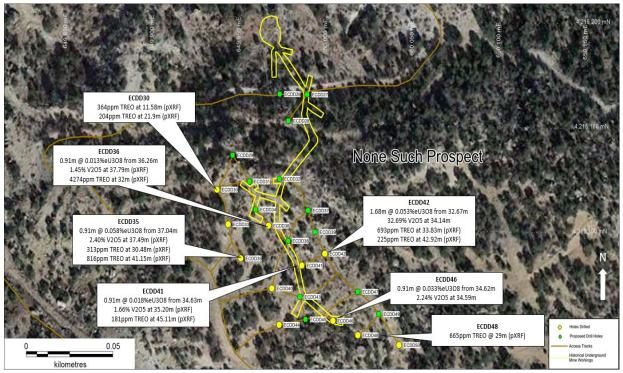


Figure 1: Recent None Such drilling with significant downhole U grades and pXRF V2O5 and TREO results

Site works and preparations for the drilling to commence at the Bonanza prospect took place during the quarter, with drilling beginning at Bonanza subsequent to quarter end. The Company is fully permitted to drill 25 holes at Bonanza, however total number of holes drilled may be based upon results observed and obtained as drilling proceeds. The drill program is targeting shallow mineralisation with average depth of holes ~50m, to follow up previous encouraging exploration work where samples were collected from within and around historical workings at both None such and Bonanza prospects, which assayed as high as  $1.27\%~U_3O_8$  and  $9.21\%~V_2O_5$ .

Subsequent to the ASX listing in June and 100% acquisition of the East Canyon Project, the Company took the opportunity to further compile available data for the Project and complete an initial desktop review, which will assist with the Company's future exploration strategies.

The company engaged with a local Utah based drilling, exploration and project generation team during the quarter who have carried out the works done to date, and who will further assist with on-ground exploration activities and target generation.

Peter Woods (Managing Director) and Charles Nesbitt (Technical Director) travelled to the US in August to conduct an extensive site visit and were accompanied by Cherie Leeden (Technical Advisor) who resides in the US.

As per stated in the prospectus, the Company is reviewing opportunities as they arise in the 'new world minerals' space, being those minerals associated with de-carbonisation and electrification of the global economy.







# **East Canyon Project Summary**

The East Canyon uranium-vanadium project comprises 231 contiguous claims (~4,620 acres/18.7km²) prospective for uranium and vanadium in the Dry Valley/East Canyon mining district of south-eastern Utah, USA (the **Claims**).

The Uravan Mineral Belt and surrounding Salt Wash ore producing districts of the Colorado Plateau, which hosts the Claims, has been an important source of uranium and vanadium in the US for more than 100 years, with historic production of more than 85 million pounds of uranium at an average grade of more than  $0.13\%~U_3O_8$  and more than 440 million pounds of vanadium at an average grade of  $1.25\%~V_2O_5$ .

The district hosts several significant uranium-vanadium operations including dual listed (TSX and NYSE) Energy Fuels Inc.'s La Sal Complex mines and development projects, International Consolidated Uranium's Rim/Columbus and Sage Plains project which was subject to a recent acquisition and strategic alliance with Energy Fuels, and Velvet-Wood, owned by TSX-V-listed company Anfield Resources.

Energy Fuels' White Mesa Mill, the only fully licensed and operating conventional uranium-vanadium mill in the US, is located 50km from the East Canyon Project along major highway 191.

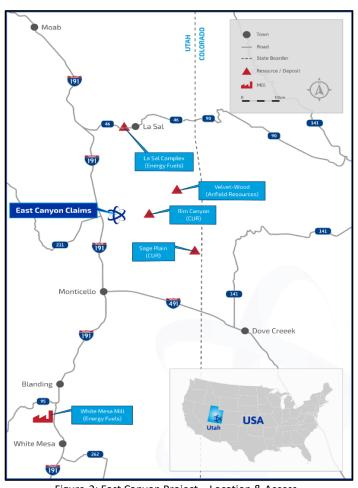


Figure 2: East Canyon Project – Location & Access

Uvre Limited | ACN 650 124 324 | 945 Wellington Street, West Perth WA 6005







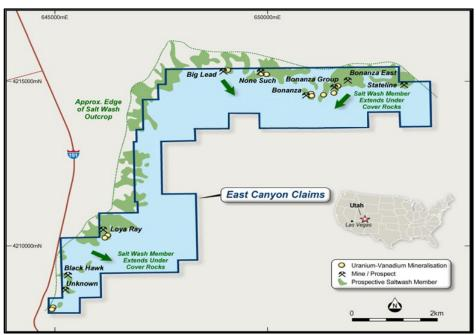


Figure 3: East Canyon Project – Claims

#### **CORPORATE**

Uvre held cash reserves of ~\$5.12M at 30 September 2022.

In accordance with ASX Listing Rule 5.3.2, the Company advise that no Mining Development or Production activities were conducted during the quarter.

# **Related Party Transactions**

In accordance with ASX Listing Rules 4.7C.3 payments to related parties of the entity and their associates outlined in the Company's Appendix 5B for the quarter relate to Directors fees, and professional and consulting fees paid to Grange Consulting for company secretarial and financial management services.







#### **IPO Prospectus - Proposed Use of Funds**

In accordance with ASX Listing Rule 5.4.4, the Company provides the following comparison of its actual expenditure on the individual items in the "use of funds" statement in its IPO Prospectus since the date of its admission to ASX against the estimated expenditure on those items in the "use of funds" statement in the IPO Prospectus and an explanation of any material variances.

The material variances are predominantly due to the Company only recently being admitted to the Official List of ASX.

Item	Proposed Use of Funds <sup>1</sup>	Us	Actual e of Funds	Variance Under /(Over)
Exploration at East Canyon	\$3,500,000	\$	70,222	\$3,429,778
Administration costs & working capital	\$1,822,928	\$	285,828	\$1,537,100
Payment to Red Dirt	\$225,000	\$	225,000	-
Project Evaluation	\$100,000	\$	-	\$100,000
Expenses of the Offer	\$653,072	\$	596,518	\$56,554
Total	\$6,301,000	\$	1,177,568	\$5,123,432

<sup>&</sup>lt;sup>1</sup> Proposed Use of Funds for the first two years following Admission as outlined in the Company's IPO Prospectus dated 12 April 2022.

### **Performance Rights**

A summary of the Performance Rights (allotted prior to the Company's ASX admission) on issue at the end of the quarter is outlined below. No Performance Rights were vested, converted or cancelled during the quarter.

Class	Milestone	Expiry	Number	Vested (Yes/No)
Class A	Each Class A Performance Right will vest and convert (at the election of the holder) into one Share upon a JORC compliant report being published by the Company detailing drill holes which have been drilled by the Company intersecting:	Five (5) years from		
Performance Rights	(A) at least one metre of an ore grade of greater than or equal to 0.2% U <sub>3</sub> O <sub>8</sub> on any of the East Canyon Project claims, or	the date of 1,400,000	No	
	(B) at least two one metres of an ore grade of greater than or equal to $0.1\%~U_3O_8$ on any of the East Canyon Project Claims.	issue.		
Class B Performance Rights	Each Class B Performance Right will vest and convert (at the election of the holder) into one Share upon the Company achieving a 20 Day VWAP of \$0.30.	Five (5) years from the date of issue.	950,000	No
Total			2,350,000	

There are 9,500,000 Options on Issue. No options were converted or cancelled during the quarter.







#### **TENEMENT SCHEDULE**

Uvre tenement/claim holding at September 2022 quarter end is set out below as required by listing rule 5.3.3. All the claims are held by Vanacorp USA LLC (a wholly owned subsidiary company of Uvre Limited) and relate to the East Canyon Project (100% ownership).

company of ovic	company of Ovre Limited) and relate to the East Canyon Project (100% ownership).				
Serial Number	Claim Name	Holder	Uvre Ownership (at end of quarter)	Change in Ownership	
UT101711316	EC-001	Vanacorp USA LLC	100%	Nil	
UT101711317	EC-002	Vanacorp USA LLC	100%	Nil	
UT101711318	EC-003	Vanacorp USA LLC	100%	Nil	
UT101711319	EC-004	Vanacorp USA LLC	100%	Nil	
UT101711320	EC-005	Vanacorp USA LLC	100%	Nil	
UT101711321	EC-006	Vanacorp USA LLC	100%	Nil	
UT101711322	EC-007	Vanacorp USA LLC	100%	Nil	
UT101711323	EC-008	Vanacorp USA LLC	100%	Nil	
UT101711324	EC-009	Vanacorp USA LLC	100%	Nil	
UT101711325	EC-010	Vanacorp USA LLC	100%	Nil	
UT101711326	EC-011	Vanacorp USA LLC	100%	Nil	
UT101712471	EC-012	Vanacorp USA LLC	100%	Nil	
UT101712472	EC-013	Vanacorp USA LLC	100%	Nil	
UT101712473	EC-014	Vanacorp USA LLC	100%	Nil	
UT101712474	EC-015	Vanacorp USA LLC	100%	Nil	
UT101712475	EC-016	Vanacorp USA LLC	100%	Nil	
UT101712476	EC-017	Vanacorp USA LLC	100%	Nil	
UT101712477	EC-018	Vanacorp USA LLC	100%	Nil	
UT101712478	EC-019	Vanacorp USA LLC	100%	Nil	
UT101712479	EC-020	Vanacorp USA LLC	100%	Nil	
UT101712480	EC-021	Vanacorp USA LLC	100%	Nil	
UT101712481	EC-022	Vanacorp USA LLC	100%	Nil	
UT101712482	EC-023	Vanacorp USA LLC	100%	Nil	
UT101712483	EC-024	Vanacorp USA LLC	100%	Nil	
UT101712484	EC-025	Vanacorp USA LLC	100%	Nil	
UT101712485	EC-026	Vanacorp USA LLC	100%	Nil	
UT101712486	EC-027	Vanacorp USA LLC	100%	Nil	
UT101712487	EC-028	Vanacorp USA LLC	100%	Nil	
UT101712488	EC-029	Vanacorp USA LLC	100%	Nil	
UT101712489	EC-030	Vanacorp USA LLC	100%	Nil	
UT101712490	EC-031	Vanacorp USA LLC	100%	Nil	
UT101712491	EC-032	Vanacorp USA LLC	100%	Nil	
UT101713623	EC-033	Vanacorp USA LLC	100%	Nil	
UT101713624	EC-034	Vanacorp USA LLC	100%	Nil	
UT101713625	EC-035	Vanacorp USA LLC	100%	Nil	
UT101713626	EC-036	Vanacorp USA LLC	100%	Nil	
UT101713627	EC-037	Vanacorp USA LLC	100%	Nil	
UT101713628	EC-038	Vanacorp USA LLC	100%	Nil	
UT101713629	EC-039	Vanacorp USA LLC	100%	Nil	
UT101713630	EC-040	Vanacorp USA LLC	100%	Nil	
UT101713631	EC-041	Vanacorp USA LLC	100%	Nil	
UT101713632	EC-042	Vanacorp USA LLC	100%	Nil	
UT101713633	EC-043	Vanacorp USA LLC	100%	Nil	
UT101713634	EC-044	Vanacorp USA LLC	100%	Nil	
UT101713635	EC-045	Vanacorp USA LLC	100%	Nil	







				1
UT101713636 UT101713637	EC-046	Vanacorp USA LLC Vanacorp USA LLC	100% 100%	Nil Nil
	EC-047	Vanacorp USA LLC	100%	
UT101713638	EC-048	·		Nil
UT101713639	EC-049	Vanacorp USA LLC	100%	Nil
UT101713640	EC-050	Vanacorp USA LLC	100%	Nil
UT101713641	EC-051	Vanacorp USA LLC	100%	Nil
UT101713642	EC-052	Vanacorp USA LLC	100%	Nil
UT101713643	EC-053	Vanacorp USA LLC	100%	Nil
UT101714707	EC-054	Vanacorp USA LLC	100%	Nil
UT101714708	EC-055	Vanacorp USA LLC	100%	Nil
UT101714709	EC-056	Vanacorp USA LLC	100%	Nil
UT101714710	EC-057	Vanacorp USA LLC	100%	Nil
UT101714711	EC-058	Vanacorp USA LLC	100%	Nil
UT101714712	EC-059	Vanacorp USA LLC	100%	Nil
UT101714713	EC-060	Vanacorp USA LLC	100%	Nil
UT101714714	EC-061	Vanacorp USA LLC	100%	Nil
UT101714715	EC-061	Vanacorp USA LLC	100%	Nil
UT101714716		Vanacorp USA LLC	100%	Nil
UT101714717	EC-063	Vanacorp USA LLC	100%	Nil
UT101714718	EC-064	Vanacorp USA LLC	100%	Nil
UT101714719	EC-065	Vanacorp USA LLC	100%	Nil
UT101714719	EC-066	Vanacorp USA LLC	100%	Nil
	EC-067	-		
UT101714721	EC-068	Vanacorp USA LLC	100%	Nil
UT101714722	EC-069	Vanacorp USA LLC	100%	Nil
UT101714801	EC-070	Vanacorp USA LLC	100%	Nil
UT101714802	EC-071	Vanacorp USA LLC	100%	Nil
UT101714803	EC-072	Vanacorp USA LLC	100%	Nil
UT101714804	EC-073	Vanacorp USA LLC	100%	Nil
UT101714805	EC-074	Vanacorp USA LLC	100%	Nil
UT101715906	EC-075	Vanacorp USA LLC	100%	Nil
UT101715907	EC-076	Vanacorp USA LLC	100%	Nil
UT101715908	EC-077	Vanacorp USA LLC	100%	Nil
UT101715909	EC-078	Vanacorp USA LLC	100%	Nil
UT101715910	EC-079	Vanacorp USA LLC	100%	Nil
UT101715911	EC-080	Vanacorp USA LLC	100%	Nil
UT101715912	EC-081	Vanacorp USA LLC	100%	Nil
UT101715913	EC-082	Vanacorp USA LLC	100%	Nil
UT101715914	EC-083	Vanacorp USA LLC	100%	Nil
UT101715915	EC-084	Vanacorp USA LLC	100%	Nil
UT101715916	EC-085	Vanacorp USA LLC	100%	Nil
UT101715917	EC-086	Vanacorp USA LLC	100%	Nil
UT101715918	EC-087	Vanacorp USA LLC	100%	Nil
UT101715919	EC-087 EC-088	Vanacorp USA LLC	100%	Nil
UT101715920		Vanacorp USA LLC	100%	Nil
UT101715921	EC-089	Vanacorp USA LLC	100%	Nil
UT101715922	EC-090	Vanacorp USA LLC	100%	Nil
UT101715923	EC-091	Vanacorp USA LLC	100%	Nil
UT101715924	EC-092	Vanacorp USA LLC	100%	Nil
UT101715925	EC-093	Vanacorp USA LLC	100%	Nil
UT101715926	EC-094	Vanacorp USA LLC	100%	Nil
UT101715926 UT101717104	EC-095	Vanacorp USA LLC  Vanacorp USA LLC	100%	Nil
	EC-096	-		
UT101717105	EC-097	Vanacorp USA LLC	100%	Nil
UT101717106	EC-098	Vanacorp USA LLC	100%	Nil
UT101717107	EC-099	Vanacorp USA LLC	100%	Nil







UT101717108		Vanacorp USA LLC	100%	Nil
UT101873470	EC-100	Vanacorp USA LLC	100%	Nil
UT101873470	EC-101	Vanacorp USA LLC	100%	Nil
UT101873471	EC-102	Vanacorp USA LLC	100%	Nil
UT101873473	EC-103	Vanacorp USA LLC	100%	Nil
	EC-104	-		
UT101873474	EC-105	Vanacorp USA LLC	100%	Nil
UT101873475	EC-106	Vanacorp USA LLC	100%	Nil
UT101873476	EC-107	Vanacorp USA LLC	100%	Nil
UT101873477	EC-108	Vanacorp USA LLC	100%	Nil
UT101873478	EC-109	Vanacorp USA LLC	100%	Nil
UT101873479	EC-110	Vanacorp USA LLC	100%	Nil
UT101873480	EC-111	Vanacorp USA LLC	100%	Nil
UT101873481	EC-112	Vanacorp USA LLC	100%	Nil
UT101873482	EC-113	Vanacorp USA LLC	100%	Nil
UT101873483	EC-114	Vanacorp USA LLC	100%	Nil
UT101873484	EC-115	Vanacorp USA LLC	100%	Nil
UT101873485	EC-116	Vanacorp USA LLC	100%	Nil
UT101873486	EC-117	Vanacorp USA LLC	100%	Nil
UT101873487	EC-118	Vanacorp USA LLC	100%	Nil
UT101873488	EC-119	Vanacorp USA LLC	100%	Nil
UT101873489	EC-120	Vanacorp USA LLC	100%	Nil
UT101874343	EC-121	Vanacorp USA LLC	100%	Nil
UT101874344	EC-122	Vanacorp USA LLC	100%	Nil
UT101874345	EC-123	Vanacorp USA LLC	100%	Nil
UT101874346	EC-124	Vanacorp USA LLC	100%	Nil
UT101874347	EC-125	Vanacorp USA LLC	100%	Nil
UT101874348	EC-126	Vanacorp USA LLC	100%	Nil
UT101874349	EC-127	Vanacorp USA LLC	100%	Nil
UT101874350	EC-128	Vanacorp USA LLC	100%	Nil
UT101874351	EC-129	Vanacorp USA LLC	100%	Nil
UT101874352	EC-130	Vanacorp USA LLC	100%	Nil
UT101874353	EC-131	Vanacorp USA LLC	100%	Nil
UT101874354	EC-132	Vanacorp USA LLC	100%	Nil
UT101874355	EC-133	Vanacorp USA LLC	100%	Nil
UT101874356	EC-134	Vanacorp USA LLC	100%	Nil
UT101874357		Vanacorp USA LLC	100%	Nil
UT101874358	EC-135	Vanacorp USA LLC	100%	Nil
UT101874359	EC-136	Vanacorp USA LLC	100%	Nil
UT101874360	EC-137	Vanacorp USA LLC	100%	Nil
UT101874361	EC-138	Vanacorp USA LLC	100%	Nil
UT101874362	EC-139	Vanacorp USA LLC	100%	Nil
UT101874363	EC-140	Vanacorp USA LLC	100%	Nil
UT101875198	EC-141	Vanacorp USA LLC	100%	Nil
UT101875198	EC-142	Vanacorp USA LLC	100%	Nil
UT101875199	EC-143	Vanacorp USA LLC	100%	Nil
UT101875200 UT101875201	EC-144	Vanacorp USA LLC  Vanacorp USA LLC	100%	Nil
	EC-145	-		
UT101875202	EC-146	Vanacorp USA LLC	100%	Nil
UT101875203	EC-147	Vanacorp USA LLC	100%	Nil
UT101875204	EC-148	Vanacorp USA LLC	100%	Nil
UT101875205	EC-149	Vanacorp USA LLC	100%	Nil
UT101875206	EC-150	Vanacorp USA LLC	100%	Nil
UT101875207	EC-151	Vanacorp USA LLC	100%	Nil
UT101875208	EC-152	Vanacorp USA LLC	100%	Nil
UT101875209	EC-153	Vanacorp USA LLC	100%	Nil







UT101875210		Vanacorp USA LLC	100%	Nil
UT101875211	EC-154	Vanacorp USA LLC	100%	Nil
UT101875211	EC-155	Vanacorp USA LLC	100%	Nil
UT101875213	EC-156	Vanacorp USA LLC	100%	Nil
UT101875214	EC-157	Vanacorp USA LLC	100%	Nil
	EC-158	-		
UT101875215	EC-159	Vanacorp USA LLC	100%	Nil
UT101875216	EC-160	Vanacorp USA LLC	100%	Nil
UT101875217	EC-161	Vanacorp USA LLC	100%	Nil
UT101875218	EC-162	Vanacorp USA LLC	100%	Nil
UT101876061	EC-163	Vanacorp USA LLC	100%	Nil
UT101876062	EC-164	Vanacorp USA LLC	100%	Nil
UT101876063	EC-165	Vanacorp USA LLC	100%	Nil
UT101876064	EC-166	Vanacorp USA LLC	100%	Nil
UT101876065	EC-167	Vanacorp USA LLC	100%	Nil
UT101876066	EC-168	Vanacorp USA LLC	100%	Nil
UT101876067	EC-169	Vanacorp USA LLC	100%	Nil
UT101876068	EC-170	Vanacorp USA LLC	100%	Nil
UT101876069	EC-171	Vanacorp USA LLC	100%	Nil
UT101876070	EC-172	Vanacorp USA LLC	100%	Nil
UT101876071	EC-173	Vanacorp USA LLC	100%	Nil
UT101876072	EC-174	Vanacorp USA LLC	100%	Nil
UT101876073	EC-175	Vanacorp USA LLC	100%	Nil
UT101876074	EC-176	Vanacorp USA LLC	100%	Nil
UT101876075	EC-177	Vanacorp USA LLC	100%	Nil
UT101876076	EC-178	Vanacorp USA LLC	100%	Nil
UT101876077	EC-179	Vanacorp USA LLC	100%	Nil
UT101876078	EC-180	Vanacorp USA LLC	100%	Nil
UT101876079	EC-181	Vanacorp USA LLC	100%	Nil
UT101876064	EC-182	Vanacorp USA LLC	100%	Nil
UT101876911	EC-183	Vanacorp USA LLC	100%	Nil
UT101876912	EC-184	Vanacorp USA LLC	100%	Nil
UT101876913	EC-185	Vanacorp USA LLC	100%	Nil
UT101876915	EC-186	Vanacorp USA LLC	100%	Nil
UT101876916	EC-187	Vanacorp USA LLC	100%	Nil
UT101876917	EC-188	Vanacorp USA LLC	100%	Nil
UT101876918	EC-189	Vanacorp USA LLC	100%	Nil
UT101876919	EC-190	Vanacorp USA LLC	100%	Nil
UT101876920		Vanacorp USA LLC	100%	Nil
UT101876921	EC-191 EC-192	Vanacorp USA LLC	100%	Nil
UT101876922		Vanacorp USA LLC	100%	Nil
UT101876923	EC-193	Vanacorp USA LLC	100%	Nil
UT101876924	EC-194	Vanacorp USA LLC	100%	Nil
UT101876925	EC-195	Vanacorp USA LLC	100%	Nil
UT101876926	EC-196	Vanacorp USA LLC	100%	Nil
UT101876927	EC-197	Vanacorp USA LLC	100%	Nil
UT101876928	EC-198	Vanacorp USA LLC	100%	Nil
UT101876929	EC-199	Vanacorp USA LLC	100%	Nil
UT101876929 UT101959454	EC-200	Vanacorp USA LLC	100%	Nil
	EC 201	-		
UT101959455	EC 202	Vanacorp USA LLC	100%	Nil
UT101959456	EC 203	Vanacorp USA LLC	100%	Nil
UT101959457	EC 204	Vanacorp USA LLC	100%	Nil
UT101959458	EC 205	Vanacorp USA LLC	100%	Nil
UT101959459	EC 206	Vanacorp USA LLC	100%	Nil
UT101959460	EC 207	Vanacorp USA LLC	100%	Nil








UT101959461	EC 208	Vanacorp USA LLC	100%	Nil
UT101959462	EC 209	Vanacorp USA LLC	100%	Nil
UT101959463	EC 210	Vanacorp USA LLC	100%	Nil
UT101959822	EC 211	Vanacorp USA LLC	100%	Nil
UT101959823	EC 212	Vanacorp USA LLC	100%	Nil
UT101959824	EC 213	Vanacorp USA LLC	100%	Nil
UT101959825	EC 214	Vanacorp USA LLC	100%	Nil
UT101959826	EC 215	Vanacorp USA LLC	100%	Nil
UT101959827	EC 216	Vanacorp USA LLC	100%	Nil
UT101959828	EC 217	Vanacorp USA LLC	100%	Nil
UT101959829	EC 218	Vanacorp USA LLC	100%	Nil
UT101959830	EC 219	Vanacorp USA LLC	100%	Nil
UT101959831	EC 220	Vanacorp USA LLC	100%	Nil
UT101959832	EC 221	Vanacorp USA LLC	100%	Nil
UT101959833	EC 222	Vanacorp USA LLC	100%	Nil
UT101959834	EC 223	Vanacorp USA LLC	100%	Nil
UT101959835	EC 224	Vanacorp USA LLC	100%	Nil
UT101959836	EC 225	Vanacorp USA LLC	100%	Nil
UT101959837	EC 226	Vanacorp USA LLC	100%	Nil
UT101959838	EC 227	Vanacorp USA LLC	100%	Nil
UT101959839	EC 228	Vanacorp USA LLC	100%	Nil
UT101959840	EC 229	Vanacorp USA LLC	100%	Nil
UT101959841	EC 230	Vanacorp USA LLC	100%	Nil
UT101959842	EC 231	Vanacorp USA LLC	100%	Nil

This announcement has been authorised by the Board of Uvre Limited.

For enquiries contact:

Peter Woods
Managing Director
+61 8 9322 7600
pw@uvrelimited.com

Steven Wood Chairman +61 8 9322 7600 admin@uvrelimited.com







#### **ABOUT UVRE**

Uvre Limited (ASX Code: UVA) is a new critical minerals exploration company based in Perth, Western Australia. Uvre's initial evaluation and exploration focus will be directed at the East Canyon Project which is located in close proximity to established mining operations and infrastructure in south-east Utah, USA. The East Canyon Project is prospective for both uranium and vanadium, two minerals anticipated to play a key role in the generation and storage of low-carbon energy.

Where appropriate, the Company intends to generate, earn into, or acquire new projects with the aim of creating value for Uvre shareholders.

### **Competent Person's Statement**

The information in this report that relates to Exploration Results is based on information compiled by Mr Charles Nesbitt, a Competent Person who is a Member of the Australian Institute of Mining and Metallurgy (AusIMM). Mr Nesbitt has sufficient experience relevant to the style of mineralisation and the type of deposits under consideration and to the activity being undertaken to qualify as a Competent Person as defined in the 2012 Edition of the "Australasian Code for Reporting of Exploration Results, Mineral Resources and Ore Reserves". Mr Nesbitt is the non-executive Technical Director for Uvre Ltd and consents to the inclusion in this report of the matters based on this information in the form and context in which it appears.

Additionally, the information in this report that relates to Exploration Results is extracted from the Company's prospectus dated 12 April 2022 and released to the ASX Market Announcements Platform on 3 June 2022 and ASX announcements made on 27 September 2022 and 13 October 2022 (the Announcements). The Company confirms that it is not aware of any new information or data that materially affects the Exploration Results information included in the Announcements. The Company confirms that the form and context in which the Competent Person's findings are presented have not been materially modified from the Announcements.





# Appendix 5B

# Mining exploration entity or oil and gas exploration entity quarterly cash flow report

# Name of entity

UVRE Limited			
ABN Quarter ended ("current quarter")			
85 650 124 324	30 September 2022		

Con	solidated statement of cash flows	Current quarter \$A'000	Year to date (3 months) \$A'000
1.	Cash flows from operating activities		
1.1	Receipts from customers	-	-
1.2	Payments for		
	(a) exploration & evaluation	-	-
	(b) development	-	-
	(c) production	-	-
	(d) staff costs	-	-
	(e) administration and corporate costs	(216)	(216)
1.3	Dividends received (see note 3)	-	-
1.4	Interest received	6	6
1.5	Interest and other costs of finance paid	-	-
1.6	Income taxes paid	-	-
1.7	Government grants and tax incentives	-	-
1.8	Other (GST/HST)	47	47
1.9	Net cash from / (used in) operating activities	(163)	(163)

2.	Ca	sh flows from investing activities		
2.1	Pa	yments to acquire or for:		
	(a)	entities	-	-
	(b)	tenements	-	-
	(c)	property, plant and equipment	-	-
	(d)	exploration & evaluation	(62)	(62)
	(e)	investments	-	-
	(f)	other non-current assets	-	-

ASX Listing Rules Appendix 5B (17/07/20)

Con	solidated statement of cash flows	Current quarter \$A'000	Year to date (3 months) \$A'000
2.2	Proceeds from the disposal of:		
	(a) entities	-	-
	(b) tenements	-	-
	(c) property, plant and equipment	-	-
	(d) investments	-	-
	(e) other non-current assets	-	-
2.3	Cash flows from loans to other entities	-	-
2.4	Dividends received (see note 3)	-	-
2.5	Other (provide details if material)	-	-
2.6	Net cash from / (used in) investing activities	(62)	(62)

3.	Cash flows from financing activities	-	
3.1	Proceeds from issues of equity securities (excluding convertible debt securities)		
3.2	Proceeds from issue of convertible debt securities	-	
3.3	Proceeds from exercise of options	-	
3.4	Transaction costs related to issues of equity securities or convertible debt securities	-	
3.5	Proceeds from borrowings	-	
3.6	Repayment of borrowings	-	
3.7	Transaction costs related to loans and borrowings	-	
3.8	Dividends paid	-	
3.9	Other (provide details if material)	-	
3.10	Net cash from / (used in) financing activities	-	

4.	Net increase / (decrease) in cash and cash equivalents for the period		
4.1	Cash and cash equivalents at beginning of period	5,346	5,346
4.2	Net cash from / (used in) operating activities (item 1.9 above)	(163)	(163)
4.3	Net cash from / (used in) investing activities (item 2.6 above)	(62)	(62)
4.4	Net cash from / (used in) financing activities (item 3.10 above)	-	-

Con	solidated statement of cash flows	Current quarter \$A'000	Year to date (3 months) \$A'000
4.5	Effect of movement in exchange rates on cash held	-	-
4.6	Cash and cash equivalents at end of period	5,121	5,121

5.	Reconciliation of cash and cash equivalents at the end of the quarter (as shown in the consolidated statement of cash flows) to the related items in the accounts	Current quarter \$A'000	Previous quarter \$A'000
5.1	Bank balances	5,121	5,346
5.2	Call deposits	-	-
5.3	Bank overdrafts	-	-
5.4	Other (provide details)	-	-
5.5	Cash and cash equivalents at end of quarter (should equal item 4.6 above)	5,121	5,346

sociates	\$A'000
gregate amount of payments to related parties and their sociates included in item 1	40
gregate amount of payments to related parties and their sociates included in item 2	22
,	sociates included in item 1 gregate amount of payments to related parties and their

Note: if any amounts are shown explanation for, such payments.

7.	Financing facilities  Note: the term "facility' includes all forms of financing arrangements available to the entity.  Add notes as necessary for an understanding of the sources of finance available to the entity.	Total facility amount at quarter end \$A'000	Amount drawn at quarter end \$A'000
7.1	Loan facilities	N/A	N/A
7.2	Credit standby arrangements	N/A	N/A
7.3	Other (please specify)	N/A	N/A
7.4	Total financing facilities	-	-
7.5	Unused financing facilities available at qu	uarter end	-
7.6 Include in the box below a description of each facility above, including the rate, maturity date and whether it is secured or unsecured. If any additional facilities have been entered into or are proposed to be entered into after quinclude a note providing details of those facilities as well.		itional financing	
	N/A		

8.	Estim	nated cash available for future operating activities	\$A'000
8.1	Net ca	sh from / (used in) operating activities (item 1.9)	(163)
8.2		ents for exploration & evaluation classified as investing es) (item 2.1(d))	(62)
8.3	Total r	relevant outgoings (item 8.1 + item 8.2)	(225)
8.4	Cash a	and cash equivalents at quarter end (item 4.6)	5,121
8.5	Unuse	ed finance facilities available at quarter end (item 7.5)	-
8.6	Total a	available funding (item 8.4 + item 8.5)	5,121
8.7	Estimated quarters of funding available (item 8.6 divided by item 8.3)  Note: if the entity has reported positive relevant outgoings (ie a net cash inflow) in item 8.3, answer item 8.7 as "N/A Otherwise, a figure for the estimated quarters of funding available must be included in item 8.7.		
8.8 If item 8.7 is less than 2 quarters, please provide answers to		8.7 is less than 2 quarters, please provide answers to the follo	
		Does the entity expect that it will continue to have the current cash flows for the time being and, if not, why not?	urrent level of net operating
	N/A		
	8.8.2 Has the entity taken any steps, or does it propose to take any steps, to raise further cash to fund its operations and, if so, what are those steps and how likely does it believe that they will be successful?		
	N/A		

8.8.3	Does the entity expect to be able to continue its operations and to meet its business objectives and, if so, on what basis?
N/A	
Note: w	here item 8.7 is less than 2 quarters, all of questions 8.8.1, 8.8.2 and 8.8.3 above must be answered.

#### **Compliance statement**

- This statement has been prepared in accordance with accounting standards and policies which comply with Listing Rule 19.11A.
- 2 This statement gives a true and fair view of the matters disclosed.

	28 October 2022
Date:	
	The Board
Authorised by:	(Name of body or officer authorising release – see note 4)

#### **Notes**

- This quarterly cash flow report and the accompanying activity report provide a basis for informing the market about the entity's activities for the past quarter, how they have been financed and the effect this has had on its cash position. An entity that wishes to disclose additional information over and above the minimum required under the Listing Rules is encouraged to do so.
- If this quarterly cash flow report has been prepared in accordance with Australian Accounting Standards, the definitions in, and provisions of, AASB 6: Exploration for and Evaluation of Mineral Resources and AASB 107: Statement of Cash Flows apply to this report. If this quarterly cash flow report has been prepared in accordance with other accounting standards agreed by ASX pursuant to Listing Rule 19.11A, the corresponding equivalent standards apply to this report.
- 3. Dividends received may be classified either as cash flows from operating activities or cash flows from investing activities, depending on the accounting policy of the entity.
- 4. If this report has been authorised for release to the market by your board of directors, you can insert here: "By the board". If it has been authorised for release to the market by a committee of your board of directors, you can insert here: "By the [name of board committee e.g. Audit and Risk Committee]". If it has been authorised for release to the market by a disclosure committee, you can insert here: "By the Disclosure Committee".
- 5. If this report has been authorised for release to the market by your board of directors and you wish to hold yourself out as complying with recommendation 4.2 of the ASX Corporate Governance Council's *Corporate Governance Principles and Recommendations*, the board should have received a declaration from its CEO and CFO that, in their opinion, the financial records of the entity have been properly maintained, that this report complies with the appropriate accounting standards and gives a true and fair view of the cash flows of the entity, and that their opinion has been formed on the basis of a sound system of risk management and internal control which is operating effectively.