

INVESTOR UPDATE

JULY 2023



DISCLAIMER

This presentation ("Presentation") has been prepared 88 Energy Limited (the "Company" or "88 Energy") solely for informational meetings relating to it and is being delivered for information purposes only to a limited number of persons. By attending the meeting where this Presentation is made, or by reading the presentation slides, you agree to be bound by the following limitations.

This Presentation is being supplied to you solely for your information. The Presentation does not purport to contain all information that a prospective investor may require. While the information contained herein has been prepared in good faith neither the Company nor its respective shareholders, directors, officers, agents, employees, or advisors give, has given or has authority to give, any representations or warranties (express or implied) as to, or in relation to, the accuracy, reliability or completeness of the information in this Presentation, or any revision thereof, or of any other written or oral information made or to be made available to any interested party or its advisers (all such information is not to be relied upon for any purpose whatsoever. In furnishing this Presentation, neither the Company or its respective shareholders, directors, officers, agents, employees or advisers undertakes or agree to any obligation to provide the recipient with access to any additional information or to update this Presentation or to correct any inaccuracies in, or omissions from, this Presentation which may become apparent.

This Presentation is confidential and is made available strictly on the basis that it will not be photocopied, reproduced, redistributed or disclosed, in whole or in part, to any other person at any time, nor its contents disclosed or used for any purpose, without the prior written consent of the Company.

The information contained in this Presentation should not be assumed to have been updated at any time subsequent to the date shown on the cover hereof. The distribution of this Presentation does not constitute a representation by any person that such information will be updated at any time after the date of this Presentation.

The information contained herein is intended for information purposes only and is neither an offering document nor for public distribution and are not intended to be, nor should they be construed to be, investment advice or a recommendation by 88 Energy or any of its shareholders, directors, officers, agents, employees or advisors. Each party to whom this Presentation is made available must make its own independent assessment of the Company after making such investigations and taking such advice as may be deemed necessary. In particular, any estimates or projections or opinions contained herein necessarily involve significant elements of subjective judgment, analysis and assumption and each recipient should satisfy itself in relation to such matters. No representation or warranty, express or implied, is made as to the fairness, accuracy, completeness or correctness of the information, opinions and conclusions contained in this Presentation. Any recommendations, forecasts, projections or other forward-looking statements regarding the purchase or sale of 88 Energy's securities may change without notice.

All statements contained herein that are not clearly historical in nature are forward-looking. Forward-looking statements may be identified by use of forward-looking words, such as "expects", "estimates", "plans", "assumes", "anticipates", "opinions", "forecasts", "projections", "guidance", "may", "could", "will", "potential", "intend", "should", "predict" (or the negative thereof) or other statements that are not statements of fact. Similarly, forward-looking statements in this Presentation include, but are not limited to, anticipated developments of 88 Energy's drilling projects and the timing thereof, capital investment levels and the allocation thereof, pipeline capacity, government royalty rates, reserve and resources estimates, the level of expenditures for compliance with environmental regulations, site restoration costs including abandonment and reclamation costs, exploration plans, acquisition and disposition plans including farm out plans, net cash flows, geographic expansion and plans for seismic surveys. Drilling wells is speculative, often involving significant costs that may be more than estimated and may not result in any discoveries. In addition, please note that statements relating to "reserves" or "reserves" or

These statements are only predictions. Actual events or results may differ materially. Although 88 Energy believes the expectations reflected in such forward-looking statements are reasonable, it can give no assurance that such expectations will be realized.

These statements are subject to certain risks and uncertainties and may be based on assumptions that could cause actual results to differ materially from those anticipated or implied in the forward-looking statements. New factors emerge from time to time and 88 Energy cannot assess the potential impact of any such factor on its activities or the extent to which any factors, may cause actual future results to differ materially from those contained in any forward-looking statement.

Statements contained in this Presentation regarding past trends or activities should not be taken as a representation that such trends or activities will continue in the future. These forward-looking statements are made as of the date hereof. Each of 88 Energy and its respective shareholders, directors, officers, agents, employees or advisers disclaim any intent or obligation to update publicly any forward-looking statements, whether as a result of new information, future events or results or otherwise, except as required by law or by any appropriate regulatory authority. Nothing in this Presentation or in documents referred to in it should be considered as a profit forecast and 88 Energy's forward-looking statements are expressly qualified in their entirety by this cautionary statement.

Past performance of the Company or its securities cannot be relied on as a guide to future performance. This Presentation does not constitute, or form part of or contain any invitation or offer to any person to underwrite, subscribe for, otherwise acquire, or dispose of any securities in the Company or advise persons to do so in any jurisdiction, nor shall it, or any part of it, form the basis of or be relied on in connection with or act as an inducement to enter into any contract or commitment therefore. This Presentation does not constitute a recommendation regarding the securities of the Company. No reliance may be placed for any purpose whatsoever on the information or opinions contained in this Presentation or its completeness and no liability whatsoever is accepted for any loss howsoever arising from any use of this Presentation or its contents or otherwise in connection therewith. The Company and its respective directors, officers, employees, agents, representatives and/ or advisers shall not be responsible for any costs or expenses incurred by any recipient of this Presentation or investigation of any information contained herein and/ or for any other costs and expenses incurred by such recipient.

The delivery or distribution of this Presentation in or to persons in certain jurisdictions may be restricted by law and persons into whose possession this Presentation comes should inform themselves about, and observe, any such restrictions. Any failure to comply with these restrictions may constitute a violation of the laws of the relevant jurisdiction.

This Presentation is for information purposes only and shall not constitute an offer to buy, sell, issue or acquire, or the solicitation of an offer to buy, sell, issue or acquire, any securities. By attending this Presentation (or by accepting a copy of this Presentation and not immediately returning it), the recipient represents and warrants that it is a person to whom this Presentation may be delivered or distributed without a violation of the laws of any relevant jurisdiction. This Presentation is not to be disclosed to any other person or used for any other purpose and any other person who receives this Presentation should not rely or act upon it.

Pursuant to the requirements of the ASX Listing Rules Chapter 5 and the AIM Rules for Companies, the technical information and resource reporting contained in this Presentation was prepared by, or under the supervision of, Dr Stephen Staley, who is a Non Executive Director of the Company Dr Staley has more than 35 years' experience in the petroleum industry, is a Fellow of the Geological Society of London, and a qualified Geologist Geophysicions who has sufficient experience that is relevant to the style and nature of the oil prospects under consideration and to the activities discussed in this document Dr Staley has reviewed the information and supporting documentation referred to in this Presentation and considers the prospective resource estimates to be fairly represented and consents to its release in the form and context in which it appears His academic qualifications and industry memberships appear on the Company's website and both comply with the criteria for " under clause 3 1 of the Valmin Code 2015 Terminology and standards adopted by the Society of Petroleum Engineers "Petroleum Resources Management System" have been applied in producing this document.

88E confirms that it is not aware of any new information or data that materially affects the information included in the previous market announcement and, in the case of estimates of prospective resources or reserves, that all material assumptions and technical parameters underpinning the estimates in the previous market announcement continue to apply and have not materially changed.

RESOURCES AND RESERVES ESTIMATES & DISCLOSURES

PROJECT PHOENIX

Pre-drilling net entitlement to 88E. Refer to the ASX release dated 23 August 2022 for full details
with respect to the Prospective Resource estimate, associated risking and Cautionary Statement
below.

NET ENTITLEMENT PROSPECTIVE RESOURCE (MMBO, UNRISKED)

	Low (1U)	Best (2U)	High (3U)	Mean
TOTAL MEAN PROSPECTIVE RESOURCE	167	621	1,576	647 ¹

PROJECT PEREGRINE

Harrier Deep

Prospects Total

PROSPECTIVE RESOURCE (MMBO, UNRISKED)³

Nanushuk - N12

Nanushuk - N06

Torok - T03

3. Please refer to the ASX release dated 31 July 2023 for full details with respect to the Prospective Resource estimate, associated risking and Cautionary Statement below.

High Best Low (1U) **Prospects** Mean Formation (2U) (3U) Nanushuk - N20 19.0 76.0 295.5 131.6 Merlin Prospective Area 25.2 84.4 271.7 127.9 Nanushuk - N14S 52.5 257.2 1,267.1 554.7 Nanushuk - N15 Nanushuk - N14N 35.3 140.1 531.8 238.2 Harrier 245.5 Nanushuk - N13 40.4 146.3 555.1

Cautionary Statement: The estimated quantities of petroleum that may be potentially recovered by the application of a future development project relate to undiscovered accumulations. These estimates have both an associated risk of discovery and a risk of development. Further exploration, appraisal and evaluation are required to determine the existence of a significant quantity of potentially movable hydrocarbons.

33.8

204.6

288.9

7.6

32.7

61.0

140.6

1,107.1

1,345.3

2,423

62.5

473.7

588.9

PROJECT ICEWINE WEST

2. Net Entitlement to 88E. Refer to the ASX release dated 10 November 2020 for full details with respect to the Prospective Resource estimate, associated risking and Cautionary Statement below.

NET ENTITLEMENT PROSPECTIVE RESOURCE (MMBO, UNRISKED)

Prospects	Formation	Low (1U)	Best (2U)	High (3U)	Mean
Lima Complex	Seabee	134	613	1756	889
Stellar Fan 1-6	Torok	49	155	452	222

TOTAL MEAN PROSPECTIVE RESOURCE

1,1112

UMIAT OIL FIELD

- 4. Refer to ASX Announcement on 11 January 2021 for further detail in relation to pricing assumptions and ASX Reserves and Resources Reporting Notes.
- 5. Note Cautionary Statement below.
- 6. No 1P reserves net estimated currently as there is no plan of development in place that includes all of the necessary approvals required to enter into production.
- 7. This information was prepared and first disclosed under the SPE-PRMS 2007. It has not been updated since to comply with the SPE-PRMS 2018 on the basis that the information has not materially changed since it was last reported.

GROSS RESERVES (Barrels of oil; '000) 4,7 NET RESERVES (Barrels of oil; '000) 4,7 1P6 2P 3P 1P6 2P 3P 123,692 57,156 94,007 43,439

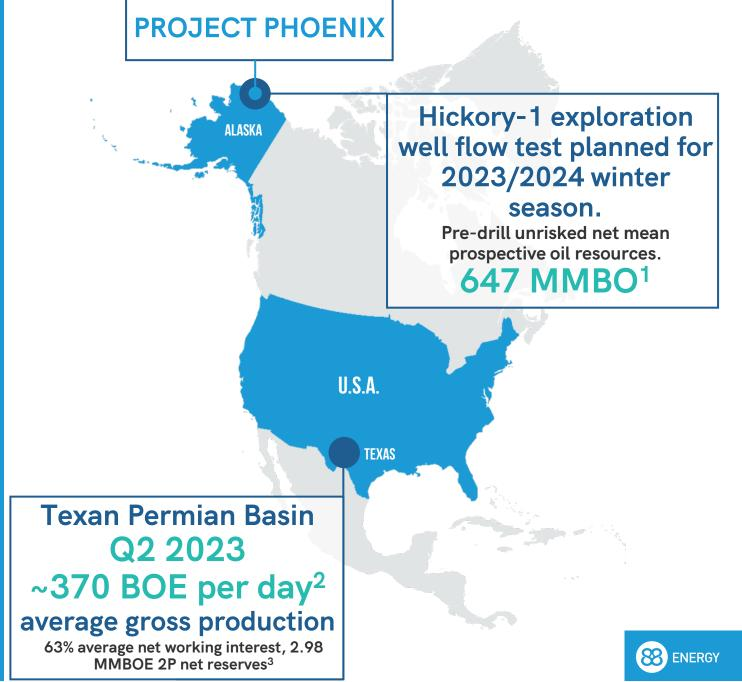
PROJECT LONGHORN

- 8. Refer to 31 December 2022 Annual Report for latest reserves and ASX announcement 21 February 2022 announcing the acquisition of Project Longhorn assets and initial reserves estimates and assumptions.
- 9. Refer to ASX announcement 3 July 2023 announcing the acquisition of additional Texas oil and gas production assets

	GROSS R	ESERVES (MMBOE)	NET RES	ERVES (MN	MBOE)
	1P	2P	3P	1P ⁶	2P	3P
Bighorn Phase 18	2.54	3.08	3.95	1.52	1.84	2.36
Bighorn Phase 29	2.25	2.74	3.37	0.97	1.14	1.35

HIGH IMPACT **ALASKAN APPRAISAL PROGRAM SUPPORTED BY** CONVENTIONAL **TEXAN PRODUCTION ASSETS**

- 1. Please refer to the ASX release dated 23 August 2022 for full details with respect to the Prospective Resource estimate, associated risking and Cautionary Statement on page 3.
- 2. Average gross BOE / day reported by Operator Lonestar I, LLC in Q2 2023 (~70% oil)
- 3. Please refer to the ASX release dated 3 July 2023 for full details with respect to the initial reserves estimates for Bighorn Phase 2 at 1 June 2023 and Bighorn Phase 1 reserves on 31 December 2022 Annual Report. Refer also to Cautionary Statement on page 3.



88 ENERGY | PREMIUM EXPLORATION & DEVELOPMENT EXPOSURE


High impact Alaskan exploration & appraisal supported by conventional Texan production



HIGH IMPACT ALASKAN ACREAGE POSITION



INFRASTRUCTURE-LED APPRAISAL PROGRAM





CONTIGUOUS TO MULTI-BILLION
BARREL OIL RESOURCE



PRODUCTION CASHFLOWS
SUPPORT FUTURE ACTIVITIES



ACTIVE ASSESSMENT OF NEW VENTURE OPPOURTUNITIES

CORPORATE SNAPSHOT

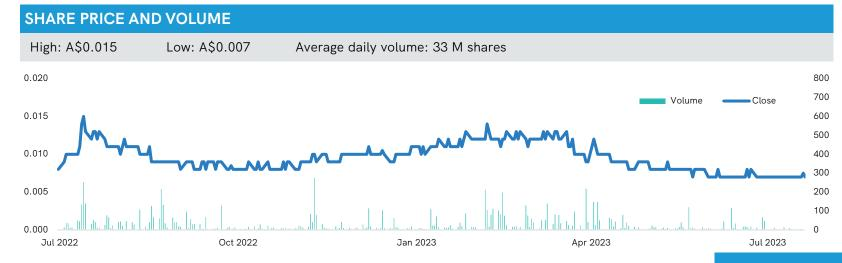
ASX:88E | AIM:88E | OTC:EEENF

CAPITAL STRUCTURE	
Share price ¹	A\$0.007
Shares on issue ²	20,108M
Cash ³	A\$7.4M
Debt ³	NIL
Options and performance rights ²	531M
Market capitalisation (undiluted) ²	A\$151M

PROJECTS							
Name	Working Interest	Net size (acre)					
NORTH SLOPE, ALASI	ΚA						
Phoenix	~75%	~62K					
Icewine West	~75%	~122K					
Leonis	100%	~25k					
Peregrine	100%	~126K					
PERMIAN BASIN, TEXAS							
Longhorn	~62%	~1.4k					

PLANNED ACTIVITY 2HY 2023

- Project Phoenix:
 - Finalise evaluation of all data obtained from the Hickory-1 exploration well
 - Finalise planning, permitting and design for Hickory-1 flow test planned for the 2023/24 winter season
 - Finalise prospective resource update for Project Phoenix post the drilling of Hickory-1
 - Continue discussions with JV Partner to potentially acquire additional working interest in Project Phoenix
- Project Leonis: Progress studies ahead of planned farm-out in 2024, targeting a new well in 2024/2025
- Project Longhorn: Complete drilling of 2 new production wells in newly acquired acreage
- Ongoing assessments of new venture opportunities





^{1.} At 30 July 2023 2. At 30 July 2023

^{3.} Cash position shown reflects 30 June 2023 cash balance (unaudited)

EXTENSIVE ALASKAN ACREAGE POSITION

Premium quality oil exploration assets

PROJECT PHOENIX

Operator, ~75% working interest and ~62K net acres

PROJECT ICEWINE WEST

Operator, ~75% working interest and ~122K net acres

PROJECT LEONIS

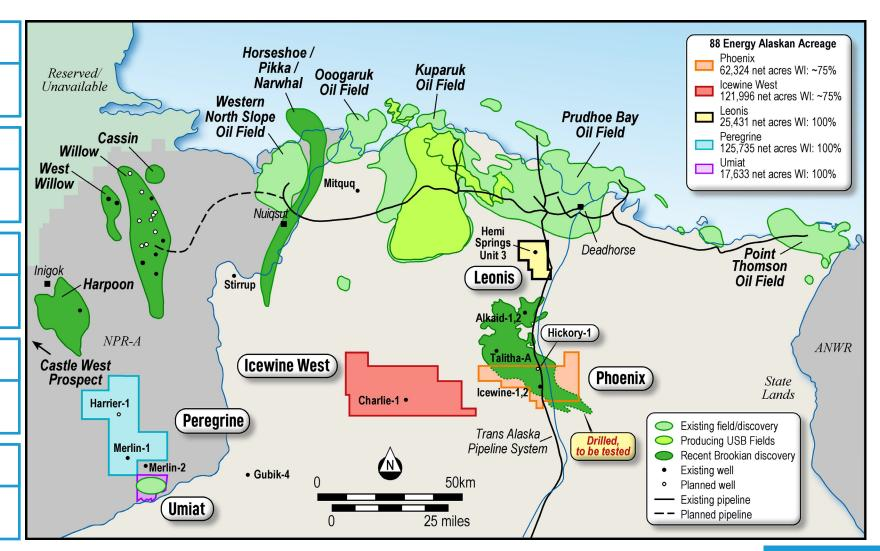
Operator, 100% working interest and ~25K net acres

P PROJECT PEREGRINE

Operator, 100% working interest and ~126K net acres

UMIAT OIL FIELD

Operator, 100% working interest and ~18K net acres



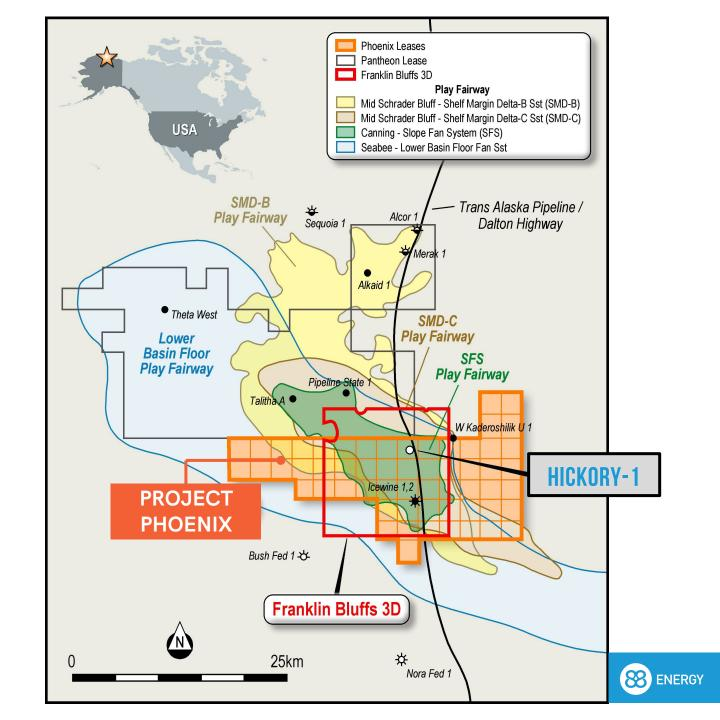


PROJECT PHOENIX



HICKORY-1 SUMMARY

- I. PETROPHYSICAL INTERPRETATION CONFIRMED PRESENCE OF MULTIPLE HYDROCARBON BEARING PAY ZONES ACROSS ALL PRE-DRILL TARGETS, IN ADDITION TO IDENTIFICATION OF THE NEW UPPER SFS RESERVOIR.
- II. ESTIMATED NET PAY CALCULATED FROM WIRELINE DATA OF OVER 400 FEET ACROSS ALL PAY ZONES (GROSS PAY ESTIMATED TO BE OVER 2,000 FEET).
- III. AVERAGE TOTAL POROSITY ACROSS ALL PAY ZONES OF 9-12%, INCLUDING KEY ZONES IDENTIFIED FOR POTENTIAL TESTING IN THE UPPER AND LOWER SFS WITH BETWEEN 11-16% TOTAL POROSITY.
- IV. PRE-DRILL EXPECTATIONS MET OR EXCEEDED ON RESERVOIR QUALITY (HIGHER THAN EXPECTED POROSITY IN SFS AND BFF) AND THICKNESS (HIGHER TOTAL GROSS RESERVOIR, TOTAL NET RESERVOIR AND TOTAL NET PAY).



HICKORY-1 MULTIPLE ZONES OF INTEREST TESTED

Multiple hydrocarbon bearing pay zones identified across all pre-drill targets and the new Upper SFS

PF UNRISKED NET ENTITLEM	RE-DRILL MENT TO 88E2			URCES (MMSTB) ^{3,4}	РО	ST-DRILL INITIA HICKO		IONS
Prospects (Probabilistic)	Best (2U) ⁵	COS ¹	AVO anomaly	Oil recovery from offset wells	Shows ⁶	Estimated Gross / Net Pay	Porosity Range (Average / High)	Sample image of florescence in cuttings
Shelf Margin Delta (SMD A, B & C)	140	81%	Strong	Talitha A		~540ft / ~95ft	~10.5% / ~12%	
Upper Slope Fan System (Upper SFS)	New reservoir – to be assessed	-	Moderate	Not previously intersected	/	~360ft / ~80ft	~10.5% / ~16%	
Lower Slope Fan System (SFS)	84	50%	Subtle	Alkaid-1 and Talitha A		~380ft / ~120ft	~10.5% / ~14%	
Basin Floor Fan (BFF)	341	50%	Not detected	Theta West	~	~325ft / ~160ft	~9.5% / ~12%	
Kuparuk (KUP)	56	72%	Subtle	Talitha A		To be drilled and tes	ted at a future date ⁷	

^{1.} COS represents the geological chance of success as assessed by 88 Energy and reviewed and endorsed by Lee Keeling & Associates, Inc (LKA).

^{2. 88} Energy net resources have been calculated using a 75.227% working interest and a 16.5% royalty.

^{3.} Prospects are subject to a phase risk (oil vs gas). Chance of oil has been assessed as 100% for all targets except for the Kuparuk Formation which has been assessed as 70%. Phase risk not applied to the unrisked numbers.

^{4.} The Prospective Resources have not been adjusted for the chance of development. Quantifying the chance of development (COD) requires consideration of both economic and other contingencies, such as legal, regulatory, market access, political, social license, internal and external approvals and commitment to project finance and development timing. As many of these factors are outside the knowledge of LKA they must be used with caution.

^{5.} Refer to slide 3 and the ASX release dated 23 August 2022 for full details with respect to the pre-drill Prospective Resource estimate, associated risking and the Cautionary Statement on page 3

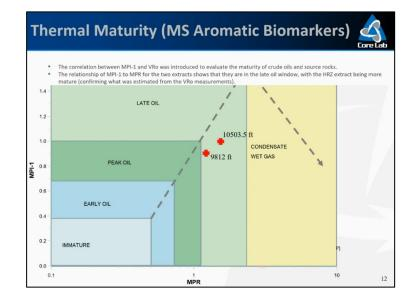
^{6.} Shows constituted by elevated mud gas readings and/or fluorescence / cut.

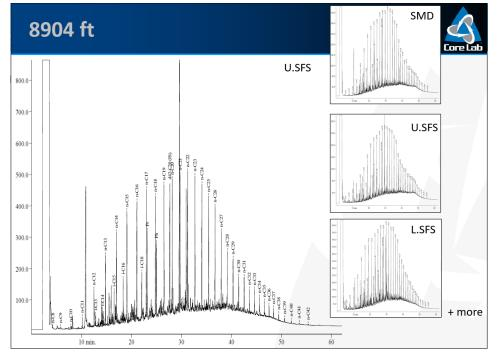
^{7.} Due to the encouraging results to date in the primary and secondary targets, the Company made the technical decision to TD prior to intersecting the tertiary Kuparuk. The Hickory-1 well will be suspended such that the KUP target can still be drilled and flow tested from the well bore following the flow testing of the upper zones.

HICKORY-1 POST WELL TESTING UPDATE

Post well analysis and testing ongoing with positive outcomes to date

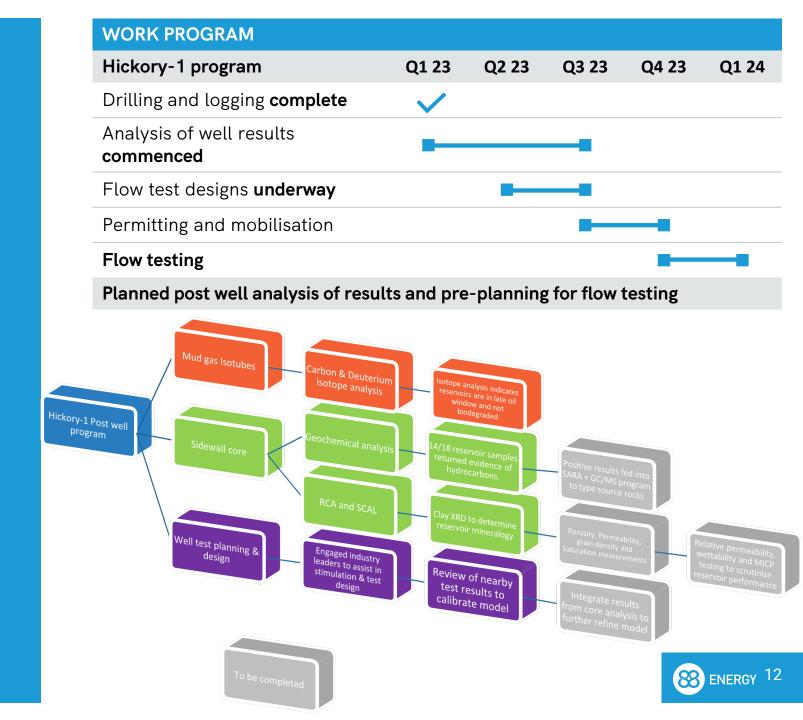
- 14/18 sidewall core extracts revealed evidence of hydrocarbons in High Resolution Gas Chromatographs
- Further geochemical testing will help to reveal which source rocks are contributing to each reservoir
- Reservoirs appear free of biogenic mixing, indicating there has been no biodegradation
- Good agreement of source rock thermal maturity between Isotube results, sidewall core data and internal basin/geological model
- General trend of increasing thermal maturity with depth in Hickory-1 reservoirs
- Mud gas concentrations collected in Isotubes whilst drilling "indicative of strong HC shows"
- Smoothness of mud gas "Wetness" log supportive of single-phase reservoir fluid





HIGH IMPACT FLOW **TESTING OF MULTIPLE ZONES IN THE HICKORY-1 WELL** SCHEDULED FOR Q1'24





HICKORY-1 RESULTS COMPARE FAVOURABLY WITH ANALOGUE FIELD

Initial pre-drill expectations met or exceeded with post well analysis underway

- The producing Codell¹ field is a strong developed analogue delivering robust economics with lower permeability and reservoir thickness
- With thicker reservoir sections and potentially higher permeability, Phoenix has strong potential to deliver higher IP30's, lower decline rates and significantly higher ultimate recoveries
- IP30 >1,000 BOPD and EUR >0.5 MMBO often being achieved at Codell when modern completion and optimal well orientations are utilized

RESERVIOR PROPERTIES

TO BE CONFIRMED IN POST WELL TESTING
WITH INDICATIVE FLOW TEST COSTING OF
US\$ 13M TO US\$ 15M GROSS

	Unit	CODELL SANDSTONE DJ BASIN	PROJECT PHOENIX NORTH SLOPE
Reservoir Properties			
Self-Sourced		No	No/Minor
Permeability	mD	0.004 - 0.1	0.02 - 0.5
Reservoir		Sandstone	Sandstone
Naturally Fractured		No	No
Gross Thickness	ft	30 - 100	1,000-2,000
Net Thickness	ft	20 - 45	> 500
Porosity	%	8 - 16	7 - 14
Water Saturation	%	30 - 50	25 - 50
Average Well Performance			
Initial Production Rate (Horizontal well IP30)	BOPD	500 - 1000	Target 750- 1,500
Expected Ultimate Recovery	ММВО	0.3 - 0.6	Target 1 - 2
Initial Decline Rate	%/year	60 - 75%	Target 40 - 60%
Horizontal to Vertical Well IP30 ratio		7 - 14	Target 6 - 12

PHASED, SCALABLE DEVELOPMENT APPROACH

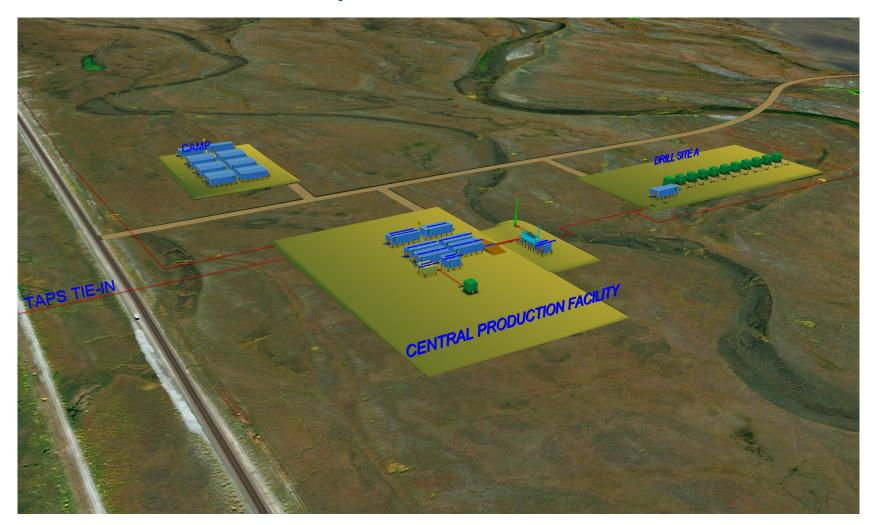
Positive exploration drilling and flow test results to expedite extended horizontal well test

PHASED FUTURE **DEVELOPMENT STRATEGY TO MINIMISE UPFRONT INVESTMENT HURDLES**

MULTIPLE CONCEPTUAL DEVELOPMENT SCENARIOS GENERATED TO INFORM FUTURE TEST WORK

STRATEGICALLY LOCATED;

- NEAR DEADHORSE NORTH **SLOPE SERVICES HUB**
- ADJACENT TO DALTON HIGHWAY AND TAPS
- IMMEDIATE EXPORT ROUTE **EXPEDITING FUTURE DEVELOPMENT,** MINIMISING COSTS & ENVIRONMENTAL **IMPACT**

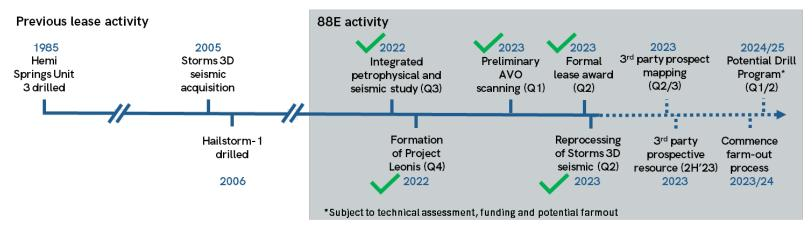


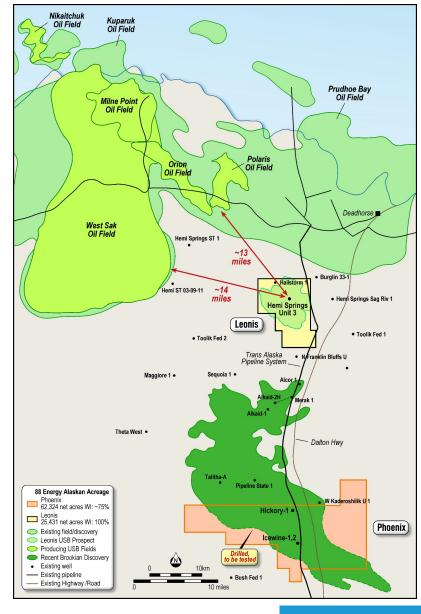
EXTENSIVE ALASKAN EXPLORATION & APPRAISAL ACREAGE

PROJECT LEONIS STRATEGIC NEW ACREAGE

Project Leonis | 100% WI

- In November 2022, 88E was declared the highest bidder for 10 leases covering ~25k contiguous acres immediately south of Prudhoe Bay, with formal award in April 2023.
- Preliminary interpretation of modern Storms 3D seismic identified that the Upper Schrader Bluff (USB) reservoir penetrated by Hemi Springs Unit 3 is isolated from other wells in the vicinity
- The USB reservoir is a producing unit to the North (including the West Sak and Polaris fields, amongst others)
- Hemi Springs 3 reported "oil over shakers" at multiple depths; it was later abandoned when deeper primary targets were not correspondent with oil shows
- 88E's active preliminary data examination has calculated over 200 ft of net pay in the USB reservoir using modern log analysis techniques¹

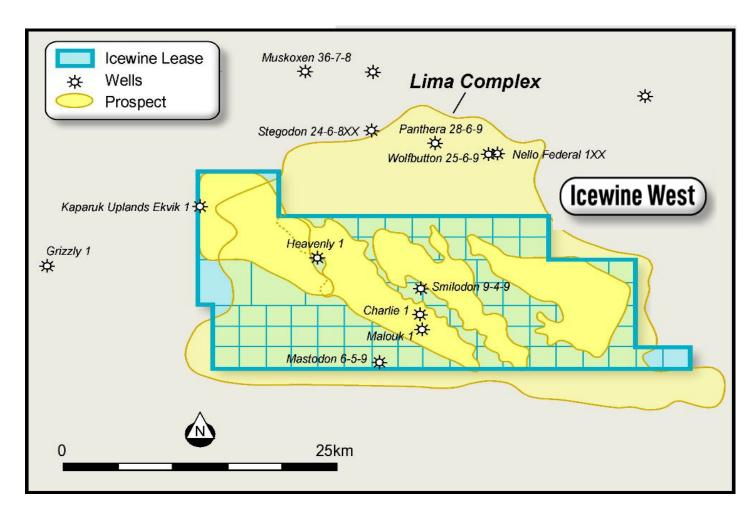




ALASKAN STATE LANDS EXPLORATION ACREAGE

Project Icewine West | Operator, ~75% WI

- Charlie-1 discovery well drilled in 2020 recovered hydrocarbons during wireline operations with an API gravity between high-40 to low-50 (Torok formation)
- Targeting a follow-up appraisal well in future years post any successful flow test in Project Phoenix
- Lima Complex Prospect, Seabee Formation, is the same play type (but slightly older) and expected oil type as the Basin Floor Fan in Project Phoenix



ALASKAN NPRA (FEDERAL) EXPLORATION ACREAGE

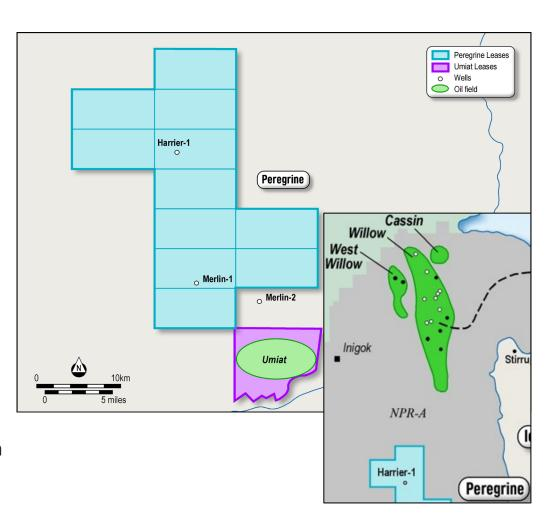
Project Peregrine and Umiat Oil Field | Operator, 100% WI

Project Peregrine

- Large project area of ~126k acres in a proven petroleum province
- Resources are split across 3 prospects: Merlin (Nanushuk Topset),
 Harrier (Nanushuk Topsets) and Harrier Deep (Torok Bottomsets)
- Multiple untested independent drill-ready targets and acreage focus on Harrier prospect (N14 and N15 targets) and the N14 south reservoir target, supported by recent independent basin modelling results
- Biden Administration recently approved Conoco's Willow development estimated to produce 180,000BOPD, located north of Harrier prospect.
- Anticipated exploration activity North (Conoco's Harpoon prospect
 25 miles SW of Willow) and West (Armstrong's Castle West) may provide an opportunity for future cost sharing arrangements

Umiat Oil Field

- Historic flow testing demonstrated a sustained rate of 200BOPD with no water (with a maximum rate of 800BOPD)
- Continued Studies of historical development plans identify potential development optimization and CAPEX development savings
- Investigation of new lightweight low-cost rig for future appraisal well

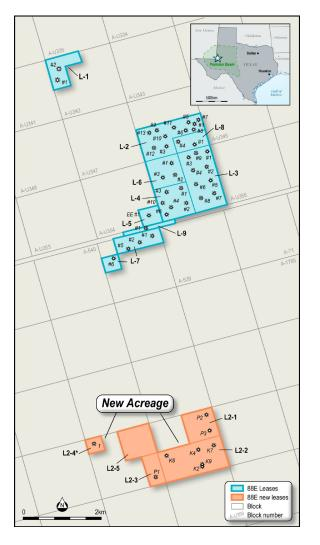




PROJECT LONGHORN

Solid cash flows from increased production support high impact exploration

- Circa 62% average net working interest in onshore established production assets located in the Permian Basin, Texas. Net 2.98 MMBOE 2P independently certified reserves^{1,2,3}
- 40 Producing wells (8 within newly acquired acreage)
- 2023 Production:
 - Average Q2 2023 production of ~370 BOE/day gross (~70% oil)⁴
 - 2023 expected production of ~145MBOE gross (70% oil)⁴
- Solid net 88E cash flows expected in 2023 allow for coverage of Alaskan acreage position (US\$2.7M/pa lease payments) as well as study costs to advance exploration efforts⁴
- JV agreed to two newly identified workovers to be completed in Q3 with a 3rd contingent on success⁵
- JV acquired additional acreage on 1 July 2023 proximate to Project Longhorn². Two new production wells are planned for Q4 expected to deliver initial production rates of ~160-200 BOE/day gross².
- Project Longhorn development opportunities: Four work-overs and at least fourteen new drill targets remain on the acreage⁵



^{1.} Refer to Cautionary Statement on slide 3.

^{2.} Refer to ASX announcement on 3 July 2023 for full details with respect to the initial reserves estimates for Phase 2 reserves as part of purchase transaction

^{3.} Please refer to the ASX release dated 21 February 2022 for full details with respect to the initial reserves estimates and updated reserves estimates in the 31 December 2022 Annual Report

^{4.} Based on Operator reports and internal forecast

^{5.} Subject to AFE and JV approvals.

CONTACTS



COMPANY:

Managing Director:

Ashley Gilbert

Registered Office:

Ground Floor, 516 Hay St, Subjaco WA 6008

Postal Address:

PO Box 352, Subiaco WA 6904

Telephone: +61 8 9485 0990 Facsimile: +61 8 9321 8990

SHARE REGISTRY:

ASX: Computershare

Investor Services Pty Ltd

ASX: 88E

AIM: Computershare

Investor Services Pty Ltd

AIM: 88E

BROKERS:

Australia

Euroz Hartleys Ltd As Corporate Advisor: Mr Dale Bryan +61 8 9268 2829

United Kingdom

Cenkos Securities Plc As Nominated Adviser and Broker:

Mr Neil McDonald +44 (0)131 220 9771 Mr Derrick Lee +44 (0)131 220 9100

Investor Relations

Fivemark Partners

Mr Michael Vaughan: +61 422 602 720

Finlay Thomson: +44 (0) 7976 248471

WEBSITE:

www.88energy.com

