ASX ANNOUNCEMENT

2025 GLOBAL METALS & MINING CONFERENCE PRESENTATION





Arafura Rare Earths Limited (ASX: ARU) (Arafura or the Company) is pleased to attach a copy of the presentation delivered at the 2025 Global Metals & Mining Conference in Henderson, Nevada by Chief Financial Officer Peter Sherrington.

-ENDS-

Further Information:

Investors Lewis Lowe Financial Controller +61 416 827 569 llowe@arultd.com

Authorised by: Lewis Lowe and Matthew Foy Joint Company Secretary

Media

Luke Forrestal **GRA Partners** +61 411 479 144 luke.forrestal@grapartners.com.au

Disclaimer



This presentation is dated May 2025 and has been prepared by Arafura Rare Earths Limited ("Arafura", "Arafura Rare Earths" or the "Company") and is of a summary form only and therefore contains general background information which may not be complete. It should be read in conjunction with, and full review made of Arafura Rare Earths' most recent financial report and other periodic disclosures and releases lodged with the Australian Securities Exchange (ASX) and available at www.asx.com.au.

This presentation contains certain statements which may constitute "forward-looking statements." Such statements are only expectations or beliefs and are subject to inherent risks and uncertainties which could cause actual values, results or performance achievements to differ materially from those expressed or implied in this presentation. No representation or warranty, express or implied is made by Arafura Rare Earths that any forward-looking statement contained in this presentation will occur, be achieved or prove to be correct. You are cautioned against relying upon any forward-looking statement.

Content presented in this presentation is provided as at the time of this presentation (unless otherwise stated). Reliance should not be placed on information or opinions contained in this presentation and, subject only to any legal obligation to do so, Arafura Rare Earths accepts no responsibility to update any person regarding any inaccuracy, omission or change in information in this presentation or any other information made available to a person, nor any obligation to furnish the person with any further

information.

This presentation does not constitute an offer of any securities in Arafura Rare Earths, in any jurisdiction, nor an invitation to apply for such securities, in any jurisdiction, and will not form part of any contract for the acquisition of Arafura shares. This presentation is of a general nature and does not take into consideration the investment objectives, financial situation or particular needs of any particular investor and does not provide investment advice or financial product advice. You should obtain professional advice and carry out your own independent investigations and assessment of the information in this presentation (including any assumptions) before acting.

Information in this presentation which is attributed to a third-party source has not been checked or verified by Arafura Rare Earths.

Mineral Resources and Ore Reserves

The information in this presentation that relates to Mineral Resources is extracted from the Company's ASX announcement dated 7 June 2017 (Detailed Resource Assessment Completed) and was completed in accordance with the guidelines of the JORC Code (2012). The information in this presentation that relates to Ore Reserves is extracted from the Company's ASX announcement dated 16 March 2020 (Major Increase in Mine Life for the Nolans Project) and was completed in accordance with the guidelines of the JORC Code (2012). Arafura

Rare Earths confirms that it is not aware of any new information or data that materially affects the information included in the original market announcements and that all material assumptions and technical parameters underpinning the estimates in the original market announcements continue to apply and have not materially changed. Arafura Rare Earths confirms that the form and context in which the Competent Person's findings are presented have not been materially modified from the original market announcements.

Production Targets and Forecast Financial Information

The information in this presentation that relates to production targets is extracted from the Company's ASX announcement dated 11 November 2022 (Nolans Project Update). The Company's mineral resources includes 9% Measured Resources, 54% Indicated Resources and 37% Inferred Resources. The production target is based on 12% Proved Reserves, 62% Probable Reserves and 26% inferred resources as reported in the Company's ASX announcement dated 11 November 2022. There is a low level of geological confidence associated with inferred mineral resources and there is no certainty that further exploration work will result in the determination of indicated mineral resources or that the production target itself will be realised. Arafura confirms that all material assumptions underpinning the production target set out in the Company's ASX announcement dated 11 November 2022 (including any assumptions referred to in the Company's ASX announcement dated 11 November 2022 that were used from the DFS as set out in the Company's ASX announcement dated 7 February 2019 (Nolans Project Definitive Feasibility Study) or from the Updated Mining Study as set out in the Company's ASX announcement dated 16 March 2020 (Major Increase in Mine Life for the Nolans Project)), continue to apply and have not materially changed.

The information in this presentation that relates to forecast financial information (including forecast financial information derived from the production target) is extracted from the Company's ASX presentation dated 23 July 2024 (Arafura achieves major debt funding milestone). Arafura confirms that, all material assumptions underpinning the forecast financial information (and forecast financial information derived from the production target) set out in the announcement released on 23 July 2024 continue to apply and have not materially changed.

Arafura Rare Earths: corporate summary



NdPr is essential for the energy transition and electrification economy more broadly

- Strongest permanent magnet available today
- Extremely low substitution risk



Demand expected to nearly double by 2037, development pipeline is challenging ⁴

Project details

Mine life	+38 years
NdPr oxide	4,440 tpa
SEG / HRE oxide (includes Dy and Tb)	573 ⁵ tpa
Phos acid	144,393 tpa (54% P ₂ O ₅ MGA)



Supply security threat with ~90% of NdPr supplied by China ³



Nolans sits comfortably in **first quartile of cost curve** ⁷



Emerging thematic:

between 2024 and 2035 CAGR for robotics is ~22% 8

Economic returns (US\$m)⁶

Capex (including contingency)	1,226	
	Base case	Incentive
EBITDA pa	460	592
NPV ₈ after tax	1,729	2,549
IRR after tax %	17.2	20.6

- ✓ Fully-permitted¹
- Construction-ready²
- Single-site ore-to-oxide
- Tier 1 location
- Potential for Phase 2 expansion and third-party processing hub





- 1 All Northern Territory Government approvals granted / Awaiting approval of relevant management plans in support of Commonwealth Government approvals already received.
 2 Commencement of construction is subject to finalisation and financial close of debt financing facilities and receipt of equity funding sufficient to proceed to construction.
- 4 Adamsa Intalliganaa "Bara Forth Magnet Market Outlands to 2040" (H2 2024)
- ⁵ In the 2022 Nolans Project Update (Refer to ASX Announcement dated 11 November 2022), SEG was reported as 474 tpa (as that figure did not include the 99 tpa Heavy Rare Earth (HRE) component of the line item). The project details table above now includes the 99 tpa HRE component in relation to SEG
- ^{5, 7} Refer to ASX Announcement dated 23 July 2024
- 8 Adamas Intelligence, "Rare Earth Magnet Market Outlook to 2040" (Q3 2024)

Nolans Project location



Stuart Highway 10km east



Amadeus natural gas pipeline adjacent to site



Water supply 25km southwest



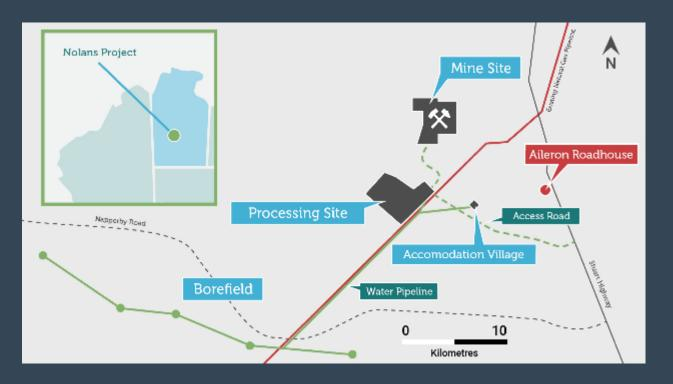
Tailings and waste management at site

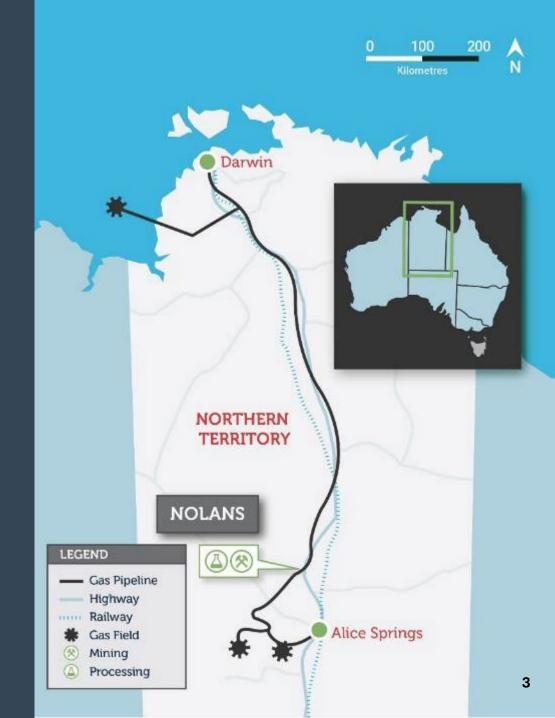


Alice Springs railyard, airport and other services 135km south



Deep water port and associated infrastructure at Darwin





Construction ready

Once financed, we are ready to go



Environmental permits and approvals in place¹



Granted mineral lease / license



Access to existing infrastructure



>US\$40m on site works derisking project schedule



Experienced Board and leadership team supported by KBR and Hatch



Construction to commence when funding complete







Project well defined with >60% process plant engineering, enabling:

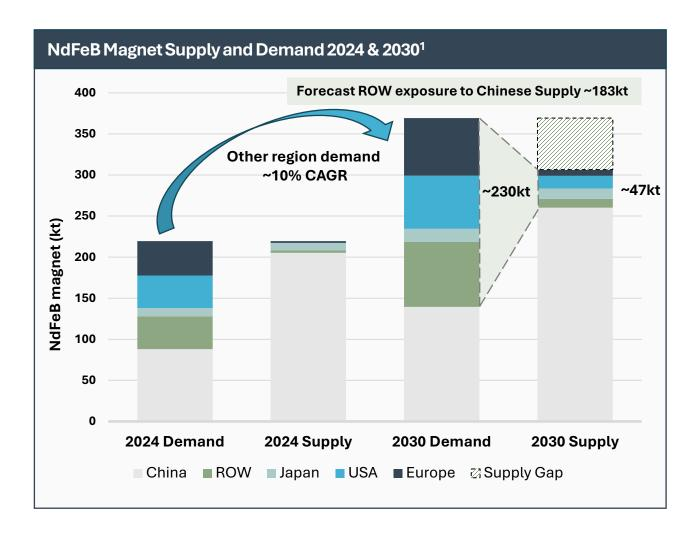
- stable capital forecast
- reduced cash burn rate, sufficient liquidity to CY2026

Precarious reliance on supply of NdFeB magnets from China



ROW's supply chain resilience has been exposed by 2025 trade war.

- In 2024, China produced 94% of the world's NdFeB magnets¹
- Other regions becoming even less self-sufficient demandsupply gap widening from 117kt in 2024 to **183kt in 2030**¹.
- Reliance on continued, steady supply of high-performance magnets from China to support multi trillion-dollar industries
- Example of industry exposure (using EV consumption/value as a proxy for all downstream consumption).
 - $-183kt/3.5kg^2 \times US$47,600^3 = US$2.5 trillion revenue.$
- Even a marginal dislocation has huge ramifications.
- Access to magnet feed oxides is the enabler for Western magnet capacity.



¹ Adamas Intelligence 2040 market outlook. Project Blue RE Market update Q1 2025.

² https://www.magnetapplications.com/blog/neodymium-price-concerns

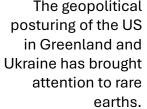
mtps://www.magnetapptications.com/blog/neodymium-price-concerns

Unfolding market dynamics exposing vulnerability of the rare earth magnet value chain



Greenland & Ukraine

The geopolitical



Germany

Germany has amended its constitution constraining debt, Creating a €500 billion fund for investment in defence, infrastructure, climate protection and green transformation of its economy.



European Union

Release of the EU Clean Industrial Deal including initiatives for centralised buying and strategic stockpiling.

Myanmar

Conflict in the Kachin state of Myanmar is significantly impacting the supply of HRE's.



China

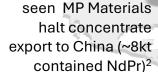
China is imposing export controls on heavy rare earths and high-performance magnets containing Dy and Tb. The automotive sector globally is assessing the impact.

China has proposed regulations that will include imported raw ores and concentrates in their industry production quotas, giving it control over the development pathway for RE projects.



Australia

Australian government to establish A\$1.2bn Critical Minerals Strategic Reserve using national offtake agreements and selective stockpiling



United States

on the import of

magnets - 30%¹

Retaliatory China tariffs of 125% has

The US has imposed

China-specific tariffs

https://www.mining-technology.com/news/mp-material-rare-earth-shipment/

Regions are focusing on critical mineral sourcing initiatives to secure industrial autonomy and long-term prosperity





Implications for rare earths

- China domestic prices fell due to export trade restrictions (counter intuitive)
- End user stockpiles of high-performance magnets expected to fall in coming months
- China's export controls of HRE's has seen the Europe price for Dy and Tb at multiples of 3-4 times the China domestic price¹
- US 30% tariff on the import of magnets from China sets benchmark for price differential
- Proposed stockpiling critical raw materials for national security will drive increased transparency on trade/pricing

The culmination of these market dynamics strengthens the case for establishing an Ex-China pricing mechanism.



Implications for Arafura

Increased demand/access to long-term offtake

- · OEMs now witnessing fragility first hand
- Strategic stockpiling / Centralised buying
- EU CRMA policy <65% sourced from one country

Increased access to cornerstone funding

- Global state-backed financing initiatives, loan guarantees and equity investment funds
- Strategic alliances, Minerals Security Partnership (MSP), MoU's (Australia – EU, Korea, India & US)

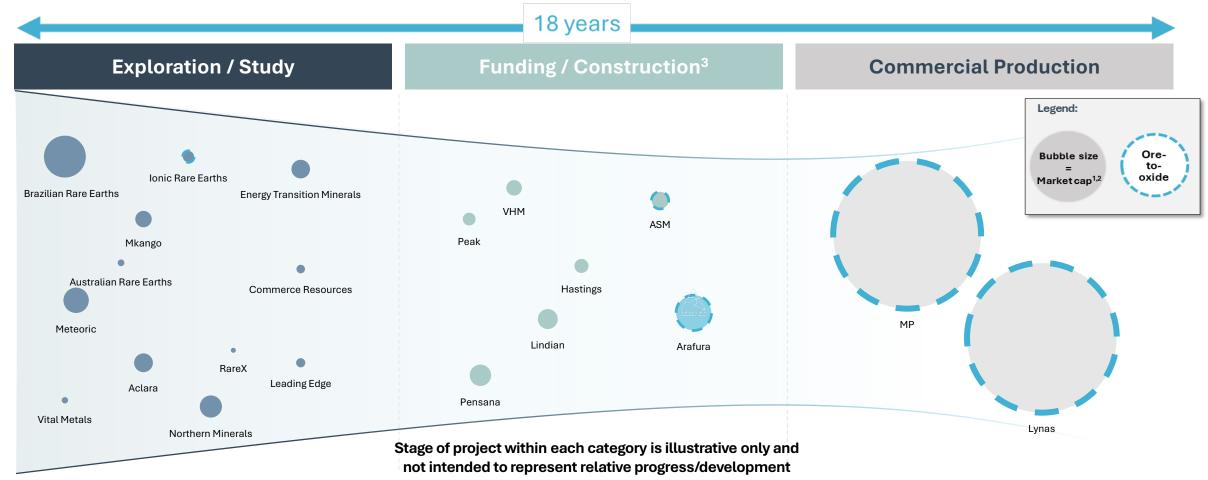
Price differential

• Tariffs to protect and incentivise the onshoring of value chains

Development pipeline challenging



- Arafura's Nolans Project is one of the most advanced among non-producing rare earths companies globally
- Arafura is uniquely positioned to capitalize on forecast long-term supply and demand dynamics



¹ Based on share prices as at 13 February 2025

²There is no guarantee that Arafura's market capitalisation following production will increase, or that its market capitalisation will be similar to MP or Lynas. MP and Lynas are already in production and so are not identical in nature to Arafura

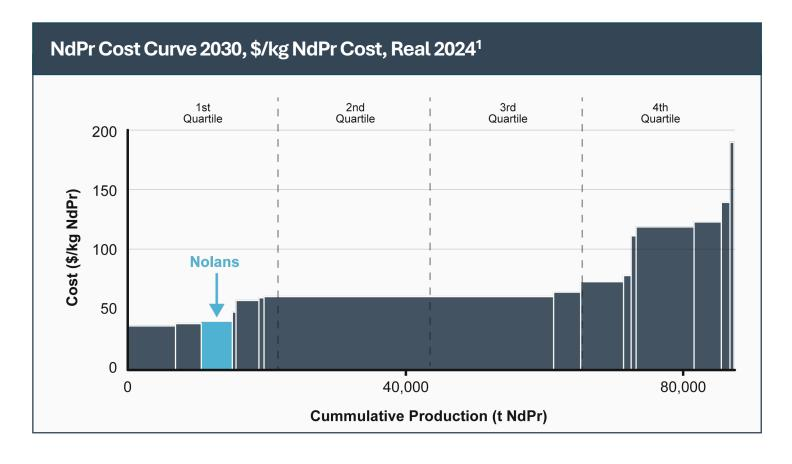
³ Groups sitting in funding/construction phase are subject to funding, offtake activities, completion of construction and development, commissioning and general market conditions

Nolans in first quartile of cost curve



Nolans sits comfortably in the first quartile

- ✓ Nolans to sit in first quartile net of phosphoric acid byproduct credits²
- ✓ China dominates market share
- Significant production today is marginal or loss making hence unsustainable



¹⁰

Robust project economics



Long life, high margin project

- Fall in net operating costs to <US\$30/kg driven by stronger phosphoric acid price outlook
- NdPr price forecast based on average of 4 independent market forecasts (CRU, Project Blue, Argus and Adamas) delivering:
 - Post-tax NPV₈ of **US\$1.7 billion**
 - Post-tax, pre-finance IRR of 17.2%
 - Average annual EBITDA of US\$460m
- Incentive price delivers increase in NPV₈ to US\$2.5bn and IRR to 20.6%
- Excludes any Nolans' expansion potential

		RARE EARTHS LIMITED
Key Project Informatio	n ^{1, 2}	
Mining and Production		
Mine Life (years)	38	
NdPr Oxide (tpa)	4,440	
SEG/HRE Oxide (tpa)	573 ⁴	
Phosphoric Acid (tpa 54% P ₂ O ₅ MGA)	144,393	
Realised Product Pricing	Base (US\$/kg)	Incentive (US\$/kg)
NdPr Oxide price – offtake period ³	104	130
NdPr Oxide price – LOM	133	163
Financial	Base (US\$m)	Incentive (US\$m)
Capital Cost		
Pre-Production Capital	1,044	1,044
Other Pre-Production Costs and Escalation	90	90
Contingency	92	92
Total	1,226	1,226
Revenue		
Rare Earth Sales Revenue (per annum)	610 747	
Phosphoric Acid Sales Revenue (per annum)	79	79
Operating Costs		
Mining Costs (per annum)	(30)	(30)
Processing Costs (per annum)	(139)	(139)
General and Administration Costs (per annum)	(24)	(24)
Product transport, royalties and selling costs (per annum)	(35)	(40)
EBITDA (per annum)	460	592
Post Tax Free Cash Flows (LOM)	10,229	13,480
KPI Analysis	Base	Incentive
Operating Cost US\$/kg NdPr	43.7	43.7
Operating Cost US\$/kg NdPr net of P ₂ O ₅ credit	28.6	28.6
NPV ₈ after tax (US\$m)	1,729	2,549
IRR after tax (%)	17.2%	20.6%

¹ The Project Economics table is based on the assumptions and estimates set out in the Company's ASX presentation dated 23 July 2024 (Arafura achieves major debt funding milestone).

² Numbers may not compute because of rounding. Revenue, costs and EBITDA are calculated as the arithmetic annual average following the anticipated two year ramp up period and excluding the final years of production from low grade stockpiles.

Product prices during the offtake period refer to the first seven years of production when offtake agreements will include discounts and other contract mechanisms put in place to underpin project finance for up to approximately 80% of NdPr oxide production with averages calculated as the weighted average over the specified period.
In the 2022 Nolans Project Update (Refer to ASX Announcement dated 11 November 2022), SEG was reported as 474tpa (as that figure did not include the 99tpa Heavy Rare Earth (HRE) component of the line item). The Project Economics table above now includes the 99tpa HRE component in relation to SEG.

Binding offtake target



Focus on strategic value and equity investment

Targeting NdPr users not aligned with 'Made in China 2025 Strategy'.

Offtake discussions now focused on parties bringing strategic value including equity investment.

Offtake Discussion Group	Location	NdPr Oxide (tpa) ⁽¹⁾	% of Binding Offtake Target (4)
Secured Offtake (Binding Agreement)			
Hyundai & Kia	Korea	1,500	43%
Siemens Gamesa RE	Germany	520	15%
Traxys Europe S.A.	Luxembourg	300	8%
Total		66%	
Offtake Under Discussion (2)			
Contract negotiations	Asia & Europe	1,625	46%
Advanced offtake discussions (3)	Europe & US	2,815	79%
TOTAL		6,760	191%

¹ Product may be supplied as NdPr Oxide or Metal equivalent

²The Company, at this stage, has no certainty as to the timing and likelihood of successfully concluding binding agreements being entered into

³ ASX announcement will be released once the binding offtake agreement has been executed

⁴ Targeting 80% of planned production as binding offtake. Planned Production refers to the average annual production from Nolans, being 4,440tpa (Refer ASX Announcement dated 11 May 2021)

Debt structure - conditionally approved



Conditional credit approvals received for more than US\$1B in debt finance for Nolans

- ECA Direct lend & ECA Covered Tranches
- Cost Overrun Facility and Standby Liquidity Facility
- **Contingent Instrument Facilities**
- Full suite of institutional banking services

















Facilities	Tenor (Years)	Amount (US\$ million)	
Senior Debt Facilities			
Export Finance Australia	15	125	
Northern Australia Infrastructure Facility	15	100 ²	
Export Development Canada	12	290 ³	
KEXIM	10	75	
ECA Covered Tranches			
Euler Hermes	10	110	
KEXIM	10	75	
Total ECA Covered Tranches ³		185	
TOTAL BASE SENIOR DEBT 775		775	
Cost Overrun Facility (COF)	8	80 4	
TOTAL SENIOR DEBT		855 ⁵	
Subordinated Debt			
EFA Standby Liquidity Facility (SLF)	15	200	
TOTAL DEBT		1,055	

¹ All debt facilities remain conditional on final documentation and other conditions precedent customary for secured project financing

² NAIF commitment of A\$150 million converted to US\$ for comparison purposes only at AUD/USD 0.67.

³ US\$10m of EDC funding is included in the COF.

⁴Commercial bank lenders supported by untied loan guarantees from Euler Hermes and KEXIM.

⁵ US\$160m total Cost Overrun funding, 50% debt funded (COF) with the remaining US\$80 million to be funded by equity (together the Cost Overrun Account). COF debt includes A\$ tranche with NAIF commitment up to A\$50 million.

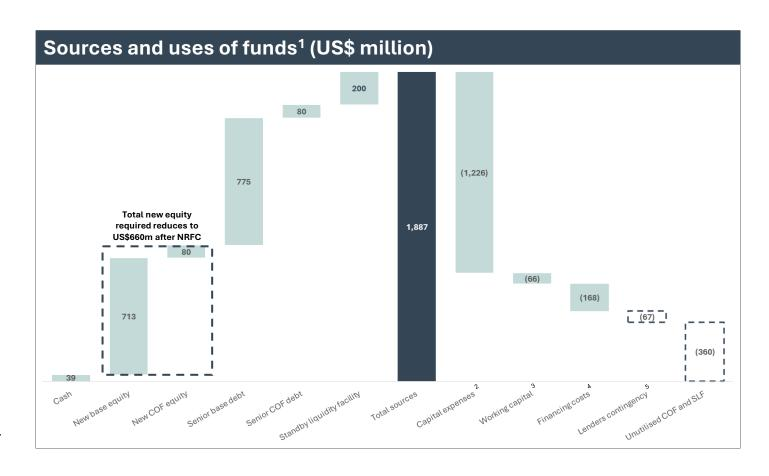
⁶ Excludes Contingent Instrument Facilities to support the provision of bank guarantees.

Sources and uses of funds*



Debt and NRFC funding secured

- Target gearing ~50%
- New equity requirement of US\$793m (including COF)
 - Less NRFC US\$133m (A\$200m)
 - Remaining new equity requirement of US\$660m
- Four layers of redundancy in funding package
 - US\$92m in project contingency (in capital cost)
 - US\$67m lenders contingency⁵
 - Unused COF of US\$160m
 - Unused SLF of US\$200m
- Proposed total funding package to provide ~US\$430m of additional liquidity buffer representing ~30% of total capital costs



^{*}Subject to drawdowns under the debt funding facilities occurring and all funds being raised under the equity component of the funding.

¹ Excludes environmental bonds required by the Northern Territory Government and financial guarantees which are anticipated to be funded by a Contingent Instrument Facility (CIF). ² Includes pre-production capital, project contingency, pre-production costs and escalation.

Net of pre-completion revenue

⁴ Includes interest during construction and ramp-up, debt establishment and commitment fees and equity raising fees.

finctudes independent of the construction and rainp-up, debt establishment and commitment fees and equity raising fees.

Finctudes additional project continency of A\$50m, increase in ramp-up period from 2 years to 3 years, 3-month delay in first production and adjustments to mining and labour costs.

NRFC Investment Overview¹



NRFC partnership:

- √ A\$200m cornerstone investment
- ✓ Convertible note structure
- √ Tenor of 15 years and conversion period of 7 years
- Conversion price at 40% premium to ordinary equity

Jointly delivering on NRFC objectives:



- √ crowding-in private finance
- √ growing industrial capability
- helping industry pursue valueadding opportunities
- √ improving economic diversity



- decarbonisation
- creating secure jobs and a skilled, adaptable workforce
- √ boosting supply chain resilience
- commercialising Australian innovation.

Key Terms	Summary	
NRFC A\$200m Cornerstone Investment		
Face Value	• A\$200m	
Maturity Date	15 years after the issue date	
Conversion Period	From 2 years after the Issue Date to 7 years after the Issue Date	
Coupon (yr 1-7)	 three-month BBSY plus 3.0% per annum Payable in shares or capitalized at Arafura's election 	
Coupon (yr 8-15)	three-month BBSY plus 6.0% per annum	
Conversion Price	40 percent premium to the Reference Price, subject to adjustments	
Conversion Rights	At any time during the Conversion Period in either full or part	
Redemption Rights	After Conversion Period, Arafura may redeem in full or in part (subject to a minimum of A\$20m)	
Security & status	Unsecured. Subordinated to project financing facilities	
Conditions Precedent	Subject to execution of long form documentation, securing all funding, key offtake arrangement and Arafura making FID (amongst others)	

¹ Refer to ASX announcement dated 15 January 2025.

Executing on funding strategy



NRFC announcement to assist crowding in other cornerstone investors

Cornerstone Group Public Market Customer Cornerstone & Other Strategic Substantial holders **Industry Cornerstone** Government seeded funds with • Resources PE, corporates, supply chain diversification mandate 3 Institutional Investors large institutional and family Other customer cornerstones offices Institutional investors **Existing Shareholders** with an energy **Customer/strategic commitment** transition mandate will drive participation of Balance to be raised through financial groups offer to new and existing

Joint Lead Managers



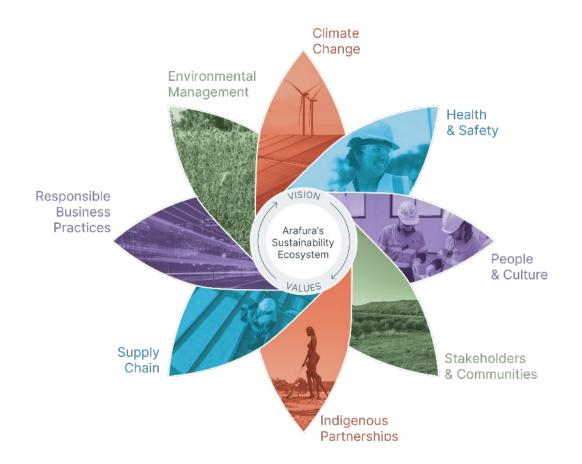


shareholders

ESG – an integrated approach focusing upon what matters most



As a greenfield developer we have a unique opportunity to create and deliver value for all stakeholders





We recognise the interdependencies of ESG in our business



We are building capability to deliver bestpractice ESG



We are aligning our governance to international standards



We are poised to make a positive difference in the communities where we operate and live

The Nolans Project is ready to go





Large, high grade, scalable resource

38-year mine life underpinned by Mineral Resource of 56Mt¹ at a grade of 2.6% TREO (26.4% NdPr enrichment)

Life of mine average production of 4,440 tpa NdPr oxide²

Development ready, ore to oxide project

One of the only constructionready, fully-permitted, ore to oxide NdPr rare earths projects in the western world

135km north of Alice Springs in the Northern Territory Nolans is close to existing infrastructure, with a high-level of engineering completed

Projected first quartile of cost curve

Revised project economics released in July 2024³

Low-cost operation placing Nolans in the first quartile of the cost curve underpinning attractive economics through the cycle

Debt funding and binding offtakes secured

>US\$1 billion in debt funding conditionally approved³

NRFC A\$200m investment commitment⁴

Secured binding offtake agreements with tier 1 customers Hyundai & Kia and Siemens Gamesa Renewable Energy and global trading group Traxys⁵

Project delivery to drive re-rate of market valuation

Existing rare earth producers have elevated EV/EBITDA trading multiples due to strategic importance and strong fundamentals

Potential for significant re-rate in Arafura's market valuation to EV/EBITDA once production achieved

Environment, social, governance

Building capability to deliver best-practice ESG

Aligning governance to international standards

Net zero pathway published in 2023⁶

Rare earths from Nolans is differentiated by ESG credentials

Unique opportunity to create and deliver value for all stakeholders

¹ Mineral Resource comprises 4.9Mt Measured Resource, 30Mt Indicated Resource and 21Mt Inferred Resource

² Refer to ASX Announcement dated 11 November 2022.

³ Refer to ASX Announcement dated 23 July 2024.

⁴ Refer to ASX announcement dated 15 January 2025.

⁵ Refer to ASX Announcements dated 7 November 2022, 11 April 2023 and 20 March 2025

⁶ Refer to ASX Announcement dated 31 January 2023.

Contact

Level 6, 432 Murray St Perth WA 6000

PO Box 5773 St Georges Terrace Perth WA 6831

T: +61 8 6370 2800

E: arafura@arultd.com (All corporate and general enquiries)

E: nolansproject@arultd.com (Nolans Project enquiries only)

