



DISCLAIMER

The information in this report that relates to Exploration Results and Mineral Resources is based on information compiled by Stephen Biggins (BSc(Hons)Geol, MBA) as Managing Director of Core Exploration Ltd who is a member of the Australasian Institute of Mining and Metallurgy and is bound by and follows the Institute's codes and recommended practices. He has sufficient experience which is relevant to the styles of mineralisation and types of deposits under consideration and to the activities being undertaken to qualify as a Competent Person as defined in the 2012 Edition of the "Australasian Code for Reporting of Exploration Results, Mineral Resources and Ore Reserves". Mr. Biggins consents to the inclusion in the report of the matters based on his information in the form and context in which it appears.

This document has been prepared by Core Exploration Limited ("Core", "Company") and provided as a basic overview of the tenements held or controlled by the Company. This presentation does not purport to be all-inclusive or to contain all the information that you or any other party may require to evaluate the prospects of the Company.

None of the Company, any of its related bodies corporate or any of their representatives assume any responsibility for, or makes any representation or warranty, express or implied, with respect to the accuracy, reliability or completeness of the information contained in this document and none of those parties have or assume any obligation to provide any additional information or to update this document.

To the fullest extent permitted by law, the Company, its related bodies corporate and their representatives expressly disclaim liability for any loss or damage arising in respect of your reliance on the information contained in this document (including your reliance on the accuracy, completeness or reliability of that information), or any errors in or omissions from this presentation, including any liability arising from negligence.

The mineral tenements of the Company as described in this presentation are at various stages of exploration, and potential investors should understand that mineral exploration and development are high-risk undertakings.

There can be no assurance that exploration of the Tenements, or any other tenements that may be acquired in the future, will result in the discovery of an economic/ore deposit. Even if an apparently viable deposit is identified, there is no guarantee that it can be economically exploited.

This document contains statements which may be in the nature of forward-looking statements. No representation or warranty is given, and nothing in this presentation or any other information made available by the Company or any other party should be relied upon as a promise or representation, as to the future condition of the respective businesses and operations of the Company.

There is a low level of geological confidence associated with the inferred mineral resources and there is no certainty that further exploration work will result in the determination of indicated mineral resources or that the production target itself will be realised.

Important and Cautionary Notes

Cautionary Statement:

The PFS results are based upon the updated Grants Mineral Resource of 8 May 2018 (ASX announcement 8 May 2018). The Mineral Resource contains Indicated and Inferred material (see Table 5 in section 3.1 below – 37% Inferred material and 63% Indicated material) and does not contain any material in the Measured classification. Whilst there is sufficient Indicated Mineral Resources to complete the production schedule during the 12-month payback period, there is a reliance on Inferred Mineral Resources for the full PFS schedule. There is a low level of geological confidence associated with the inferred mineral resources and there is no certainty that further exploration work will result in the determination of indicated Mineral Resources or that the production target itself will be realised. The inferred Mineral Resource is not the determining factor in determining the viability of the Finniss Lithium Project as the inferred Mineral Resource represents 14% of the production during the 12 month pay-back period. The PFS has targeted a well-defined mineralised pegmatite envelope where it is considered that there are reasonable grounds for the conversion of Inferred to Indicated or Measured Resource status. Which will then reasonably allow the production target to be achieved in both the grade and size which has been outlined in this PFS. This PFS development option considers the Grants Mineral Resource alone. The PFS does not rely upon additional Mineral Resources from the company's other prospects. Further drilling in 2018 is expected to improve the classification of all of the company's Mineral Resources.

Competent Person Statements:

Core confirms that it is not aware of any new information or data that materially affects the information included in this announcement and that all material assumptions and technical parameters underpinning the Mineral Resource estimates in the announcements "Grants Lithium Resource Upgrade" dated 8 May 2018 and "Maiden Resource Estimate at BP33" dated 23 May 2018 continue to apply and have not materially changed. The Mineral Resources underpinning the production target have been prepared by a Competent Person in accordance with the requirements of the JORC code. Core confirms that it is not aware of any new information or data that materially affects the Exploration Results included in this announcement as cross referenced in the body of this announcement. Core confirms that all material assumptions underpinning production target and forecast financial information derived from the product target announced on 25 June 2018 continue to apply and have not materially changed.

Forward-looking Statements:

This release contains "forward-looking information" that is based on the Company's expectations, estimates and projections as of the date on which the statements were made. This forward-looking information includes, among other things, statements with respect to the pre-feasibility and feasibility studies, the Company's business strategy, plan, development, objectives, performance, outlook, growth, cash flow, projections, targets and expectations, Mineral Resources, results of exploration and relations expenses. Generally, this forward-looking information can be identified by the use of forward-looking terminology such as 'outlook', 'anticipate', 'traget', 'likely', 'believe', 'estimate', 'expect', 'intend', 'may', 'would', 'sould', 'scheduled', 'will', 'plan', 'forecast', 'evolve' and similar expressions. Persons reading this news release are cautioned that such statements are only predictions, and that the Company's actual future results or performance may be materially different Forward-looking information is subject to known and unknown risks, uncertainties and other factors that may cause the Company's actual results, level of activity, performance or achievements to be materially different from those expressed or implied by such forward-looking information. Forward-looking information is developed based on assumptions about such risks, uncertainties and other factors set out herein, including but not limited to general business, economic, competitive, political and social uncertainties; the actual results of current exploration activities; conclusions of economic evaluations; changes in project parameters as plans continue to be refined; future prices of scandium and other metals; possible variations of ore grade or recovery rates; failure of plant, equipment or processes to operate as anticipated; accident, labour disputes and other risks of the mining industry; and delays in obtaining governmental approvals or financing or in the completion of development or construction activities. This list is not exh

Currency:

Unless otherwise stated, all cashflows are in Australian dollars, are undiscounted and are not subject to inflation/escalation factors, and all years are calendar years.

Accuracy:


The PFS has been prepared to an overall level of accuracy of approximately -15% to +25%.

Lithium Pre-Feasibility Study Highlights

- CXO on a pathway to lithium production targeting late 2019
- Development of the high grade (1.5%) Grants deposit only modelled in the PFS
- Numerous nearby prospects expected to drive growth (i.e. BP33 Resource not yet reflected in PFS)
- Preliminary Feasibility Study (PFS) delivers strong financial outcomes:
 - Capital Cost only \$53.5 million
 - A\$168 million in free cashflow generated
 - Low Operating Cost US\$279/t concentrate delivers 57% operating profit margin
 - NPV₁₀ of A\$140 million (pre-tax)
 - IRR of 142%
 - Payback in less than 12 months
- Low-capex production of spodumene concentrate, for export from Darwin port
- Binding offtake agreement with Yahua (one of China's largest lithium producers)
 - Includes US\$20 million prepayment facility
- Significant potential to grow Resource base across a number of high grade prospects
- Arguably the best logistics chain to Asia and supporting infrastructure of any Australian lithium project, providing significant strategic advantages
- Enterprise Value of \$20 million offers substantial leverage to Development and Exploration







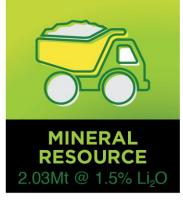







A\$53.5 Million













Grants Deposit Pre-Feasibility Study Key Metrics

Company Information



Shares

Price A\$ ~\$0.043

Shares on issue ~633.5M

Market cap ~\$27.2M

Cash (30/6/2018 est.) ~\$8M

Enterprise Value ~\$19M

Directors

Stephen Biggins

Managing Director ex SAU, IVR

Greg English

Chairman AXE, LCK

Heath Hellewell

Non-Executive Director CMM, DKM, ex DRM

Management

Blair Duncan

General Manager Development

David Rawlings

Exploration Manager

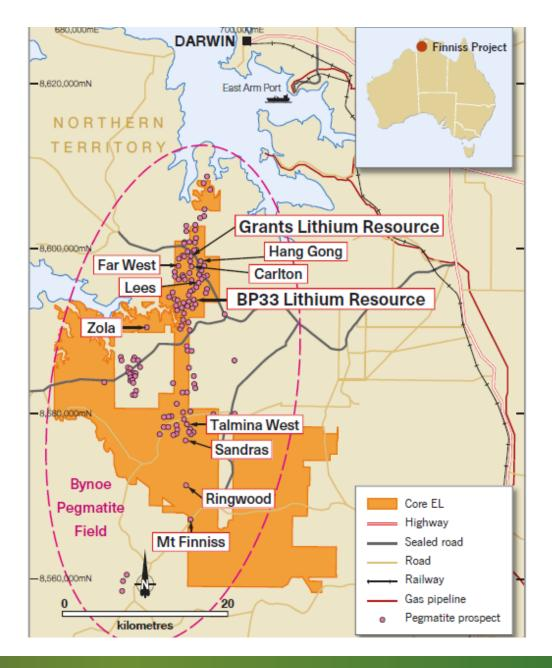
Jarek Kopias

Co Sec / CFO

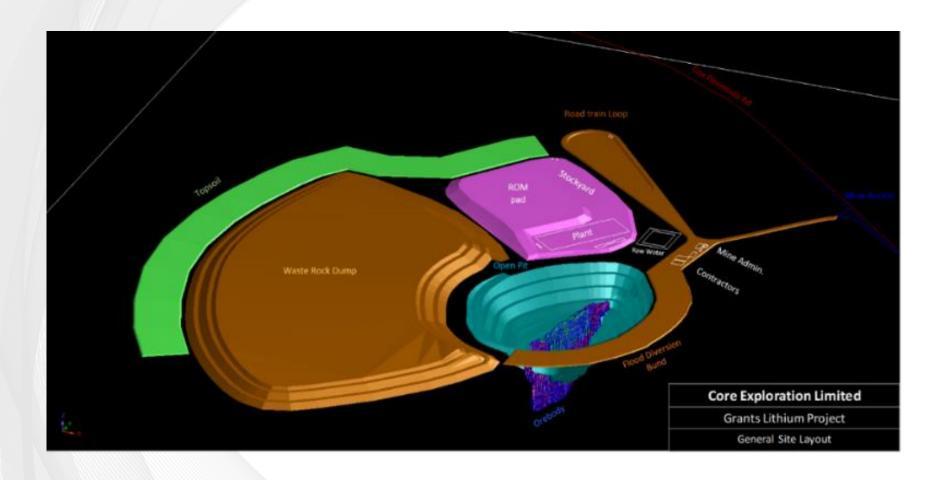
Finniss Lithium Project

Core's dominant position in this emerging lithium province

- First mover advantage
- One of Australia's highest grade lithium resources
- Over 100 historic pegmatite occurrences
- Large area ~500km² of tenements
- Granted Mining Lease over historic pegmatite mine
- Widespread high grade spodumene drill intersections at multiple prospects
- Existing and new large pegmatite targets to be tested
- Easy trucking distance by sealed road to Darwin Port



Proposed Site Layout



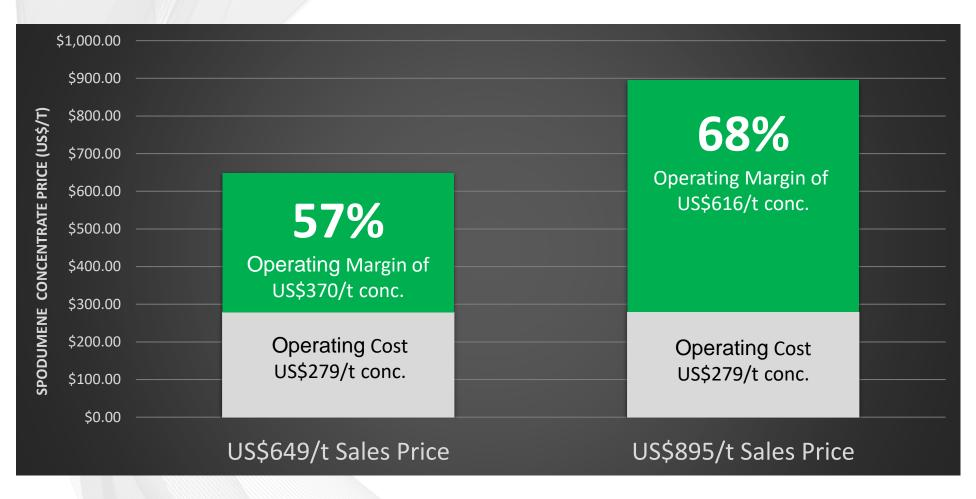
Capital Costs

| Capital | Estimate – A\$'000 | |
|--|--------------------|--------|
| Mobilisation | \$ | 1,943 |
| Site Establishment | \$ | 562 |
| Groundwater Management | \$ | 55 |
| Mine Development (Clear & grub) | \$ | 997 |
| Demobilisation | \$ | 948 |
| Rehabilitation | \$ | 584 |
| DMS Plant | \$ | 20,046 |
| TSF | \$ | 1,725 |
| Sustaining Capital | \$ | 2,300 |
| Pre-production Capital | \$ | 24,390 |
| Total (including contingencies of \$3.8 million) | \$ | 53,550 |

Operating Costs

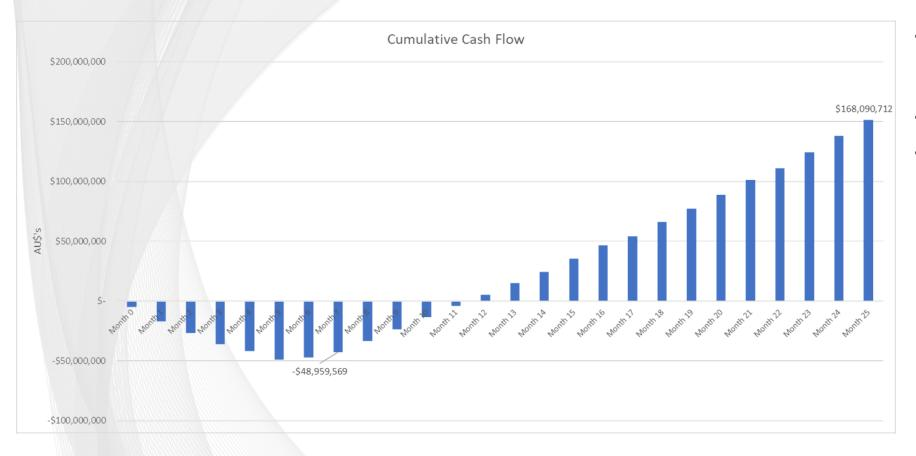
| Operating | Unit Costs |
|--|---|
| Mining Costs | |
| Mining Costs – Contractor | \$ 186.17 |
| Mining Costs – Owner | \$ 22.53 |
| Sub-total | \$ 208.70 |
| Processing | \$ 71.19 |
| Hauling | \$ 11.47 |
| General & Administration | \$ 8.00 |
| Port Costs | \$ 7.50 |
| Total Unit Operating Cost | A\$ 306.86 / t conc. US\$ 230.15 / t conc. |
| Royalties | A\$ 64.86 |
| Total Unit Operating Costs (inc Royalties) | A\$ 371.72 / t conc. US\$ 278.79 / t conc. |

Exceptional Economics



 Globally competitive, low operating costs provide the framework for strong operating profits

Strong Cash Generation



- \$53.5 million capex will deliver close to \$170 million in free cash over 26 months
- Rapid payback <12 months
- Does not factor in any upside from processing additional ore sources the may be delineated within the Finniss Project

Significant Upside Potential

- PFS focussed on Grants only
- Significant upside potential through addition of other ore sources within the Finniss Project
- The incremental value of additional ore sources is very high given no need for additional process plant infrastructure
- BP33 Mineral Resource of 1.4Mt at 1.40% Li₂O represents obvious opportunity for additional mine life
 - Current resource adds 70% to Grants resource
 - BP33 open to south and south-west
 - Similar geology to Grants
 - Most southern intercept in resource 75m at 1.68% Li₂O*
- BP33 will be considered as part of the Feasibility Study later in 2018
- Other widespread lithium-bearing pegmatites yet to be drilled

Schematic view of BP33, showing resource open along strike

*ASX:CXO 11/04/18

OPEN 1.0

Countdown to First Lithium Production



CORE EXPLORATION

ASX:CXO

BINDING LITHIUM OFFTAKE AND US\$20M PRE-PAYMENT


Core has signed a 1 million tonne binding offtake and US\$20 million pre-payment agreement with Yahua

- Binding offtake and pre-payment agreements signed with Yahua (\$2B market cap)
- Yahua is one of China's largest lithium producers
- Offtake agreement provides for the supply of 1 million tonnes of lithium DSO (or concentrate equivalent) from Finniss Lithium Project
- US\$20 million conditional prepayment facility, to be repaid through the supply of future DSO or Li₂O concentrate
- Targeting first deliveries from 2019



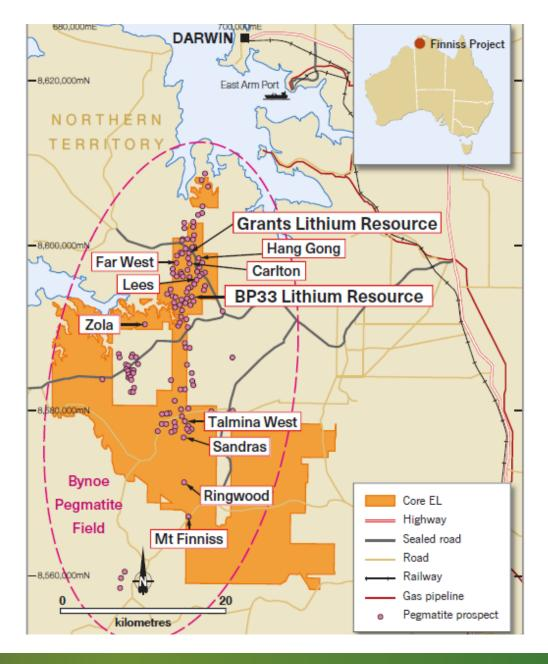
6% LI₂O CONCENTRATE AT >80% RECOVERY IN METALLURGICAL TESTWORK OF DSO SPODUMENE

- Metallurgy confirms value of high grade spodumene ore from Grants
- Customers also recognise the good metallurgy of Grants spodumene
- Low capex DMS process may produce a high value >5%
 Li₂O concentrate product at good recoveries
- Further review of development options in PFS in context of potential additional resources expected in 2018



2018 DRILLING TARGETING SUBSTANTIAL RESOURCE GROWTH

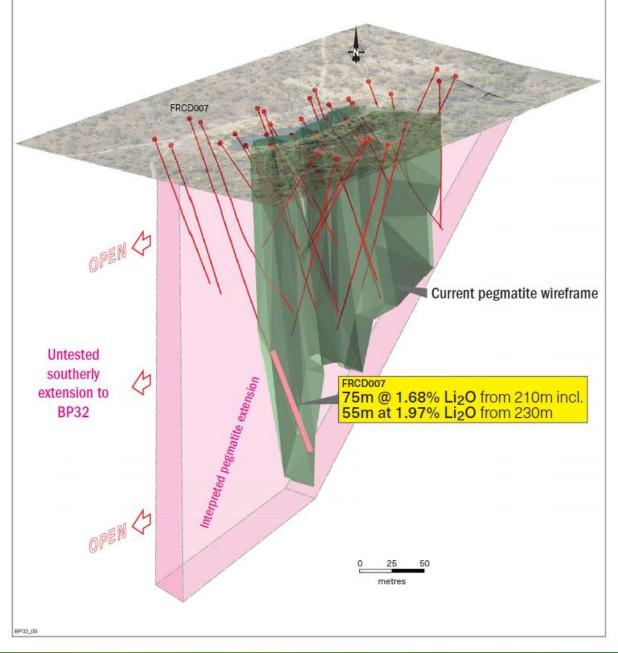
- Upcoming exploration and aggressive drill programs in 2018 to target growth in the resource base to support a long-life lithium production hub at Finniss Project
- Core's exploration has discovered some of the highest grade lithium in Australia, capable of producing a quality chemical grade spodumene concentrate
- Numerous high grade lithium pegmatite targets already identified
- High potential for additional resources from 500km² covering 100s of pegmatites
- 3 rigs currently drilling at Finniss with 40,000m of drilling to be conducted over next 12-months



BP33 EXPANDING

55M @ 2.0% SPODUMENE PEGMATITE DRILL INTERSECTION

- Wide and high-grade lithium assays returned from drilling at BP33 prospect delivers spodumene intersection amongst the best in Australia:
 - 75m @ 1.68% Li₂O from 210m*; including:
 - 55m @ 1.97% Li₂O from 230;
 - 23m @ 2.07% Li₂O from 262m.
- Drill hole still in high-grade spodumene pegmatite at end of hole, with last metre grading 2.41% Li₂O
- High-grade spodumene pegmatite body at BP33 open along strike to the south from this drillhole toward BP32 Prospect

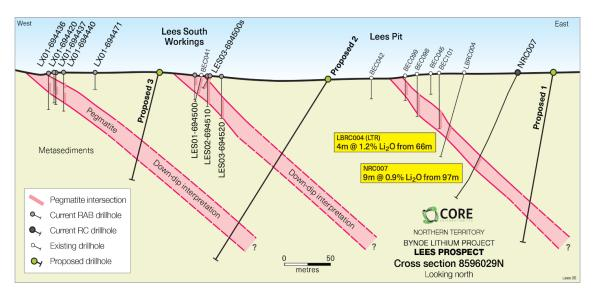


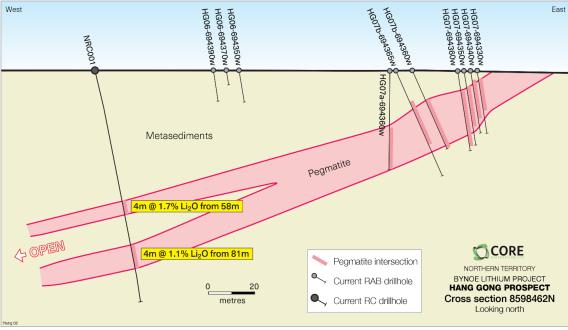
*ASX:CXO 11/4/18

NEW SHALLOW DIPPING, HIGH GRADE MULTIPLE STACKED PEGMATITE TARGETS

- Alternate mining scenarios
- Drilling of these new spodumene pegmatite targets at start of 2018 dry season
- Also many more pegmatites to revisit and test on large 500km² project area in 2018, including recently acquired tenure from LTR

ASX:CXO 05/02/18





EXCELLENT RESULTS FROM CURRENT DRILLINGBUILDING RESOURCES Q1 AND THROUGH 2018

BP33

Prospect results include*:

62m @ 1.24% Li₂O

54m @ 1.42% Li₂O

Sandras

Prospect results include**:

27m @ 1.45% Li₂O

38m @ 1.08% Li₂O

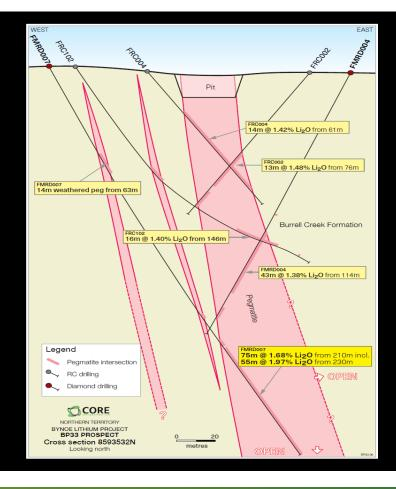
Carlton

Prospect results include***:

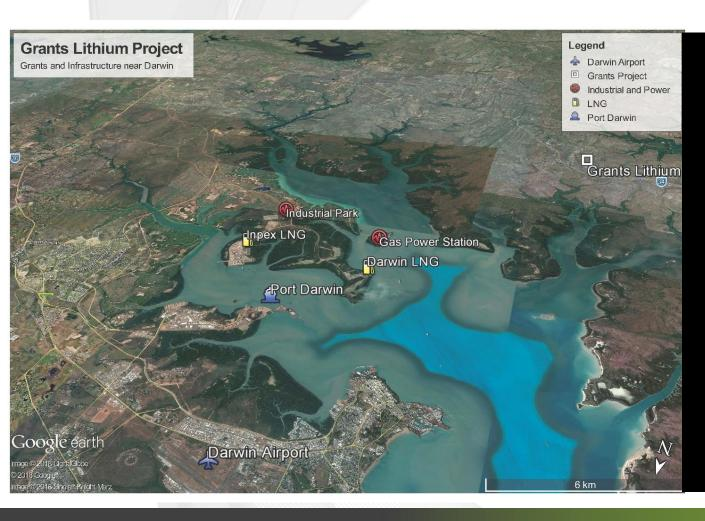
10m @ 1.6% Li₂O

ASX:CXO *11/04/18, **19/12/17, ***05/02/18





PROJECT INFRASTRUCTURE ADVANTAGE



Potentially best logistics chain to China of any Australian lithium project

Darwin Port located close to Grants

88km route is on all Northern Territory
Government roads licenced for road trains

Bitumen (black top) all the way

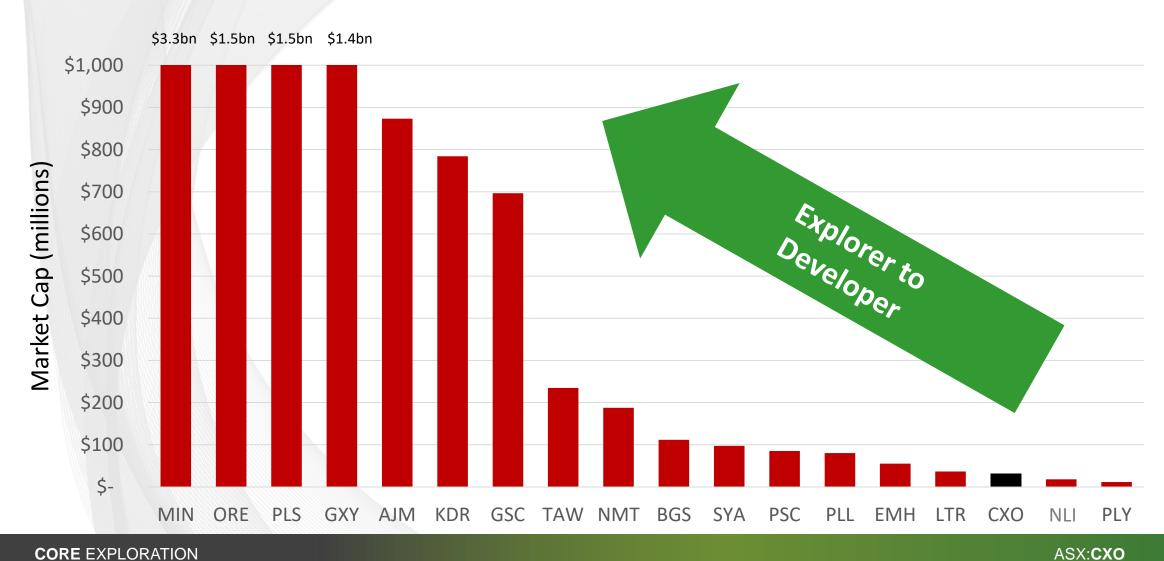
Grants is close to grid power, gas and rail infrastructure

DARWIN PORT AGREEMENT CORE HAS AGREEMENT WITH DARWIN PORT TO SHIP 1MTPA OF SPODUMENE

- Heads of Agreement signed with Darwin Port in respect of potential export of lithium products from Grants
- Agreement provides Core with capacity to export up to 1Mtpa of spodumene direct shipping ore (DSO) or up to 250,000 tpa of spodumene concentrate
- East Arm Wharf facilities at Darwin Port are well suited to handle potential future production from Core's lithium projects
- Darwin Port is Australia's nearest port to China



ASX LITHIUM SECTOR COMPARATIVE MARKET CAP



ON THE PATH TO PRODUCTION

- Core's development of the Finniss Project is unlocking a new lithium rich province in the Bynoe Pegmatite Field, near Darwin, NT
- Preliminary Feasibility Study (PFS) now completed, and Feasibility Study scheduled for delivery by the end of 2018
- Grants favourable characteristics drive a very high margin project, with rapid payback
- Capex only \$53.5 million, of which over US\$20 million already committed by major lithium offtake partner, Yahua Group
- Mining Lease Application and Approvals commenced for Grants Lithium Resource
- Grants is just the beginning! BP33 Resource already defined, and more to come
- Enterprise Value of approximately A\$20 million provides very significant upside exposure relative to NPV of A\$140 million

THANK YOU



For more information:

Stephen Biggins

Managing Director

+61 8 7324 2987

For broker and media enquiries:

Warrick Hazeldine +61 417 944 616

Andrew Rowell +61 400 466 226

Cannings Purple

