

Magnetic Resources

Increased Lady Julie Gold Resource and Project Update
RIU Conference Fremantle18 February 2025



DISCLAIMER

The information contained in this presentation has been prepared by Magnetic Resources NL ("MAU" or "Company"). This presentation is not an offer, invitation, solicitation or other recommendation with respect to the subscription for, purchase or sale of any securities in MAU. This presentation has been made available for information purposes only and does not constitute a prospectus, short form prospectus, profile statement or offer information statement. This presentation is not subject to the disclosure requirements affecting disclosure documents under Chapter 6D of the *Corporations Act* 2001 (Cth) (Corporations Act).

This presentation may contain certain forward-looking statements and projections regarding estimated, resources and reserves; planned production and operating costs profiles; planned capital requirements; and planned strategies and corporate objectives. Such forward looking statements/projections are estimates for discussion purposes only and should not be relied upon. They are not guarantee of future performance and involve known and unknown risks, uncertainties and other factors many of which are beyond the control of Magnetic Resources NL. The forward-looking statements/projections are inherently uncertain and may therefore differ materially from results ultimately achieved.

Magnetic Resources NL does not make any representations and provides no warranties concerning the accuracy of the projections and disclaims any obligation to update or revise any forward-looking statements/projects based on new information, future events or otherwise except to the extent required by applicable laws. While the information contained in this presentation has been prepared in good faith, neither MAU or any of its directors, officers, agents, employees or advisors give any representation or warranty, express or implied, as to the fairness, accuracy, completeness or correctness of the information, opinions and conclusions contained in this presentation. Accordingly, to the maximum extent permitted by law, none of MAU, its directors, employees or agents, advisers, nor any other person accepts any liability whether direct or indirect, express or limited, contractual, tortuous, statutory or otherwise, in respect of, the accuracy or completeness of the information or for any of the opinions contained in this presentation or for any errors, omissions or misstatements or for any loss, howsoever arising, from the use of this presentation.

CAUTIONARY STATEMENT

This Presentation includes information extracted from the Company's ASX announcement dated 7 March 2024 titled "Outstanding value demonstrated by PFS at Lady Julie Project". For the production targets and forecast financial information for the Project comprise Indicated Mineral Resources (approximately 73%) and Inferred Mineral Resources (approximately 27%). The Company has concluded that it has reasonable grounds for disclosing a production target which includes the foregoing amount of Inferred Mineral Resources, including on the basis that the Inferred material has been scheduled such that less than 3% of the ore mined in the first 4 years is in the Inferred category, with the remainder mined through the life of mine. The Inferred Mineral Resource does not have a material effect on the technical and economic viability of the Lady Julie Gold Project. Accordingly, Magnetic has concluded that it is satisfied that the financial viability of the development case modelled in the PFS is not dependent on the inclusion of Inferred Mineral Resources early in the production schedule given an estimated payment period (from commencement of production) of 15 months.

There is a low level of geological confidence associated with Inferred Mineral Resources and there is no certainty that further exploration work will result in the determination of Indicated Mineral Resources or that the production target itself will be realised. Further drilling is planned with the aim of converting Inferred Mineral Resources to Indicated Mineral Resources.

FORWARD-LOOKING STATEMENTS

This Presentation contains forward-looking statements. Generally, the words "expect", "potential", "intend", "estimate", "will" and similar expressions identify forward-looking statements. By their very nature forward-looking statements are subject to known and unknown risks and uncertainties that may cause our actual results, performance or achievements, to differ materially from those expressed or implied in any of our forward-looking statements, which are not guarantees of future performance. Statements in this announcement regarding Magnetic's business or proposed business, which are not historical facts, are forward-looking statements that involve risks and uncertainties, such as Mineral Resource estimates, market prices of commodities (including gold), capital and operating costs, changes in project parameters as plans continue to be evaluated, continued availability of capital and financing and general economic, market or business conditions, and statements that describe Magnetic's future plans, objectives or goals, including words to the effect that Magnetic or Magnetic's management expects a stated condition or result to occur. Forward-looking statements are based on estimates and assumptions that, while considered reasonable by Magnetic, are inherently subject to significant technical, business, economic, competitive, political and social uncertainties and contingencies. The Company's directors cannot and do not give any assurance that the results, performance or achievements expressed or implied by the forward-looking statements contained in this Presentation, future events or any other factors affect the information contained in this Presentation, except where required by law of the ASX Listing Rules.



RELIANCE ON THIRD PARTY INFORMATION

The views expressed in this Presentation contain information that has been derived from third party sources that have not been independently verified. No representation or warranty is made as to the accuracy, completeness or reliability of the information.

MINERAL RESOURCE REPORTING REQUIREMENTS

As an Australian company with securities quoted on the Australian Securities Exchange (ASX), the Company is subject to Australian disclosure requirements and standards, including the requirements of the Corporations Act and the ASX. Investors should note that it is a requirement of the ASX Listing Rules that the reporting of mineral resources in Australia is in accordance with the JORC Code and that the Company's mineral resource estimates comply with the JORC Code. The requirements of the JORC Code differ in certain material respect from the disclosure requirements or other countries. The terms used in this announcement are as defined in the JORC Code. The definitions of these terms may differ from the definitions of such terms for the purposes of the disclosure requirements in other countries. All material assumptions underpinning the mineral resources in the previous announcements continue to apply and have not materially changed.

COMPETENT PERSONS' STATEMENTS

Information in this presentation that relates to Mineral Resources is based on and fairly represents information compiled by Mr Matt Edwards BSc, who is a member of the Australasian Institute of Geoscientists. He is a fulltime employee of Blue Cap Mining Pty Ltd. He has sufficient experience that is relevant to the style of mineralisation and type of deposit under consideration and to the activity that is being undertaken to qualify as a Competent Person as defined in the 2012 Edition of the 'Australasian Code for Reporting of Exploration Results, Minerals Resources and Ore Reserves'. Mr Widenbar consents to the inclusion in the presentation of the matters based on his information in the form and context that the information appears.

ASX LISTING RULES

The company has reported information contained in prior ASX announcements and has cross referenced these announcements. The Company confirms that is not aware of any information or assumptions since the announcements were made that would likely materially change the content of these announcements or the resources reported in those announcements, in particular, 2 July 2024 and all material assumptions and technical parameters underpinning the estimates in the original release(s) continue to apply and have not materially changed. The Company confirms that the form and context in which the Competent Person's findings are presented have not been materially modified from the relevant original market announcement(s). Refer to the attached Appendices for further information on the Mineral Resource Estimate.

The production targets and forecast financial information disclosed in this Presentation are extracted from the Company's ASX announcement 7 March 2024 titled "Outstanding value demonstrated by PFS at Lady Julie Project".

All material assumptions underpinning the production targets and forecast financial information derived from the production targets in the previous announcement continue to apply and have not materially changed.

This announcement references prior ASX announcements dated 06/02/2025, 20/01/2024,13/12/2024 25/11/2024 8/10/2024, 5/08/2024,26/07/2024, 18/07/2024, 2/07/2024, 2/07/2024, 2/06/2024, 13/06/2024, 07/03/2024, 07/03/2024, 07/03/2024, 31/01/2024, 13/12/2024, 23/11/2023, 01/11/2023, 19/10/2023, 26/09/2023, 07/09/2023, 07/08/2023, 07/08/2023, 31/07/2023, 14/07/2022, 23/06/2023, 14/06/2023, 11/04/2023, 03/02/2023, 15/02/2023, 25/01/2023, 24/11/2022, 24/10/2022, 29/09/2022, 27/09/2022, 27/06/2022, 27/06/2022, 30/05/2022, 11/05/2022, 12/04/2022, 21/02/2022, 10/01/2022, 29/11/2021, 17/11/2021, 14/09/2021, 16/08/2021, 16/08/2021, 30/06/2021, 30/06/2021, 19/04/2021, 12/02/2021, 12/0

This presentation has been authorised for release by George Sakalidis.



Executive Summary

Investment Highlights



Resources

High-grade resource in a world class gold belt known for producing quality, long life mines

Infrastructure

Located near key infrastructure with under-utilised processing capacity

Well established mining jurisdiction and associated permitting framework

LJGP Resource Upgrade January 2025 ¹

- Total Lady Julie Gold Project resource is now 28.1Mt @ 1.93g/t Au for 1.75Moz Au
 - Lady Julie North 4 deposit resource has grown to 23.6Mt @ 2.04g/t Au for 1.55Moz Au
- Total Laverton resources grew to 33.1Mt @ 1.81g/t Au for 1.92Moz Au

Outstanding Economics Demonstrated in PFS ²

- Compelling economics demonstrated in August 2024 economic update:
 - Pre-tax NPV₈ of \$925M and 135% IRR (assuming A\$3,200/oz gold price)
 - 104koz p.a. production over 8-year LOM
 - Pre-production capital of \$111m (inc. 2.2Mtpa processing plant) and 12-month payback period

Feasibility study released in Q2/2025

- Feasibility study expected to be released on Q2/2025, which will contemplate an underground mining scenario
- Significant economic upside vs August 2024 economic update based on increased resource base and much higher A\$ spot gold prices



Company and Asset Overview

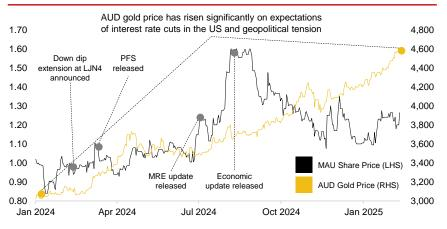




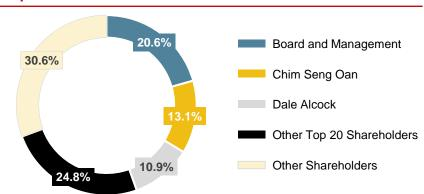
Capitalisation Summary¹

ASX Ticker		MAU
Share price	A\$/sh	1.26
Shares outstanding	#m	266.8
Partly paid shares @ \$0.20	#m	20.4
Options	#m	14.1
Market capitalisation	A\$m	336.1
Cash (31 January 2025)	A\$m	10.5
Enterprise value	A\$m	325.6

Share Price History¹



Top Shareholders



Board and Management



George Sakalidis

Founder and Managing Director

- Exploration geophysicist with over 35 years' industry experience
- Has been involved in several significant mineral discoveries, including the Three Rivers and Rose gold deposits, the Dongara Mineral Sands Deposits and the Boonanarring-Gingin South-Helene Mineral Sands Deposits in Western Australia



Eric Lim

Non-Executive Chairman

- Extensive investment banking experience throughout South-East Asia, including with United Overseas Bank in Singapore and Standard Chartered
- Holds an MBA from the Kellogg School of Management

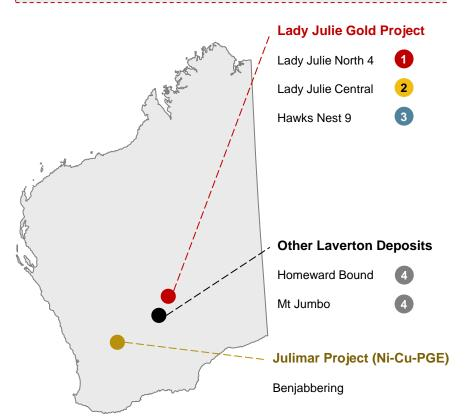
(1) FactSet as at 10 February 2025.



Updated Laverton Region Mineral Resource Estimate 1

Portfolio of 100%-owned tenements in a world-class gold belt, close to well-established infrastructure

Low discovery cost of A\$11/oz for all Resources



Asset	Classification	Tonnage (Mt)	Grade (g/t)	Contained Au Metal (Moz)
1 La	ady Julie North 4 (LJ	N4)		
	Indicated	18.2	2.10	1.25
	Inferred	5.4	1.72	0.30
	Total	23.6	2.04	1.55
2 La	dy Julie Central (LJ	C)		
	Indicated	0.8	1.97	0.05
	Inferred	0.5	1.26	0.02
	Total	1.3	1.68	0.07
3 Ha	wks Nest 9 (HN9)			
	Indicated	2.0	1.29	0.08
	Inferred	1.2	1.25	0.05
	Total	3.2	1.28	0.13
4 Mc	ount Jumbo, Homew	ard Bound		
	Indicated	0.8	0.94	0.03
	Inferred	4.2	1.15	0.16
	Total	5.0	1.12	0.18
Total ¹		33.1	1.81	1.93

(1) ASX announcement, 20 January 2025.



Lady Julie Gold Project Update



Lady Julie North 4 – Updated Mineral Resource Estimate

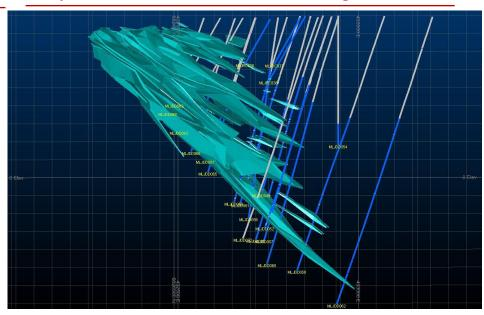
Lady Julie North 4 (LJN4) is one of the largest, highest-grade, open pit projects in Australia.

Ongoing drilling shows down dip continuity down to at least 1000m.

Highlights1

- Resource update dated 20 January 2025 for the Lady Julie North 4 deposit, which now totals 23.6Mt at 2.03g/t for 1.54Moz gold.
- The combined Laverton Mineral Resource is 33.2Mt at 1.80g/t for 1.92Moz gold at 0.5/1.5g/t cutoff.
- Further extension drilling at LJN4 is ongoing to depths of over 1000m below surface and is expected to result in additional resource increases, targeting specifically the northern zones of the deposit where the resource is still open at depth. Infill results increase widths and confirm continuity.
- There has been a lot of drilling to date 2012 RC for 160,813m (average 80m depth) and 69 diamond holes for 25,683m (average 372m). IDrilling, WDD and KTE are the main drillers used.
- Detailed metallurgical test work completed in Dec 24 by IMO over seven composites covering the LGN4 deposit, have average gold recoveries over 91%.

Lady Julie North 4 Resource Wireframe looking north



LJN4 Resource Wireframe looking north showing thick high-grade dipping gold zones as part of a very large 1000m down dip mineralised footwall zone.









Lady Julie North 4

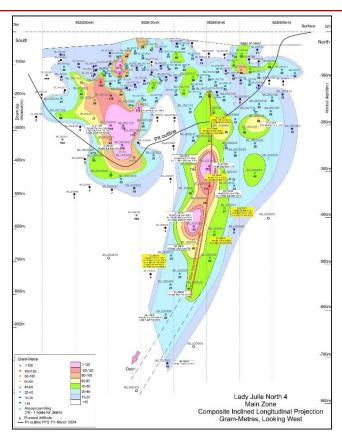
Gold zones (g-m) are consistent across Lady Julie North 4, with the high-grade northern zone still open at depth below 1000m

NS Inclined Longitudinal Projection Along the Main Lode

- Highlights the total gold content of the main lodes (estimated true width x grade) shows consistent mineralisation over 750m of strike and so far up to 1000m down-dip from base of cover
- Gold mineralisation in the main lode occurs within an ultramafic and in overlying sedimentary carbonate-chert sequence, intruded felsic porphyry
- The tenor of mineralisation in the northern zone is consistent with thicknesses of between 20-30m with average grades varying from 2g/t to 6g/t, with a central core of 100g-m up to 167g-m
- The southern carbonate-hosted lodes occur as breccias and strong silica pyrite alteration with a central core of 100g-m, up to 355g-m
- There are also assays pending for 2 diamond drillholes MLJDD070 and 75 totalling 869m. Diamond drillholes MLJDD064, 74 and 76 totalling 2400m are planned These five diamond holes are surrounding and looking to extend the very promising northern zone even further

Value Potential from Thick Mineralized Intersections

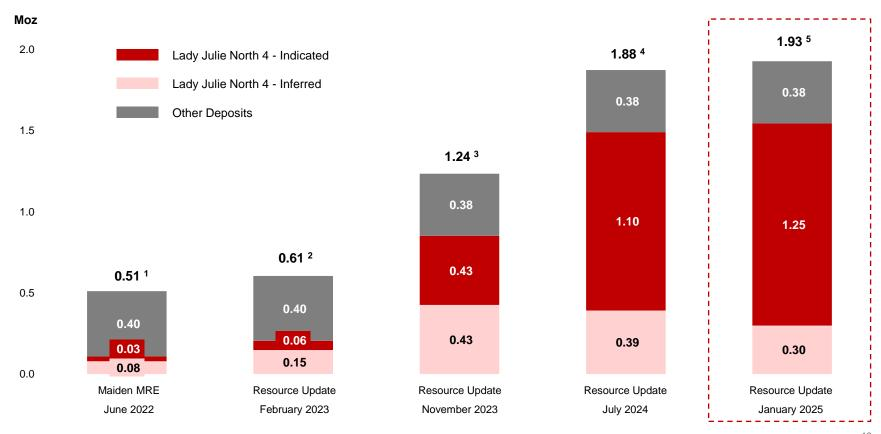
 Lady Julie North 4 demonstrates exceptional potential value, averaging ~3,700oz per vertical metre from 30m to 400m depth and ~4,700oz per vertical metre average within an enhanced zone from 100m to 300m, primarily within the proposed open pit





Portfolio Resource Growth

Demonstrated ability to grow contained gold resource through primary drilling, with over 14x growth in contained gold at Lady Julie North 4 since 2022; LJN4 is predicted to continue to at least 1km in down dip extent.



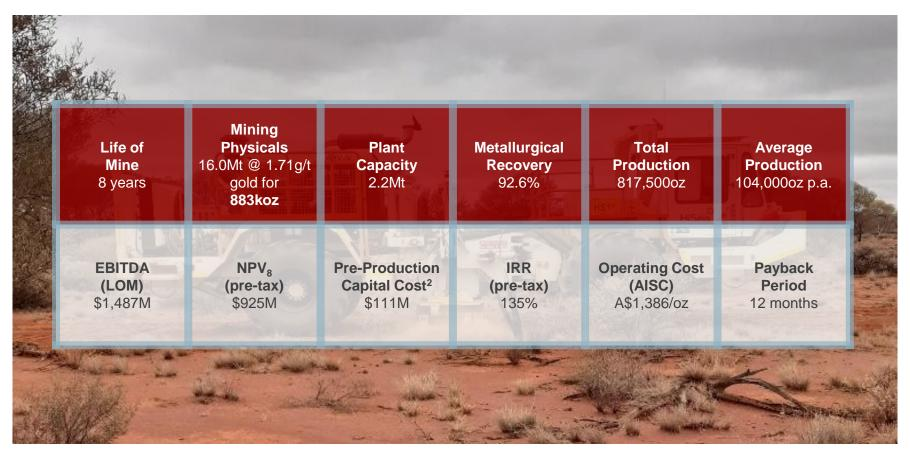


Lady Julie Gold Project: Aug 24 Economic Update



Lady Julie Gold Project – August 2024 Economic Update

A de-risked Western Australian gold project; economics to be materially updated in the Feasibility expected to be released in Q2/2025¹

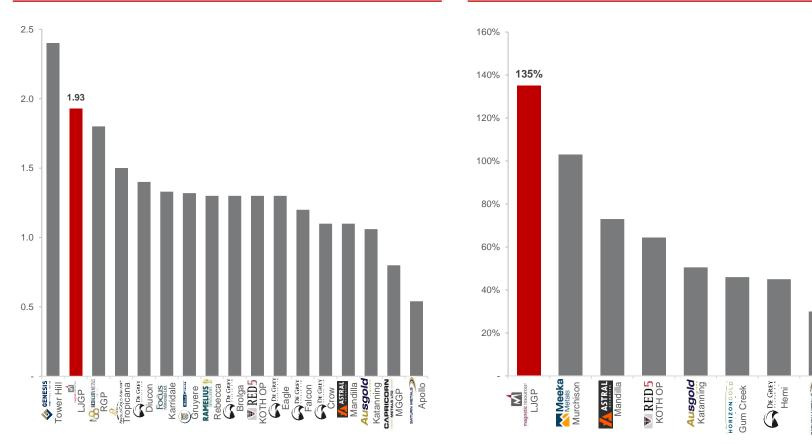




Lady Julie Gold Project Update - Benchmarking

Open Pit Gold Projects – Resource Grade¹ (g/t)

Open Pit Gold Projects – Project Pre-tax IRR² (%)



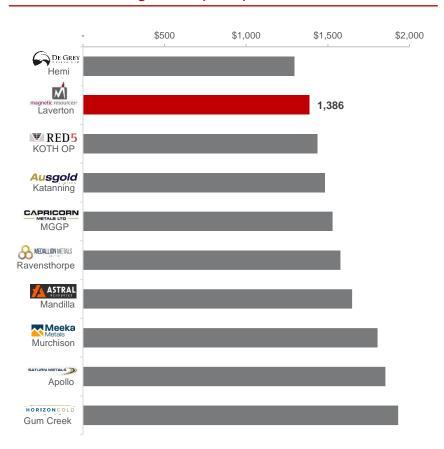
Apollo

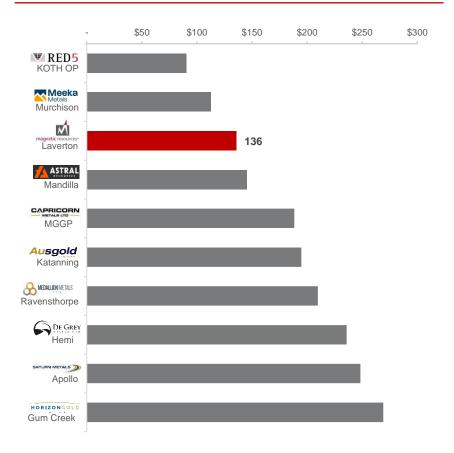


Lady Julie Gold Project Update - Benchmarking (cont.)

Life of Mine Average AISC¹ (\$A/oz)

Initial CAPEX per Ounce of Total Production¹ (A\$/oz)







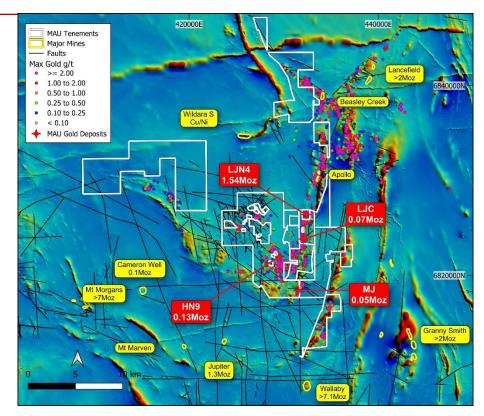
Laverton Gold Project Location

Located in the heart of the Laverton gold belt, neighboring world-class gold deposits and under-utilised essential processing infrastructure.

Neighbouring Assets and Infrastructure

- Our 100% owned tenements are near existing operators, including:
 - Gold Fields (Granny Smith / Wallaby) 15km away
 - Genesis (Mt Morgans) 10km away
 - AngloGold Ashanti (Sunrise Dam) 50 km away
- Infrastructure, such as Laverton township, roads and underultilised processing infrastructure provide significant competitive advantage to Magnetic's projects and long-term viability
- Nearby underultilised processing capacity at Mt Morgans (recently started up again) and Granny Smith (less than 50% capacity)

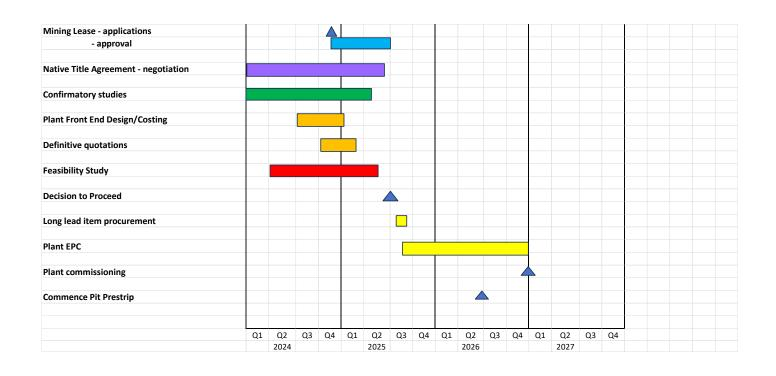






Lady Julie Gold Project – Development Timeline

A near-term gold project targeting first production in mid 2026¹







Rapidly advancing to become the next gold producer in the heart of the Laverton district



Low risk, high grade open pit gold project in a leading gold region



Low-cost development with exceptional project economics



Highly prospective resource extension potential at depth



Strategically located, adjacent to multiple production hubs



Rapidly advancing towards a development decision



Appendix



Project Benchmarking – Mineral Resource ¹

						(Measure	Total Resource ed, Indicated and	Inferred)	Measured	Indicated	Inferred
Project	Company	Stage	Source Announcement	Date	Tonnage (Mt)	Gold (koz, g/t)	Silver (koz, g/t)	Copper (kt, %)	Tonnage (Mt)	Tonnage (Mt)	Tonnage (Mt)
Lady Julie	Magnetic Resources	Feasibility	'Lady Julie North 4 - 1.49moz Resource And Still Growing'	02/07/24	27.6	1,693 1.91	-	-	-	18.9	8.7
Tower Hill (Open Pit)	Genesis Minerals	Feasibility	'Growth Strategy Underpinned by Robust Reserves'	21/03/24	18	1,400 2.40	-	-	-	17	1
Tropicana (Open Pit)	AngloGold Ashanti / Regis Resources	Producing	"Reserves Keep Growing at Tropicana'	26/02/24	27.0	1,300 1.5	-	-	3	24	-
Diucon	De Grey Mining	Feasibility	'Equity Raising Investor Presentation'	08/05/24	57.4	2,502 1.4	-	-	-	37.1	20.3
Gruyere (Open Pit)	Gold Fields / Gold Road Resources	Producing	'2023 Annual Report - 100% Basis'	26/03/24	123.1	5,220 1.3	-	-	20.3	82.9	19.9
Karridale	Focus Minerals	Feasibility	'2023 Annual Report'	31/03/23	27.7	1,188 1.33	-	-	-	22.1	5.6
Rebecca	Ramelius Resources	Exploration	'BMO Global Metals Presentation'	26/02/24	33.0	1,400 1.3	-	-	-	27.0	6.5
Brolga	De Grey Mining	Feasibility	'Equity Raising Investor Presentation'	08/05/24	62.2	2,507 1.3	-	-	-	46.0	16.2
KOTH (Open Pit)	Red 5	Producing	'Mineral Resource and Ore Reserve Statement at 30 June 2023'	07/09/23	75.7	3,184 1.3	-	-	4.1	61.1	10.6

(1) Totals may not reconcile due to rounding.



Project Benchmarking – Mineral Resource (cont.) ¹

						(Measure	Total Resource ed, Indicated and	Inferred)	Measured	Indicated	Inferred
Project	Company	Stage	Source Announcement	Date	Tonnage (Mt)	Gold (koz, g/t)	Silver (koz, g/t)	Copper (kt, %)	Tonnage (Mt)	Tonnage (Mt)	Tonnage (Mt)
Eagle	De Grey Mining	Feasibility	'Equity Raising Investor Presentation'	08/05/24	45.2	1,922 1.3	-	-	-	19.7	25.5
Crow	De Grey Mining	Feasibility	'Equity Raising Investor Presentation'	08/05/24	31.9	1,162 1.1	-	-	-	24.3	7.6
Falcon	De Grey Mining	Feasibility	'Equity Raising Investor Presentation'	08/05/24	37.9	1,449 1.2	-	-	-	26.0	12.0
MGGP	Capricorn Metals	Feasibility	'MGGP Ore Reserve Grows to 1.83 Million Ounces'	19/04/24	125.1	3,305 0.8	-	-	-	98.8	26.3
Katanning (Open Pit)	Ausgold	Feasibility	'Katanning Gold Resource increases to 3.04 million ounces'	04/09/23	87.3	2,956 1.06	-	-	38.2	31.8	17.3
Mandilla	Astral Resources	Scoping	'RIU Resources Round-Up Presentation'	08/05/24	37.0	1,265 1.1	-	-	-	21	17
Apollo	Saturn Metals	Scoping	'June 2024 Investor Presentation'	18/06/24	105.0	1,839 0.54	-	-	4.7	54	47
Klondyke (Open Pit)	Calidus Resources	Development	'Resources Rising Stars Presentation'	04/04/24	31.1	840 0.84	-	-	1.1	13.0	17.0
RGP (Open Pit)	Medallion Metals	Feasibility	'RIU Sydney Investor Presentation'	08/05/24	17.0	980 1.8	-	41 0.2%	-	11.4	5.6

(1) Totals may not reconcile due to rounding.



Project Benchmarking – Economic Studies

Project	Company	Source	Life of Mine	Mineral Resource	Gold Recovery (LOM)	Plant Capacity (Mt)	Total Production (koz)	Average Production (koz p.a.)	NPV (pre-tax)	Pre- Production Capital Cost	IRR (pre-tax)	AISC (LOM, A\$/oz)	Payback Period (years)
Lady Julie	Magnetic Resources	Page 1, 2 - 02/08/24 LJGP Project Economic Update'	8 years	16.0Mt @ 1.7g/t for 0.9Moz	92.6%	2.2	817	104	925 _{8%}	111	135%	1,386	1.0 (Pre-tax)
Hemi	De Grey Mining	Page 6, 7 - 28/09/23 'DFS Announcement' - https://degreymining.com.au/wp- content/uploads/2023/09/2023/0928-DEG-ASX-DFS- Announcement-Executive-Summary-Combined- lodgement.pdf	12 years	122Mt @ 1.5g/t for 6.1Moz	93.5%	10.0	5,700	475	4,200 _{5%}	1,345	45%	1,295	1.5 (Pre-tax)
KOTH Open Pit	Red 5	Page 1, 10, 13 - 15/09/20 'King of the Hills Final Feasibility Study' - https://www.red5limited.com/site/pdf/8ada3c7a-a82a- 44d7-a34d-37a936bebbef/KOTH-Final-Feasibility- Study-delivers-24Moz-reserve.pdf	16 years	62.2Mt @ 1.2g/t for 2.5Moz	92.7%	4.0	2,500	156	1,101 _{8%}	226	64%	1,435	2.1 (Post-tax)
MGGP	Capricorn Metals	Page 1, 11, 20 - 19/04/23 'Mt Gibson Gold Project Maiden Reserve & PFS' - https://capmetals.com.au/wp- content/uploads/2023/04/2023.04.18-MGGP-Maiden- Ore-Reserve-FINAL.pdf	10 years	48.7Mt @ 0.9g/t for 1.5Mkoz	92.6%	5.0	1,380	138	828 _{5%}	260	N/A	1,529	1.9 (Pre-tax)
Katanning	Ausgold	Page 2, 3, 28 - 01/08/22 'Ausgold delivers 1.28 Moz Maiden Ore Reserve at Katanning' - https://www.investi.com.au/api/announcements/auc/ff9df 674-522.pdf	11 years	32Mt @ 1.3g/t for 1.3Moz	90.4%	3.0	1,155	105	515 _{5%}	225	51%	1,481	1.7 (Post-tax)
Mandilla	Astral Resources	Page 4, 5, 10 - 21/09/23 'Mandilla Gold Project - Positive Scoping Study' - https://www.investi.com.au/api/announcements/aar/286f 2649-b5a.pdf	11 years	26.5Mt @ 1.0g/t for 0.9Moz	95.7%	2.5	845	108	442 _{8%}	123	73%	1,648	0.75 (Pre-tax)
Murchison (A\$3,250/oz case)	Meeka Metals	Page 2, 3, 6, 11, 45 - 31/12/24 Murchison Gold Project Definitive Feasibility Study' - https://www.investi.com.au/api/announcements/mek/da7 aed63-41a.pdf	9 years	12.9Mt @ 3.0g/t for 1.2Moz	97.5%	0.5	390	43	348 _{8%}	44	103%	1,804	0.7 (Pre-tax)
Apollo (A\$2,750/oz case)	Saturn Metals	Page 5, 6, 10 - 17/08/23 'Apollo Hill Preliminary Economic Assessment' - https://saturnmetals.com.au/wp- content/uploads/2023/08/230807-Apollo-Hill- Preliminary-Economic-Assessment.pdf	10 years	93.9Mt @ 0.5g/t for 1.2Moz	75.0%	10	1,224	122	390 _{7%}	304	30%	1,852	2.8 (Pre-tax)
Ravensthorpe	Medallion Metals	Page 1, 3, 16 - 23/10/23 PFS demonstrates technical and commercial viability of RGP' - https://wcsecure.weblink.com.au/pdf/MM8/02728270.pdf	9.2 years	13.9Mt @ 1.8g/t for 0.8Moz	95.6%	1.5	777	85	N/A	163	N/A	1,577	3.0 (Post-tax)
Cardinia	Kin Mining	Page 2, 3, 9 – 30/8/19 'Pre-feasibility Study and Updated Ore Reserve for Cardinia' - https://www.kinmining.com.au/wp- content/uploads/2020/02/190830-PFS-and-Updated- Ore-Reserve-for-CGP.pdf	8.2 years	18.2Mt @ 1.4g/t for 0.8Moz	92.4%	1.5	368	45	118 _{8%}	77	29%	\$1,442	2.4 (Pre-tax)
Gum Creek (A\$2,900/oz case)	Horizon Gold	Page 2, 5 – 20/3/24 'Compelling Gum Creek Scoping Study' - https://wcsecure.weblink.com.au/pdf/HRN/02786933.pdf	10 years	24.5Mt @ 1.1g/t for 0.9Moz	95.1%	2.4	888	84	904	239	46%	\$1,931	3.0 (Pre-tax)



Select Significant Lady Julie Gold Project Drill Results

Hole	Easting (MGA)	Northing (MGA)	From (m)	To (m)	Width (m)	Gold (g/t)	Туре
MLJDD015	432405	6826340	130	175	45	2.65	Core
MLJDD016	432487	6826310	145	175	30	5.53	Core
MLJDD031	432536	6826310	198	218	21	5.37	Core
MLJDD032	432723	6826442	107	116	8.7	15.32	Core
MLJDD033	432908	6826500	408	433	25	3.01	Core
MLJDD034	432643	6826400	151	158	6.8	12.06	Core
MLJDD039	432800	6826560	567	593	26	2.49	Core
MLJDD042	432664	6826610	317	340	23	6.29	Core
MLJDD048	432755	6826610	386	411	25	3.86	Core
MLJRC679	432511	6826310	94	148	54	1.95	1m splits
MLJRC736	432465	6826284	78	126	48	2.12	1m splits
MLJRC779	432455	6826345	173	284	111	1.76	1m splits
MLJRC789	432500	6826380	91	229	138	2.25	1m splits
MLJRC801	432450	6826260	192	248	56	1.37	1m splits
MLJRD802	432580	6826380	196	264	68	1.61	1m splits
MLJRC804	432495	6826610	208	276	68	1.43	1m splits
MLJRC805	432570	6826760	216	236	20	3.44	1m splits
MLJRC806	432690	6826346	180	306	126	2.82	1m splits
		including	244	306	62	4.09	1m splits
LWE03	432437	6826392	156	198	42	4.62	1m splits
MLJRC806	432690	6826346	180	306	126	2.82	1m splits
MLJRCD826	432600	6826310	270.5	300	29.5	2.81	Core
MLJDD017	432510	6826260	160	191.6	31.6	3.51	Core
MLJRC738	432383	6826338	96	157	61	3.56	1m splits



Lady Julie North 4 – Updated Mineral Resource Estimate

Lady Julie North 4 is one of the largest, highest-grade, open pit projects in Australia. Ongoing drilling shows down dip continuity of the main lode down to 1000m.

Highlights¹

- Recent drilling is targeting an indicated underground resource for this portion of the LJN4 deposit. Drill hole MLJDD059 has returned intercepts wider than nearby drilling and should provide a lift in expected ounces defined in this.
- 76m at 2.4g/t from 435m, incl 30m at 3.46g/t from 471m (MLJDD059)
- Other targets are within the regional gold rich 32km Chatterbox shear where some recent RC drilling has been completed. This regional shear contains our LJN4 and Mt Jumbo and neighbouring deposits Wallaby, Apollo and Beasley Creek.

Lady Julie North 4 Composite cross section

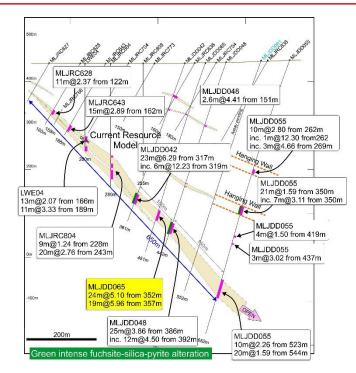


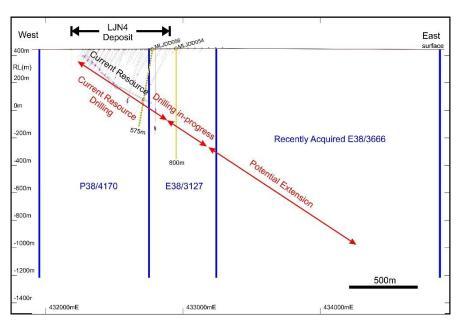
Figure: Composite section for LJN4 central area showing high-grade dipping gold zone containing resource model outline and MLJDD042, 48, 55, 65 Being part of a very large 650m down dip mineralised footwall zone.

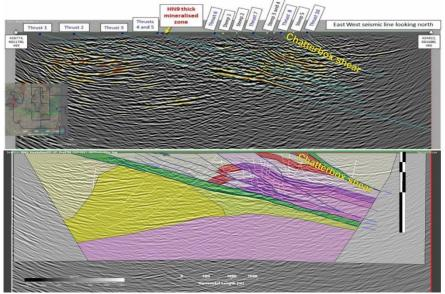


Lady Julie North 4 – Resource Upside Potential

New tenement E38/3666 purchased covers the eastern potential down dip extension of Lady Julie North 4 down to 2km. 2D seismic also shows persistent thrust zones that correlate with the Chatterbox Shear

Both Drilling and Seismic Show the Potential for LJN4 to Continue to 1.0 to 1.5km Depth







Lady Julie Gold Project Update – Summary

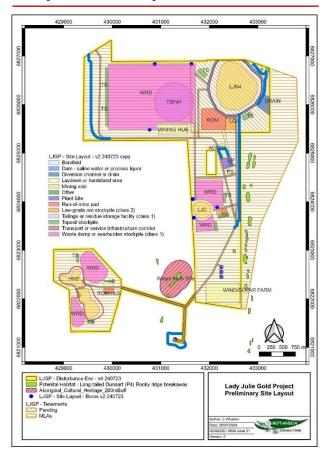
Project Description

- 17km SW of Laverton, WA with direct access from Old Laverton Road
- Project includes:
 - 3 open pits
 - 1 processing plant
 - Support infrastructure and administration building
- Project design has focused on modularity and ~10-year mine life
- Mining schedules structured to maximise early ore flow and reduce working capital requirements

Lady Julie Gold Project Available Resource¹

Deposit	Million Tonnes	Contained Oz
Indicated		
Lady Julie North 4	18.20	1,247,000
Lady Julie Central	0.79	50,200
Hawks Nest 9	2.00	82,800
Total	20.99	1,380,000
Inferred		
Lady Julie North 4	5.40	299,000
Lady Julie Central	0.54	22,000
Hawks Nest 9	1.18	47,600
Total	11.32	386,600
Total		
Lady Julie North 4	23.60	1,546,000
Lady Julie Central	1.33	72,200
Hawks Nest 9	3.18	130,400
Grand Total	28.11	1,748,600

Lady Julie Gold Project



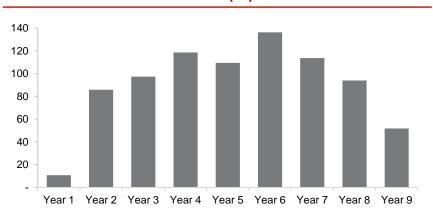


Lady Julie Gold Project Update – Economics

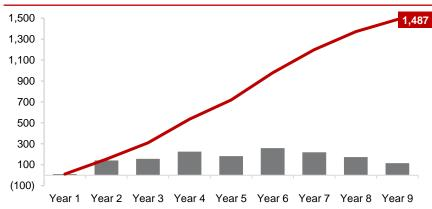
Key Economic Metrics¹

Measure		March PFS	Updated PFS
Gold Price	A\$/oz	\$2,800	\$3,200
Life of Mine (LOM)	Years	9	8
LOM EBITDA	A\$M	\$982	\$1,487
EBITDA Margin (LOM)	%	49%	57%
AISC (LOM)	A\$/oz	\$1,445	\$1,386
Pre-tax Free Cash Flow (LOM)	A\$M	\$881	\$1,369
Pre-tax NPV ₈	A\$M	\$547	\$925
Pre-tax IRR	%	\$85	135%

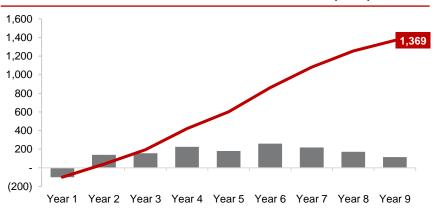
Annual Gold Production Profile¹ (oz)



Annual and Cumulative EBITDA¹ (A\$M)



Annual and Cumulative Pre-tax Free Cash Flow¹ (A\$M)



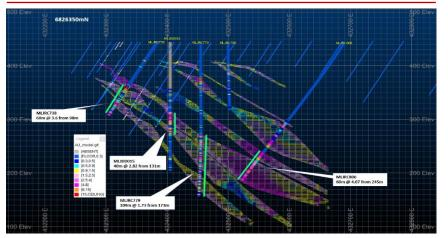


Lady Julie Gold Project Update - Resource and Mining

Resource Overview

- Regional geology comprises an extensive sequence of mafic volcanics containing a folded series of ultramafics, chert, shale and sedimentary carbonate, heavily intruded by felsic porphyry dykes and sills
- Lady Julie North 4 consists of well defined, continuous shallow dipping stacked lodes
- Open at depth with resource extension drilling continuing. Four holes averaging 600m are being completed.

Cross Section Through Lady Julie North 4



Mining Overview

- Conventional load and haul open pit operation involving 3 main pits with a maximum depth of ~350m (Lady Julie North 4)
- Open pits mined using a 5m nominal bench height with two 2.5m flitches in ore (5m in waste)
- Study based on \$3,200/oz pit shell with 24m ramp to permit 2-way 150t truck traffic narrowing to 15m in bottom 60m
- Processing ore cut off grade 0.43g/t and 0.31g/t for stockpiling
- ~87% mill feed from Lady Julie North 4

Key Mining Assumptions¹

	Units	Updated PFS
Waste Volume	MBCM	79.2
Ore Volume	MBCM	6.3
Total Material Volume	MBCM	85.6
Strip Ratio	X	12.5
Ore Tonnes	Mt	16.0
Ore Grade	g/t	1.71
Ore Mining Recovery	%	95%
Dilution	%	15%
Average Workforce	FTE	100



Lady Julie Gold Project Update - Processing

Processing Overview

- Enlarged 2.2 Mtpa nameplate capacity utilising conventional gravity and CIL processing facility
- 2 stage crusher feeding single 3.6MW ball mill with hydrocyclones to achieve an ore size at P80 of 106µm
- Excellent metallurgical characteristics achieving 92.6% average life of mine recovery
- Modular design to simplify transport and construction

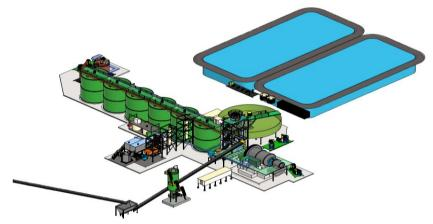
Processing Summary

	Units	Updated PFS
Nameplate Capacity	Mtpa	2.2
Mill Availability	%	90%
Crusher Availability	%	65%
Leach residence time	Hr	12.0
Total Ore Processed	Mt	16.0
Average Processed Grade	g/t	1.71
Average Recovery	%	92.6%
Ounces Processed	Koz	883.1
Ounces Recovered	Koz	817.4
Average Workforce	FTE	47

Processing Plant Capital Cost Estimate (A\$M)

	PFS
EPC & Project Management	6.9
Plant and Spares	55.8
Services	2.0
Commissioning	1.5
Contingency	8.2
Total	74.3

Processing Plant Layout





Lady Julie Gold Project Update – ESG

A commitment to environmental sustainability, resource efficiency and diversity



- Innovative tailings dam design utilising depleted pit and neutralised tailings
- ✓ Solar / hybrid power generation to reduce carbon footprint
- Maximised water recycling and resource efficiency



- Focus on safety, diversity and inclusivity
- ✓ Local accommodation in Laverton to maximise social benefits
- Prioritising local suppliers, workers and contractors



- ✓ Strong Board governance to align Company and shareholder interests.
- ✓ Effective Board structure and oversight to enable ESG management
- ✓ Focus on incorporating sustainability into asset planning from the outset



Total Mineral Resource by Deposit at a 0.5g/t Cutoff ¹

Deposit	Tonnes	Grade (g/t Au)	Contained Oz
Lady Julie North 4			
Indicated	18,203,610	2.13	1,247,108
Inferred	5,412,772	1.68	292,9642
Total	23,616,382	2.03	1,540,072 ²
Lady Julie Central			
Indicated	792,000	1.97	50,200
Inferred	541,600	1.26	22,000
Total	1,333,600	1.68	72,200
Hawks Nest 9			
Indicated	1,995,000	1.29	82,800
Inferred	1,182,000	1.25	47,600
Total	3,177,000	1.28	130,400
Hawks Nest 3 & 5, Mount Ju	mbo and Homeward Bound		
Indicated	837,400	0.94	25,230
Inferred	4,193,700	1.15	155,160
Total	5,031,100	1.12	180,390
Grand Total	33,158,082	1.80	1,923,062





Magnetic Resources NL (ASX:MAU)
Level 1, 44A Kings Park Road

West Perth WA 6005

Web: www.magres.com.au

Investor Enquiries:

George Sakalidis Managing Director george@magres.com.au

+61 411 640 337