
2024 ANNUAL GENERAL MEETING

PLATO INCOME MAXIMISER LIMITED ASX: PL8

19 November 2024



Agenda

01 Chairman's Address 02 Formal Business

03 Investment Manager Update 04 Questions



Chairman's Address

Mr Jonathan Trollip



PL8 Overview

PLATO INCOME MAXIMISER LIMITED

First and only
Australian Listed
Investment Company
(LIC) paying monthly
fully-franked dividends

Based on the investment strategy of the Plato Australian Shares Income Fund

Designed specifically with retiree investors in mind (pension phase superannuation or low tax individual)

Ticker: PL8

Listing date: 5 May 2017

Net Assets*: \$837m



Performance

Performance	30 June 2024	31 October 2024
Portfolio Performance ¹ (total return since inception ⁴)	9.6% p.a.	10.0% p.a.
Distributed Dividends ² (paid to shareholders since inception ⁴)	7.6% p.a.	7.6% p.a.
TSR Performance ^{3,5} (since listing date ⁴)	6.9% p.a.	7.0% p.a.



¹Past performance is not a reliable indicator of future performance. Portfolio Performance is quoted in AUD net of portfolio related fees, costs and taxes. Total return includes franking credits and special dividends.

²Calculated as monthly dividends paid to shareholders (including franking credits) divided by average month-end share price since inception date.

³ Change in the share price adjusted for any dividends paid during the period. It does not include any impact shareholders received from owning options issued as part of the IPO.

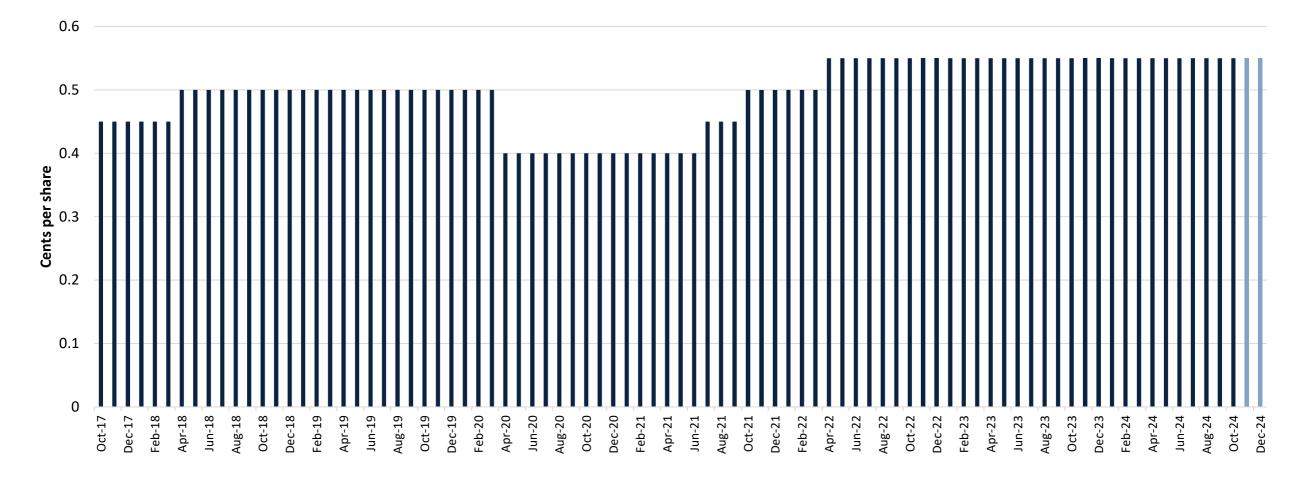
 $^{^4}$ 28 April 2017 for inception date; 5 May 2017 for ASX listing date.

⁵ TSR excludes the benefit of franking credits, assisting to explain the difference to portfolio performance which includes franking.

Dividend Update

MONTHLY DIVIDENDS STABLE AT \$0.0055 PER SHARE¹

Monthly Dividends

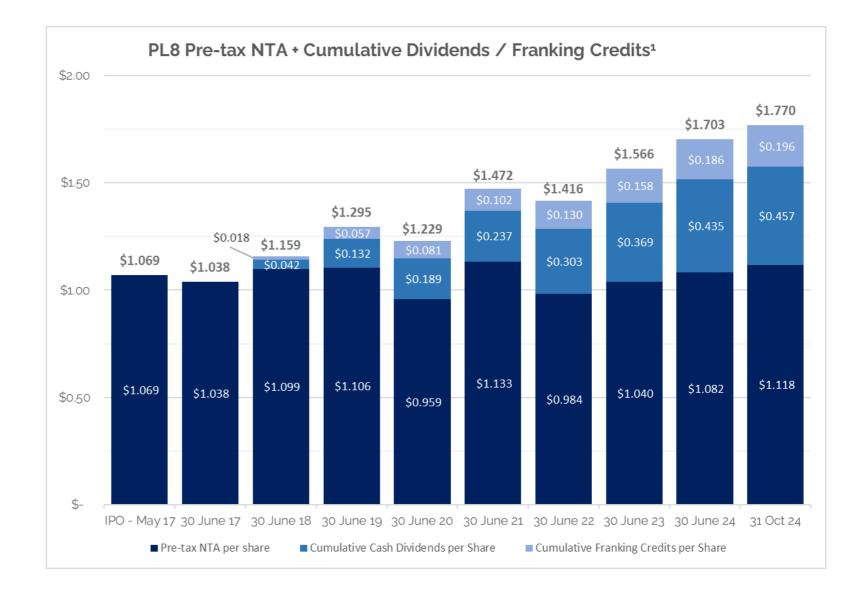




Growth and Distributed Dividends

SINCE INCEPTION RETURN DRIVERS

- Looking back since the IPO of the Company to today:
 - Pre-tax NTA is slightly higher over this period, indicating the relatively low returns from Australian shares
 - Distributed dividends paid to shareholders
 (plus franking credits) have been the
 primary driver of returns over the period,
 highlighting the importance of income
 (and franking) in generating total
 shareholder returns





Share price trades at a premium to NTA

PL8 SHARE PRICE V NTA



Source: Iress, Plato Investment Management

 $Source: Plato, IRESS.\ Past\ performance\ is\ illustrative\ only\ and\ not\ indicative\ of\ future\ performance.$

PL8 - IPO vs Now

Category	IPO (5 May 2017)	$ m Now^1$
Net Assets	\$326m	\$837m
Number of Shareholders	5,618	12,568
Liquidity ²	\$6.8m	\$21.8m
Annual running costs ³	0.18% p.a.	0.10% p.a.



¹31 October 2024 unless otherwise stated

² Source: ASX, calculated as the average monthly transacted value for the 12-month period between May 2017 – April 2018 and November 2023 to October 2024.

³ Source: Values for 'IPO' and 'Now' calculated as total expenses excluding management fees (0.8% p.a.) and income tax expense from FY2018 and FY2024 annual reports respectively, divided by average monthly net assets for each respective financial year.

Mr Jonathan Trollip



Financial statements and reports

Consideration of financial statements and reports



Resolution 1

Adoption of the Remuneration Report

To consider and, if thought fit, to pass the following resolution as an ordinary resolution:

"That the Remuneration Report of the Company for the financial year ended 30 June 2024 be adopted"



Resolution 1 - proxies

Shares Voted			
For	12,010,410	81.07%	
Open	1,384,743	9.35%	
Against	1,419,898	9.58%	
Abstain		235,164	



Resolution 2

Re-election of Jonathan Trollip as a director

To consider and, if thought fit, to pass the following resolution as an ordinary resolution:

"That Jonathan Trollip, who retires by rotation in accordance with rule 6.7 of the Company's Constitution and, being eligible, offers himself for re-election, be re-elected as a director of the Company"



Resolution 2 - proxies

Shares Voted			
For	13,736,055	88.94%	
Open	1,353,018	8.76%	
Against	355,175	2.30%	
Abstain		130,385	



Resolution 3

Re-election of Katrina Onishi as a director

To consider and, if thought fit, to pass the following resolution as an ordinary resolution:

"That Ms Katrina Onishi, who retires by rotation in accordance with rule 6.7 of the Company's Constitution and, being eligible, offers herself for re-election, be re-elected as a director of the Company"




Resolution 3 - proxies

Shares Voted			
For	13,647,308	89.32%	
Open	1,420,740	9.30%	
Against	211,654	1.39%	
Abstain		295,471	

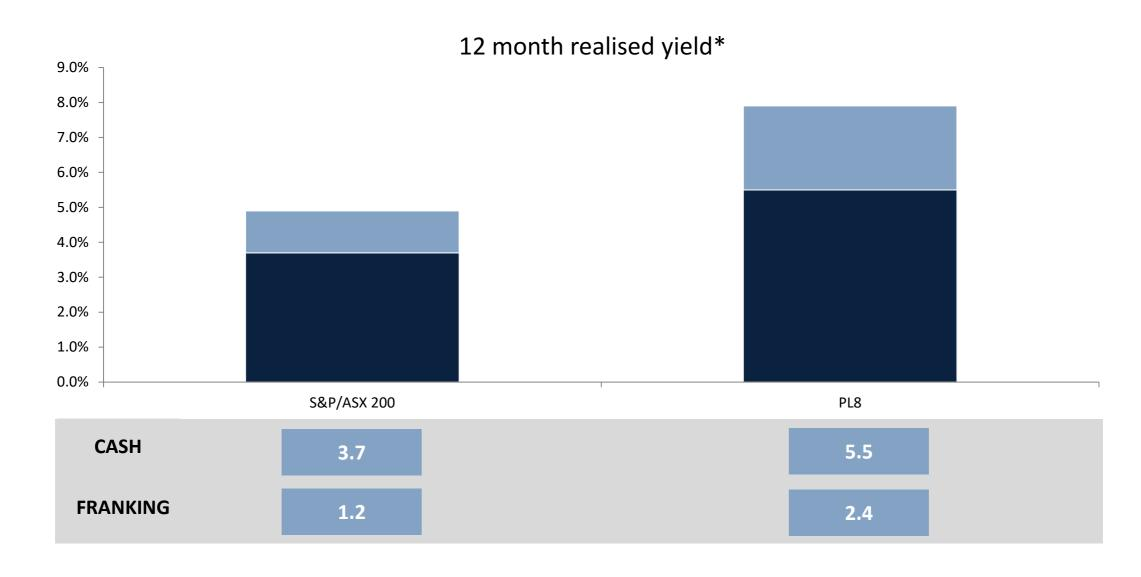


Investment Manager Update

Dr Don Hamson

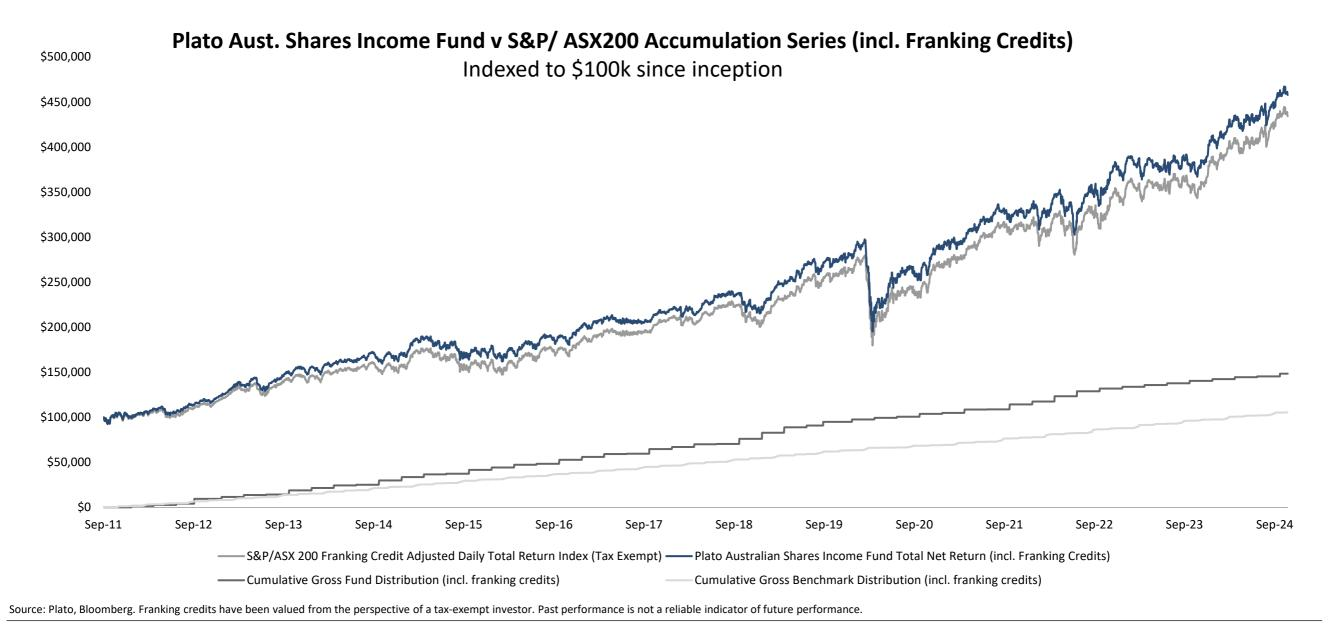


PL8 delivering high income



^{*}to 31 October 2024, Plato, Bloomberg

Chart of Plato Income Performance – to 31 Oct 2023





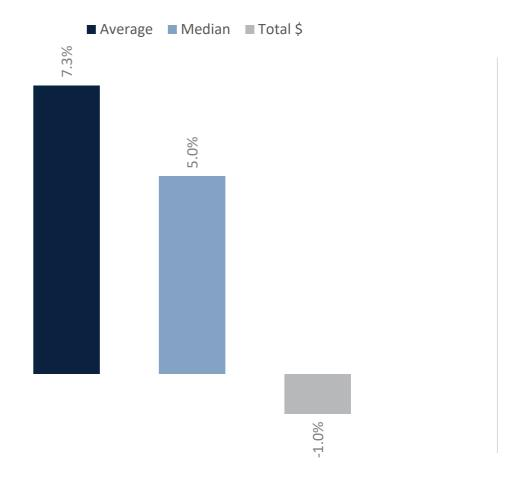
Results season August 2024 - Dividends

DIVIDENDS UP, \$ VALUE DOWN

- \$35.1bn in dividends have been declared so far v \$35.4B last year.
- Strong dividend increases:
 - Insurance Australia (89%), QBE Insurance (71%) and Suncorp (63%) in financials.
 - AGL Energy (52%) and Origin Energy (38%) in utilities.
 - Evolution (150%), Ramelius (150%) and Northern Star (61%) in gold resources.
 - Special Divs: JB Hi-fi, Woolworths and Super Retail

- Dividend Cuts in resources: Pilbara (100%), Mineral Resources (100%) and Whitehaven (69%)
- Other Major Cuts: Tabcorp (70%), Magellan Financial (49%), Orora (44%) and Seek (30%).
- 58% of companies increased dividends, 10% had flat dividend and 32% reduced dividends.

AUG 2024 CHANGE IN DIVIDENDS PCP



Source: Plato, Bloomberg, S&P/ASX 200

* Plato estimates

Reporting Season Analysis



WESTPAC



- Decent result, 2H FY24 Cash NPAT of \$3,648m, up 9% vs 1H FY24.
- Interim Dividend 76c vs 72c last year, up 5.6%. No special div. Equates to 6.6% (7.3% incl. special in May) annual gross yield after recent strong performance.
- Payout Ratio 73% of FY24 Earnings
- 2H Core Net Interest Margin rose 3bps over the half. CET1 Capital Ratio = 12.5% (increase of 0.1%). Announced another \$1bn buyback in addition to \$0.7bn to go.
- Credit impairment charge of \$175m (4bps) was highlight. Mortgages growth at 1.2x system.

Reporting Season Analysis

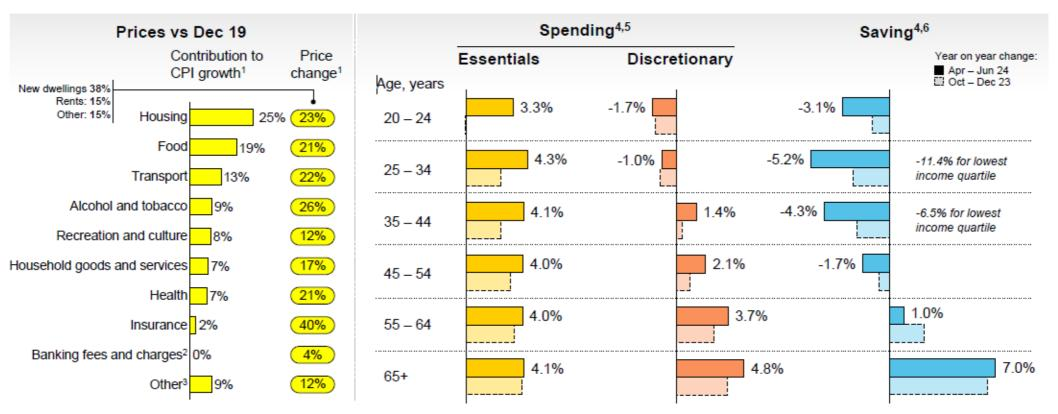


CBA

Cost of living impacts unevenly felt

Last six months even tougher for younger customers





^{1.} Source: ABS, as at June 2024. 2. Reported by ABS as deposit and loan facilities (direct charges). 3. Including education, stamp duty and conveyancing, clothing and footwear, communication.
4. Per customer. For spending 13 weeks to end of quarter, for saving the average balance as at end of quarter. Consistently active card customers and CBA brand products only. 5. Spending based on consumer debit and credit card transactions data (excluding StepPay). 6. Includes all forms of deposit accounts (transaction, savings and term) and home loan offset and redraw balances. Trimmed mean excluding top and bottom 5% of customers within each age band. Income quartile calculated across all ages based on customers with income payments to CBA accounts in the 13 weeks to 30 June 2024, considering salary, wages and government benefits.

7

Reporting Season Analysis

JB HI-FI

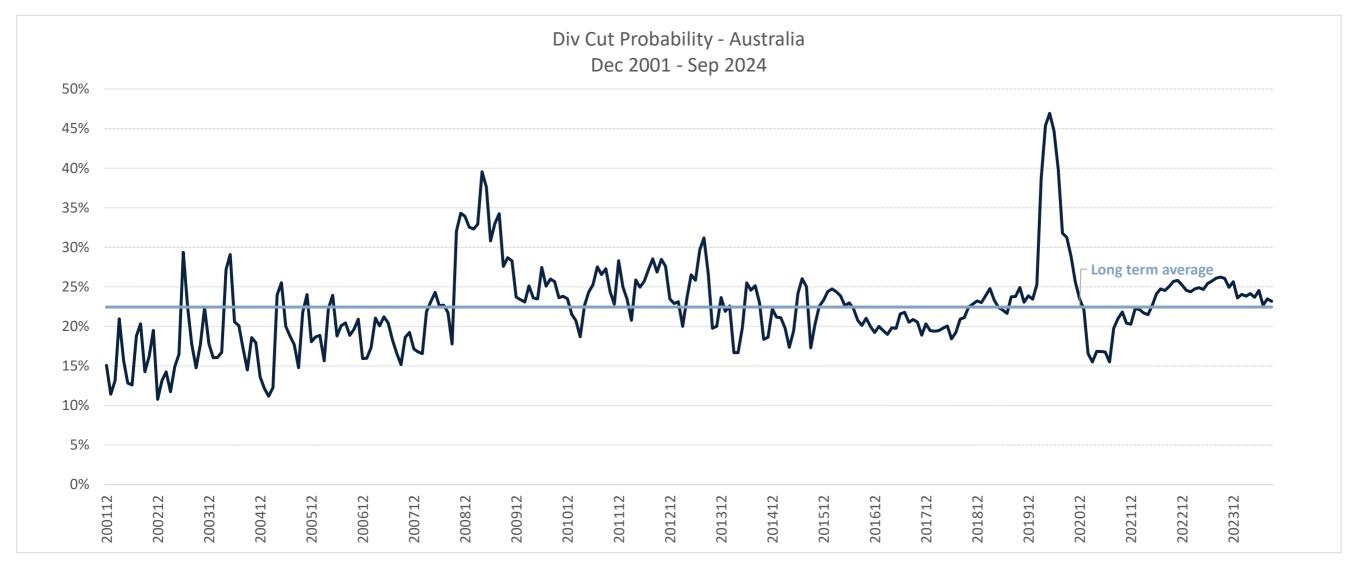




- FY24 sales down 0.4%, EPS down 16.4% but 4% above expectations. Driven by strong performance at JB Hi-fi Australia.
- Final Dividend 183c including 80c special dividend vs 115c last year (59% increase albeit underlying div was 10% cut). Equates to 6.5% annual gross yield (5.0% underlying). 85% payout ratio.
- July sales growing strongly with management sounded confident:
 - − JB Aust : up 5.6% vs FY24.
 - − JB NZ : up 12.2% vs FY24.
 - The Good Guys: up 2.7% vs FY24.

Dividend outlook within normal range

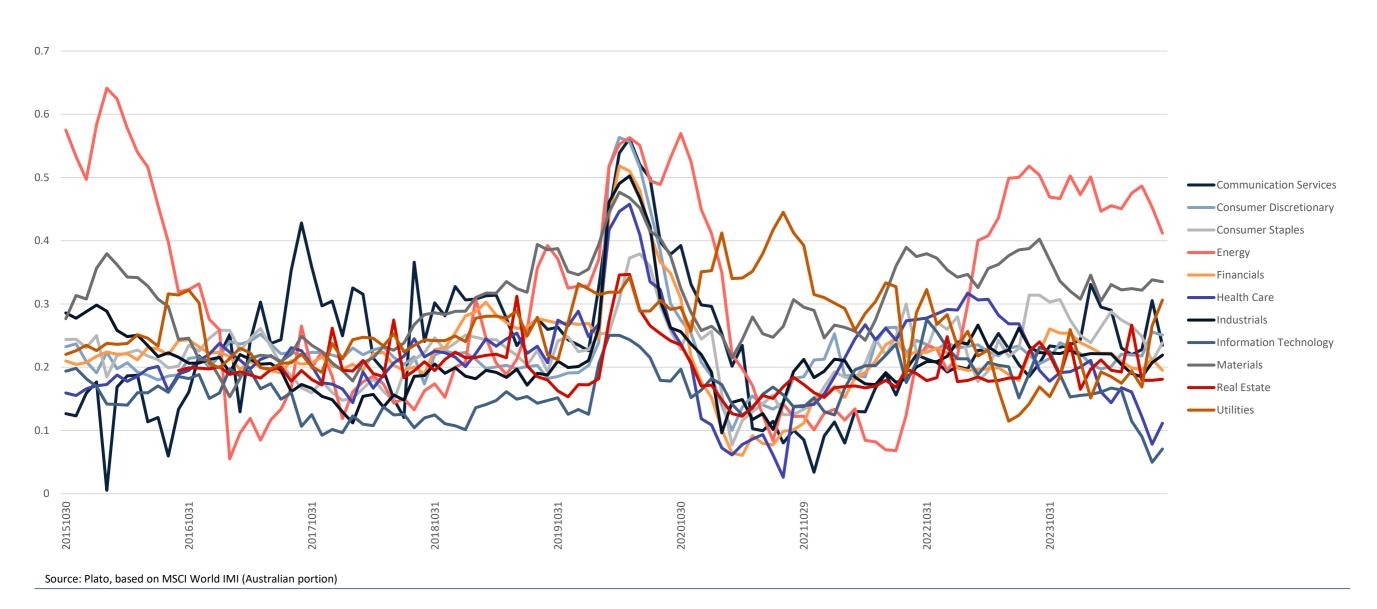
AVERAGE % CHANCE OF DIVIDEND CUTS FOR AUSTRALIAN MARKET



Source: Plato, based on MSCI World IMI (Australian portion)

Dividend outlook by sector

AVERAGE % CHANCE OF DIVIDEND CUTS FOR AUSTRALIAN MARKET



Conclusion



Caution: Valuations have largely factored in the next move in interest rates (down)

Yields lower than average



Optimism: Dividends are still strong

- Plato dividend cut model back to average
- Strong dividends from financial stocks
- Active fund management critical in delivering income, total return & avoiding dividend traps



Questions

Mr Jonathan Trollip Dr Don Hamson



Disclaimer

Note: Past performance is not a reliable indicator of future performance.

About this presentation

This communication has been prepared by Plato Income Maximiser Limited ABN 63 616 746 215 (PL8) and Plato Investment Management Limited AFSL 504616 ABN 77 120 730 136 (Plato), the investment manager of PL8. While neither PL8 nor Plato has any reason to believe the information is inaccurate, the truth or accuracy of the information cannot be warranteed.

The offer of shares in PL8 under the share purchase plan referenced in this presentation (SPP) is made to PL8 shareholders who, at 7:00pm (Sydney time) on Monday, 20 November 2023, were registered as holders of PL8 shares and whose address on PL8's share register was in Australia or New Zealand (excluding those who are in the United States or acting for the account or benefit of a person in the United States).

This presentation is for information purposes only and does not constitute or form part of an offer, invitation, advice or recommendation with respect to the issue, purchase or sale of any shares in PL8. The Company does not hold an Australian Financial Services Licence (AFSL) under the Corporations Act. Accordingly, offers in respect of the SPP will be made under an arrangement with the holder of an AFSL under Section 911A(2)(b) of the Corporations Act.

Use of funds

The proceeds raised from the SPP will be invested via the Plato Australian Shares Income Fund, Plato Fund, Plato will, in its capacity as manager of the Plato Fund, invest these funds in accordance with PL8's investment objectives.

Section 4 of the prospectus issued by PL8 dated 8 August 2019 (Prospectus) explains PL8's investment strategy and investment objectives as well as PL8's investment structure.

Disclosure material and investment risk

This presentation contains general information only and is not intended to be financial product advice. It does not take into account any person's (or class of persons) investment objectives, financial situation or particular needs, and should not be used as the basis for making investment, financial or other decisions. The information in this presentation is not intended as a securities recommendation or statement of opinion intended to influence a person or persons in making a decision in relation to investment.

Section 6 of the Prospectus describes the key risks associated with an investment in PL8, PL8's investment strategy and other risk factors. Potential investors should refer to PL8's ASX announcements, including the Prospectus, and seek advice from a financial, investment or other adviser before deciding whether an investment in PL8 is suitable for them.

Disclaimer

Any opinions or forecasts reflect the judgment and assumptions of Plato, PL8 and its representatives on the basis of information at the date of publication. Past performance is for illustrative purposes and is not indicative of future performance. Neither PL8, Plato nor any related or associated companies guarantees the performance of PL8, the return of investor's capital or any specific rate of return. To the maximum extent permitted by law, none of Plato and PL8, its related bodies corporate, shareholders or respective directors, officers, employees, agents or advisors nor any other person accepts any liability, including, without limitation, any liability arising out of fault or negligence for any loss arising from the use of information contained in this communication.

The information in this presentation remains subject to change without notice. PL8 and Plato reserve the right to withdraw the SPP or vary the timetable, without notice.

Not for distribution or release in the United States

This presentation does not constitute an offer to sell, or the solicitation of an offer to buy, any securities in the United States. The shares in PL8, including the new shares offered under the SPP, have not been nor will be registered under the U.S. Securities Act of 1933 (the Securities Act) or the securities laws of any state or other jurisdiction of the United States. The distribution of this presentation (including an electronic copy) outside Australia may be restricted by law. If you come into possession of this presentation, you should observe such restrictions and should seek your own advice on such restrictions.



Thank you for joining us for our AGM

PL8 shareholder enquiries

For general information about your shareholding please contact the Share Registry Automic:

T: 1300 288 664

E: hello@automicgroup.com.au

For investment enquiries please contact Pinnacle

T: 1300 010 311

E: invest@plato.com.au

