

#### Disclaimer

This Presentation ("Presentation") has been prepared by X2M Connect Limited (Company). You must read and accept the conditions in this notice before considering the information set out in or referred to in this Presentation. If you do not agree, accept or understand the terms on which this Presentation is supplied, or if you are subject to the laws of any jurisdiction in which it would be unlawful to receive this Presentation or which requires compliance with obligations that have not been complied with in respect of it, you must immediately return or destroy this Presentation and any other confidential information supplied to you by the Company. By accepting this document, you acknowledge and agree to the conditions in this notice and agree that you irrevocably release the Company from any claims you may have (presently or in the future) in connection with the provision or content of this Presentation. Statements in this Presentation are made only as at 29 April 2022 and the information in this Presentation remains subject to change without notice. The information in this Presentation is of a general nature and does not purport to be complete, nor does it contain all the information which a prospective investor may require in evaluating a possible investment in the Company or that would be required in a prospectus or product disclosure statement prepared in accordance with the requirements of the Corporations Act. Certain market and industry data used in connection with this Presentation may have been obtained from research, surveys or studies conducted by third parties, including industry or general publications. Neither the Company nor its representatives have independently verified any such market or industry data provided by third parties or industry or general publications, and they take no responsibility for it.

No representation or warranty, express or implied, is made by any person as to the fairness, accuracy, completeness or correctness of the information, opinions and conclusions contained in this Presentation. This Presentation does not purport to summarise all information that a recipient should consider when making an investment decision and should not form the basis of any decision by a recipients. Recipients should carry out their own investigations and analysis of the Company and verify the accuracy, reliability and completeness of the information contained in this Presentation or any other form of communication to which the recipient is permitted access in the course of evaluating the Company.

#### Not an offer

This Presentation is for information purposes only and is not a prospectus, disclosure document, product disclosure statement or other offering document under Australian law or any other law (and will not be lodged with the Australian Securities and Investments Commission (ASIC)). This Presentation does not constitute investment or financial product advice (nor tax, accounting or legal advice) or any recommendation to acquire shares of the Company and does not and will not form any part of any contract for the acquisition of shares of the Company.

#### Not financial product advice

This Presentation is for informational purposes only and is not a financial product or investment advice or recommendation to acquire any securities in the Company (or any new holding company of the Company) and does not take into consideration the investment objectives, financial situation or particular needs of any particular investor. Recipients of this Presentation should make their own assessment of an investment in the Company and should not rely on this Presentation. Recipients should conduct their own research into the financial condition, assets and liabilities, financial position and performance, profits and losses, prospects and business affairs of the Company and its business, and the contents of this Presentation. Recipients should seek legal, financial, tax and other advice appropriate to your jurisdiction. Cooling off rights do not apply to the acquisition of X2M Connect Limited Shares.

#### Investment risk

An investment in Shares is subject to known and unknown risks, some of which are beyond the control of the Company, including possible loss of income and principal invested. The Company does not guarantee any particular rate of return or the performance of the Company nor does it guarantee the repayment or maintenance of capital or any particular tax treatment.

#### Past and future performance

Past performance information given in this Presentation is given for illustrative purposes only and should not be relied upon as (and is not) an indication of future performance.

This Presentation may contain certain forward-looking statements with respect to the financial condition, operations and business of the Company and certain plans and objectives of the Company. Forward-looking statements can be identified by the use of forward-looking terminology, including, without limitation, the terms "believes", "estimates", "anticipates", "expects, "predicts", "intends", "plans", "targets", "aims", "outlook", "guidance", "forecasts", "may", "will", "would", "could" or "should" or, in each case, their negative or other variations or comparable terminology. These forward-looking statements include all matters that are not historical facts. Such forward looking statements involve known and unknown risks, uncertainties and other factors that because of their nature may cause the actual results or performance of the Company to be materially different from the results or performance expressed or implied by such forward looking statements. Such forward looking statements are based on numerous assumptions regarding the Company's present and future business strategies and the political and economic environment in which the Company will operate in the future (including in respect of the COVID-19 pandemic, which makes all forward-looking statements highly uncertain), which may not be reasonable, and are not guarantees or predictions of future performance. No representation is made that any of these statements or forecasts will come to pass or that any forecast result will be achieved, or that there is a reasonable basis for any of these statements or forecasts.

Forward-looking statements speak only as at the date of this Presentation and to the full extent permitted by law, the Company, This document should be read in conjunction with other publicly available information such as the prospectus, available on the Company's website.

This document provides information in summary form only and is not intended to be complete. It is not intended to be relied upon as advice to investors or potential investors and does not take into account the investment objectives, financial situation or needs of any particular investor.


#### Disclaimer

To the maximum extent permitted by law, the Company and its respective advisers, affiliates, related bodies corporate, directors, officers, partners, employees and agents exclude and disclaim all liability, including without limitation for negligence or for any expenses, losses, damages or costs incurred by you as a result of your participation in an investment in the Company and the information in this Presentation being inaccurate or incomplete in any way for any reason, whether by negligence or otherwise. To the maximum extent permitted by law, the Company and its respective advisers, affiliates, related bodies corporate, directors, officers, partners, employees and agents make no representation or warranty, express or implied, as to the currency, accuracy, reliability or completeness of information in this Presentation. Statements made in this Presentation are made only as the date of this Presentation. The information in this Presentation remains subject to change without notice.



### X2M posts strong Q3 FY22 results













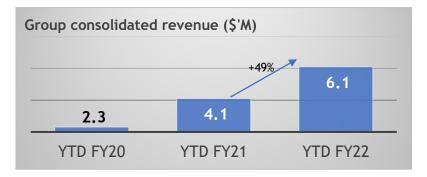
### Strategy delivering growth across key metrics<sup>1</sup>

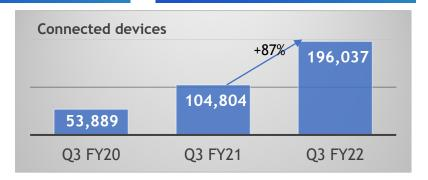
X2M has delivered strong Q1-Q3 FY22 growth in revenues, connected devices, and enterprise and government customers

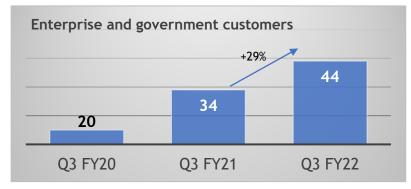


Connected devices totaled 196,037 by 31 March 2022, up 87% on 31 March 2021

Enterprise and government customers rose by 10 to 44 by 31 March 2022, up 29% on 31 March 2021







1. Some FY20 data is from the period when X2M subsidiaries were operated by a prior owner





What we do - Digitizing utilities in APAC

Water digitisation - South Korea leveraging early market entry

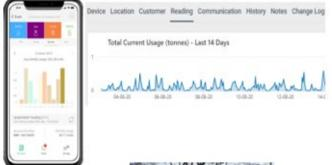
Supporting government ambitions to revolutionize water management

Servicing 19 municipalities for water monitoring and control in South Korea

Capturing new government municipalities and repeat orders from existing customers through provision of improved:

- Service to their end customers
- Safety and efficiency of data collection
- Data analytics
- Infrastructure management and leak detection
- Billing and process automation









## Gas monitoring - Japan driven by the value of data generated

Licensed deployments in Japan continue to increase at pace with compelling use cases

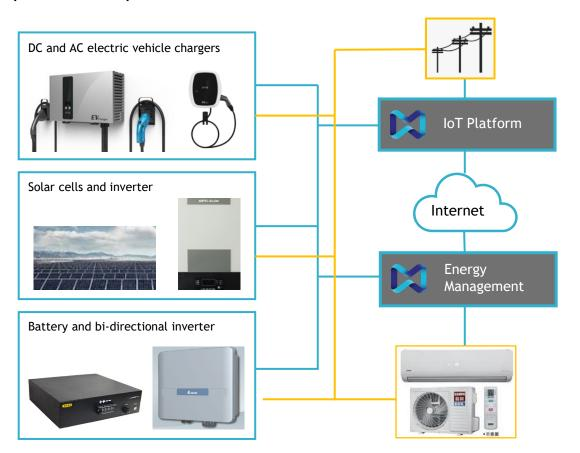
Growth in the Japanese market driven by licensing to customers monitoring gas bottles:

- centralised platform acting as point of coordination to remotely monitor usage and levels
- enterprise productivity improvement through data analytics and improved logistics management
- customisation additions to the platform to enhance gas bottle distributor appeal



## Energy management and net zero emissions - our next opportunity

X2M's energy management solution optimises energy generation, storage and usage. Plays to the strength of our patents and platform





- Connects devices
- Enables remote monitoring and control of end devices
- Leverages X2M IP
- Customer dashboard with real-time energy consumption, generation and storage analytics

### X2M's key market differentiators

- Leading edge patented platform
  - making dumb devices smart
  - distributed intelligence autonomously monitors and controls devices
  - IoT platform provides visibility, control, aggregation, predictive and pre-emptive device management
- Many devices, radios, networks operating simultaneously across short range, long range, cellular, unlicensed communications and radio networks
- Maintain patent portfolio building on > 60
   patents with 5 additional applications pending
- Competitive advantage few competitors with the same capabilities







Strategy

Negotiating very competitive hardware prices

Incumbency drives repeat purchases

Increased market penetration

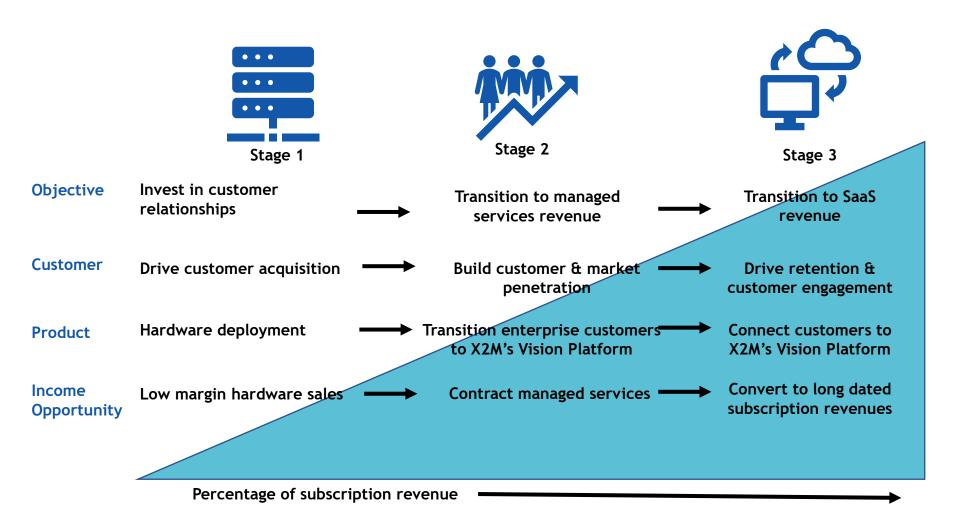
Future annual recurring SaaS revenue

#### X2M commercial strategy

- X2M strategy starts with investment for growth:
  - Secure initial sales of hardware and services to gain a toehold in each customer's total addressable market (TAM) - margins tend to improve with future orders
  - Investment in sales and marketing resources costs exceed revenue growth losses (current stage)
  - Leverage incumbency to drive repeat orders, expansion into each customer's TAM, SaaS revenues Y2+ and referral to other customers
  - Use hardware sales to lock in future recurring higher margin SaaS platform revenues
  - As SaaS recurring fees become a larger and increasing proportion of total revenues they drive future profitability

#### X2M well into stage 2 - on cusp of software scale

Conversion of customers to SaaS contracts commenced



### 5 core pillars of the X2M strategy



# Consolidate strong position in existing markets

- South Korea adding more municipalities
- Japan aggressively grow connected devices
- Taiwan expand into adjacent verticals
- China commercialise
- Existing customers
   to be a
   significant source
   of revenue growth



## Expand into compatible verticals in existing markets

- Remote battery energy monitoring
- Integrated sustainable energy management



## Continue development of SaaS business

- Replicate model implemented in Japan within other markets
- Maintain market leading IoT platform offering with high customer focus



## Expand into new geographies

- China Proof of concepts (POCs) completed, initial hardware contracts as reseller leverage nowcompleted POCs
- Exploring
   Australian energy market
- Watching brief on other APAC markets



### Manage margin and cash burn

- Strong focus on operational and financial controls and efficiency
- Tight opex management
- Cash burn reductions

### X2M's growth outlook is bright







3 strong quarters in FY22 lays solid foundation for further growth



Consolidate strong position in existing markets - lock in government enterprise customers with large utility client bases



Expand into compatible
verticals in existing
markets - get an
increased number of
households using the X2M
solution



Continue development of SaaS business convert all households over time to the platform



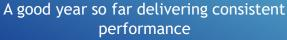
Expand into new geographies - exploring Australia's energy management space

Targeting strong growth in revenue, delivering 'stickiness' to its revenue base and setting up future SaaS revenue growth



#### Why X2M is an attractive investment proposition







The strong growth in connected devices sets X2M up well for future subscription revenues



The pipeline and customer base together with their available market suggests a sustainable growth trajectory going forwards



Exploring Australian market extension with patented technology



**Shareholder Enquiries** 

#### **Automic Pty Ltd**



hello@automic.com.au



+61 (2) 9698 5414

Media and Investor Enquiries

#### Julia Maguire



julia@thecapitalnetwork.com.au



+61 (2) 8999 3699

**Chief Executive Officer** 

Mohan Jesudason, CEO



investor.relations@x2mconnect.com



1 800 926 926 (1 800 X2M X2M)



