



## Disclaimer and Disclosure

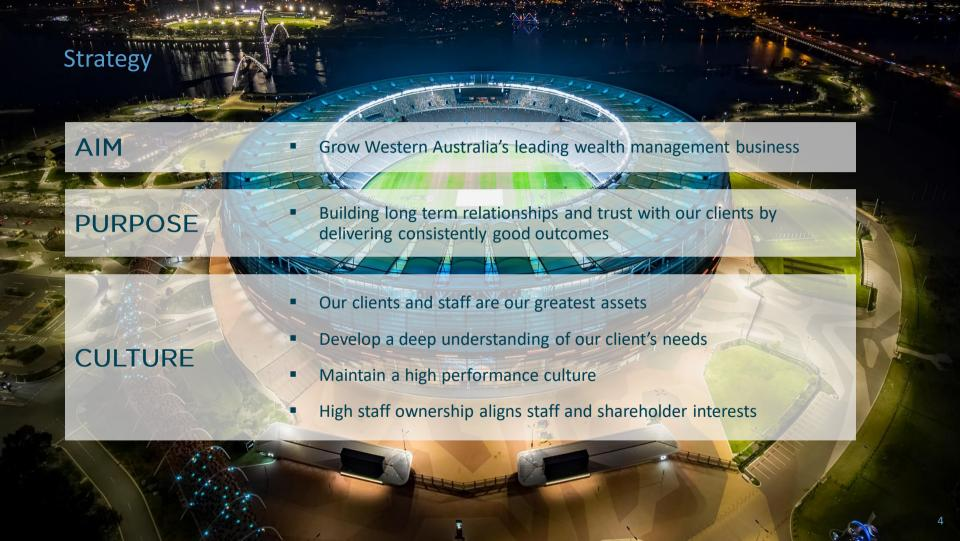
Euroz Hartleys Group Limited (EZL) and its related entities and each of their respective directors, officers and agents (together the Disclosers) have prepared the information contained in these materials in good faith. However, no warranty (express or implied) is made as to the accuracy, completeness or reliability of any statements, estimates or opinions or other information contained in these materials (any of which may change without notice) and to the maximum extent permitted by law, the Disclosers disclaim all liability and responsibility (including, without limitation, any liability arising from fault or negligence on the part of any or all of the Disclosers) for any direct or indirect loss or damage which may be suffered by any recipient through relying on anything contained in or omitted from these materials. This information has been prepared and provided by Euroz Hartleys Group Limited. To the extent that it includes any financial product advice, the advice is of a general nature only and does not take into account any individual's objectives, financial situation or particular needs. Before making an investment decision an individual should assess whether it meets their own needs and consult a financial advisor. Past performance is not an indication of future performance.

Note, all figures are expressed in Australian dollars unless otherwise stated.



# Western Australia's Leading Wealth Management Company

- 1 Western Australia's largest and most successful wealth management firm
- 2 Strategically located in the global resources hub of Western Australia
- 3 Growing and diversifying revenue streams
- 4 Strong balance sheet provides platform for growth
- 5 Solid first half FY22 results



## Solid First Half FY22



- Excellent profitability and cash generation for 1H FY2022
- Continued leverage to strong WA economy and commodity prices
- WAM Capital Limited, Westoz and Ozgrowth announced proposed merger on 23 December 2021













# Corporate Overview – Euroz Hartleys Group Limited

## **CAPITAL STRUCTURE**

A\$1.55 197M

A\$305M A\$180M

Nil

\$125M

Share price (17 Feb 22)

Shares on issue

**Market Capitalisation** 

Cash & Investments<sup>1</sup>

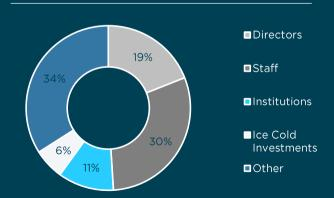
Debt

Enterprise Value<sup>2</sup>





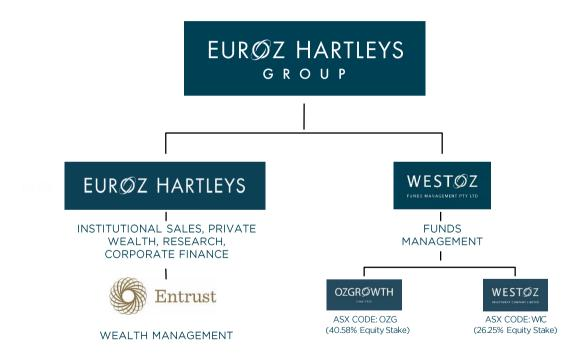
#### **OWNERSHIP**





# **Euroz Hartleys Group Limited**

## Western Australia's leading wealth management company



# **Euroz Hartleys Overview**





Largest Wealth Management Firm in Western Australia



Significant Global & Domestic Distribution Capability



+127 Stocks Under Research Coverage

## **CAPITAL RAISED**

A\$743M

M 192

1H FY22

**STAFF** 

#### **Corporate Finance**

#### 15 CORPORATE FINANCE EXECUTIVES

- Deep relationships and knowledge across WA resources and industrial sectors
- Specialising in:
  - Equity Capital Markets transactions
  - M&A Advisory
  - Strategic Corporate Advisory

#### Research

#### 9 RESEARCH ANALYSTS

- Extensive coverage of ASX small-mid cap resources, energy, mining services and WA industrial companies
- Focus on institutional quality research to a global client base
- Over 127 stocks under research

## **Institutional Sales**

#### 10 INSTITUTIONAL SALES ADVISERS

- Significant small-mid cap institutional desk with specific focus on resources, energy, mining services and WA industrials
- Long term relationships with all key domestic institutional investors
- Targeted global distribution network

## Private Wealth

#### **65 PRIVATE CLIENT ADVISERS**

- Largest private wealth desk in WA
- FUM of ~\$3.4B<sup>1</sup>
- Extensive high net worth and family office client base
- Focus on providing timely and high quality financial advice to clients

Note 1: As at 31 December 2021

## **Euroz Hartleys Commentary**

# EURØZ HARTLEYS

#### **REVENUE**

\$54.3M



FUM<sup>1</sup>

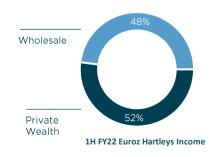
\$3.4B



- Solid first half performance
- Strong equity capital market ("ECM") raisings and brokerage revenues driving underlying cashflow and profitability
- \$743 million in announced gross ECM raisings (July 2021 – December 2021)
- Modest Advisory contribution
- Significant growth in FUM



- Entrust has a 19 year history of providing financial strategy and advice to a diverse range of clients
- Managing funds for high net worth individuals, business owners, multi-generational families, self-managed superannuation funds and "not for profit" organisations
- Relationship driven bespoke investment solutions





## Westoz Commentary



#### RFVFNUF1

\$1.5M



FUM<sup>2</sup>

\$320.6M



- Excellent performance from our significant investments in WIC and OZG - \$12.6m contribution to headline profit
- HY22 gross investment performance of:
  - 15.7% for WIC
  - 32.8% for O7G
- WAM Capital Limited, WIC and OZG announced that they have entered into Scheme Implementation Agreements<sup>3</sup>

- Westoz Funds Management manages portfolios of Australian equities on behalf of two listed investment companies:
  - Westoz Investment Company Limited (WIC)
  - Ozgrowth Limited (OZG)
- WIC and OZG have contributed \$46.2m in dividend income to Euroz Hartleys Group Limited since inception
- WIC and OZG have contributed \$114.9m in performance fee income to Euroz Hartleys Group Limited since inception
- WIC and OZG have paid \$177.8m in fully franked dividends to all shareholders since inception
- Euroz Hartleys Group owns 26.25% of WIC and 40.58% of OZG.

**WIC FUM** 

**OZG FUM** ~\$189.4M<sup>2</sup> ~\$131.2M<sup>2</sup>

Note 2: As at 31 December 2021

Note 3: Subject to shareholder approval, Independent Experts Report and the absence of a higher bid



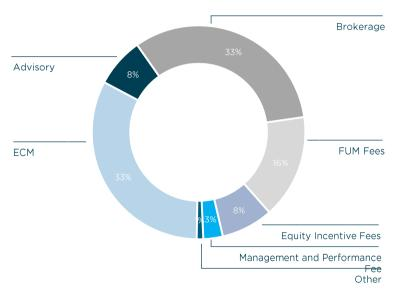
# **Growing and Diverse Revenue Streams**

## Increasing contribution of recurring revenue

- \$3.7B<sup>1,2</sup> in combined FUM in Funds and Wealth Management and growing
- Continued focus on growing FUM
- Increased scale provides material synergies and an enhanced platform for organic and acquisition growth opportunities
- Entrust now incorporated within Euroz Hartleys AFSL







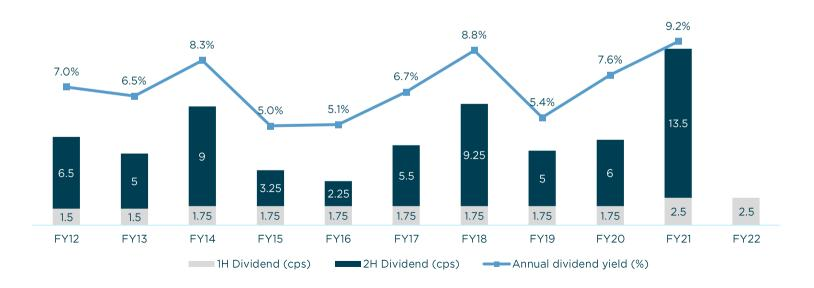
**HY22 Euroz Hartleys Income** 



## **Consistent Dividend History**

## Increasing dividends through growth in recurring revenue streams while maintaining traditional transaction strengths

- Paid \$271m dividends over 43 consecutive half year periods
- Average dividend of 8.3 cents / year over past decade
- Average dividend yield of 7.0% over past decade





## **Balance Sheet**

- Strong balance sheet with zero debt1
- Enterprise value currently \$125m

	Cost <sup>1</sup>	Carrying Value <sup>1</sup>
Westoz	\$39m	\$47m
Ozgrowth	\$28m	\$46m
Other investments	\$12m	\$26m
Cash	\$61m	\$61m
Total	\$140m	\$180m
Market Capitalisation <sup>2</sup> (A\$1.55/share)		\$305m
Enterprise Value (approx.)		\$125m




## **Euroz Hartleys Foundation**

- Established in 2006 to provide support to worthy charities within our broader community
- Donated over \$2.6m to over 100 individual charities in 14 years
- Staff encouraged to provide their time to support charities in and around their local community
- 2021 Commission for a Cause raised a record breaking \$450,000 for the Perth Children's Hospital Foundation, WA Cricket Foundation and Women & Infants Research Foundation









The Euroz Hartleys Foundation (formerly Euroz Charitable Foundation) has supported many organisations, including:





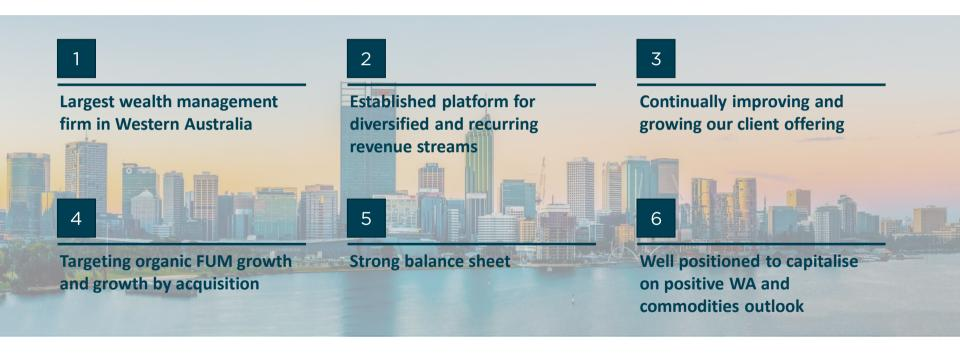






## **Investment Highlights**





# EURØZ HARTLEYS GROUP

# Thank You

**Euroz Hartleys Group Limited** 

Level 18 Alluvion

58 Mounts Bay Rd

Perth Western Australia