

Investor Update

March 2015

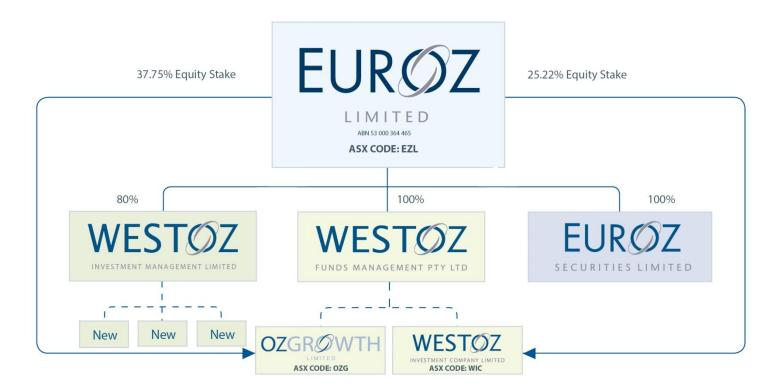




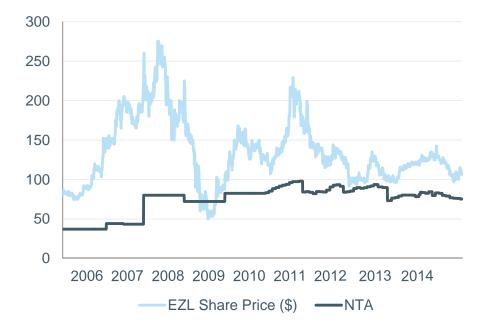
Group Overview



- The Euroz Group is a highly specialised funds management and securities business
- Western Australian focused
- Consistent track record of strong shareholder returns
- Euroz Limited has paid \$170.1 million in fully franked dividends to shareholders over 14 years







EZL historical share price/NTA performance

Euroz Limited

- \$163 million Market Capitalisation*
- \$112.2 million of cash and investments**
- Direct WA leverage through significant holdings in:
 - Westoz Investment Company (WIC.ASX) and
 - Ozgrowth Limited (OZG.ASX)
- Strong staff ownership aligns business operations with shareholders

Euroz Limited Subsidiaries

<u>Euroz Securities Limited</u> (100%) provides specialised stockbroking services

<u>Westoz Funds Management Pty Ltd</u> (100%) – funds under management (FUM) of \$200 million*

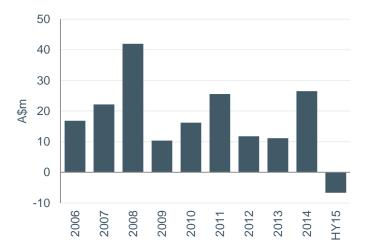
<u>Westoz Investment Management Limited</u> (80%) – a new growth initiative



2015 Half Year Result Summary

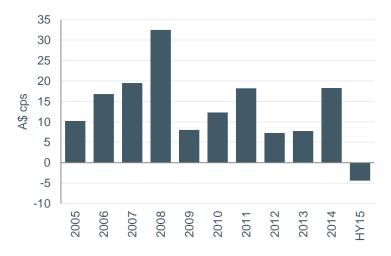
Euroz Limited - FY2015 Half Year Result





Net Profit After Tax





Euroz Limited First Half Commentary

- Net Loss of \$6.7 million
- Mark to market of WIC and OZG affect short term profitability
- Business continues to generate positive cashflow
- Cash EPS of 2.3¢
- DPS of 1.75¢

Euroz Securities

- Solid performance in difficult market
- Blackswan integration completed as planned
- Private Client revenue up 60% versus 2014 1H
- Subdued Equity Capital Market (ECM) activity

Westoz Funds Management

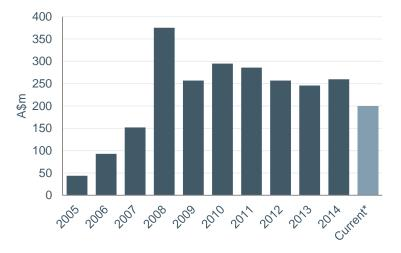
- Moderately profitable
- Poor WIC and OZG investment performance 1H





- 100% owned subsidiary, established in 2005.
- Manages the funds of two ASX Listed Investment Companies
- Investment focus is on small to mid cap ASX listed securities, generally with a connection to Western Australia
- Significant contributor to Euroz Limited
- FUM of \$200 million*

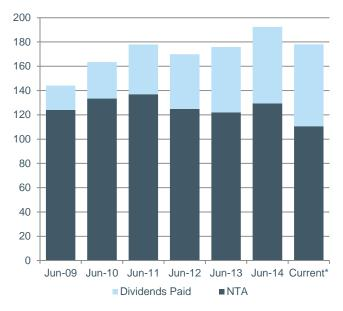
Funds Under Management



- Listed Investment Company with a portfolio focused on small to mid cap ASX listed securities, generally with a connection to Western Australia
- 25.22% owned by Euroz Limited
- Difficult market conditions over first half for portfolio as key commodity prices collapsed
- Reported a net loss after tax of \$21.8 million for the first half of the 2015 financial year
- Target total dividend for 2015 financial year remains at 9.0 cents, with 4.5 cents of this target paid as interim dividend
- Some recovery in portfolio since 31 December

WIC at a Glance*	
Net Assets	\$142.7m
Market Capitalisation (at \$1.00 per share)	\$129.2m
Shares on issue	129.2m
Net Assets after Tax per share	\$1.106
Target 2015 Dividend	9.0 cents
Yield on Target Dividend	9.0%

Net Assets and Cumulative Dividends Paid Per Share



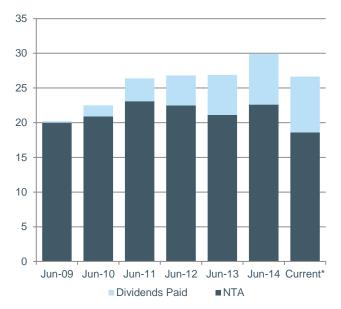
* Based on latest estimated NTA as at 27 February 2015 March 2015 INVESTOR UPDATE IIMI



- Established in December 2007 with an investment focus on small to mid cap securities, generally with a connection to Western Australia. Can also invest in smaller situations and can consider unlisted opportunities.
- 37.75% owned by Euroz Limited
- Exposure to resource related securities adversely impacted first half profitability as key commodity prices collapsed
- Reported a net loss after tax of \$13.3 million for the first half of the 2015 financial year
- Target total dividend for 2015 financial year remains at 1.5 cents, with 0.75 cents of this target paid as interim dividend
- Some recovery in portfolio since 31 December

OZG at a Glance*	
Net Assets	\$67.2m
Market Capitalisation (at 16.0 cents share)	\$57.8m
Shares on issue	361.0m
Net Assets after Tax per share	18.6 cents
Target 2015 Dividend	1.5 cents
Yield on Target Dividend	9.4%

Net Assets and Cumulative Dividends Paid Per Share



* Based on latest estimated NTA as at 27 February 2015 March 2015 INVESTOR UPDATE



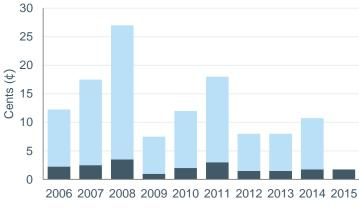
- A new funds management initiative
- 80% owned by Euroz Limited
- 20% owned by former MLC CEO Steve Tucker
- Established East Coast presence
- New products launch in 2015



- Cash and investments of \$112.2 million (ex \$2.7 million dividend paid in January 2015)
- Investments in WIC and OZG now valued at market
- NTA of 76¢ per share
- Nil debt
- Paid \$170.1 million in fully franked dividends over 14 years

\$m	Dec 2014	June 2014	June 2013	June 2012	June 2011	June 2010
Cash (ex div)	48.3	46.7	48.3	49.4	52.2	54.2
Investments*	63.9	76.2	69.5	68.9	66.7	42.1
Cash & Investments	112.2	122.9	117.8	118.3	118.9	96.3
NTA / share	76¢	80¢	82¢	84¢	84¢	75¢





■1H ■ 2H

EU

LIMITED

* Investments in WIC and OZG now valued at market value



- Euroz are proudly West Australian focused and we believe we have an obligation to give back to Western Australian charities in need
- In 2007, the Euroz Charitable Foundation was formed in a Private Ancillary Fund (PAF) structure through which Euroz could make donations, invest these funds and make distributions to worthy charities and contribute to the broader community
- All businesses within the Euroz Group and many of our staff members have made consistent donations to the Foundation the funds of the Foundation continue to contribute and make a difference to Western Australian charities
- During the past 7 years the Euroz Charitable Foundation has donated in excess of \$730,000 to a broad range of charities in Western Australia in addition to financial support, employees of the Euroz Group are encouraged to volunteer their time to charities in and around their communities
- The Euroz Charitable Foundation has been delighted to support the following charities and organisations, amongst others, during the past financial year:



Investment Summary





- WA focused specialised financial services provider
- First Half loss due to mark to market of WIC and OZG investment
- Generating cash despite non cash fluctuations in investments
- Smooth Blackswan integration
- Strong improvement in Private Client revenues
- Westoz Investment Management growth initiative progressing
- Motivated and committed staff
- Strong leverage to improving resource/commodity markets



Disclaimer & Disclosure

Euroz Limited (EZL) and its related entities and each of their respective directors, officers and agents (together the Disclosers) have prepared the information contained in these materials in good faith. However, no warranty (express or implied) is made as to the accuracy, completeness or reliability of any statements, estimates or opinions or other information contained in these materials (any of which may change without notice) and to the maximum extent permitted by law, the Disclosers disclaim all liability and responsibility (including, without limitation, any liability arising from fault or negligence on the part of any or all of the Disclosers) for any direct or indirect loss or damage which may be suffered by any recipient through relying on anything contained in or omitted from these materials. This information has been prepared and provided by Euroz Limited. To the extent that it includes any financial product advice, the advice is of a general nature only and does not take into account any individual's objectives, financial situation or particular needs. Before making an investment decision an individual should assess whether it meets their own needs and consult a financial advisor. Past performance is not an indication of future performance.



EUROZ LIMITED

Level 18 Alluvion 58 Mounts Bay Road Perth Western Australia 6000 www.euroz.com.au

